

Credit Card Transaction Report

Q4

Q3

Q2

Q1

Week_Start_Date

All

Low

Med

High

Gold

Silver

Blue

Platinum

F

M

Count

656K

Revenue

57M

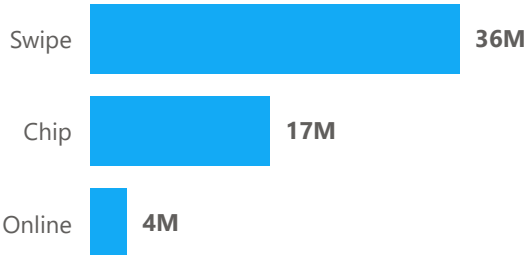
Total Interest

8M

Amount

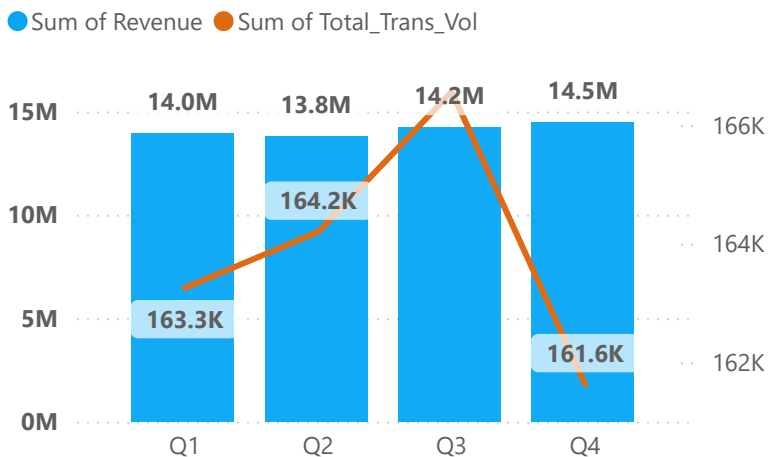
46M

Revenue by Chips Category

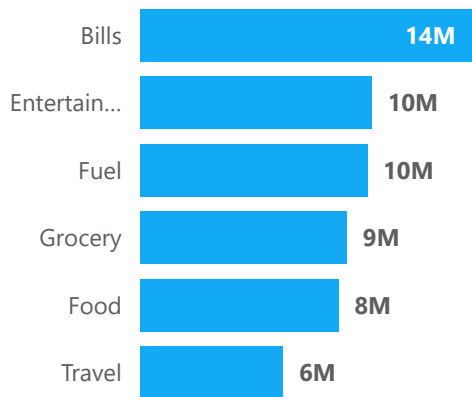


Card_Category	Sum of Interest_Earned	Sum of Revenue	Sum of Total_Trans_Amt
Blue	6614173	47188733	37840749
Gold	384755	2533683	2091362
Platinum	161629	1135608	953314
Silver	821923	5659121	4647596
Total	7982480	56517145	45533021

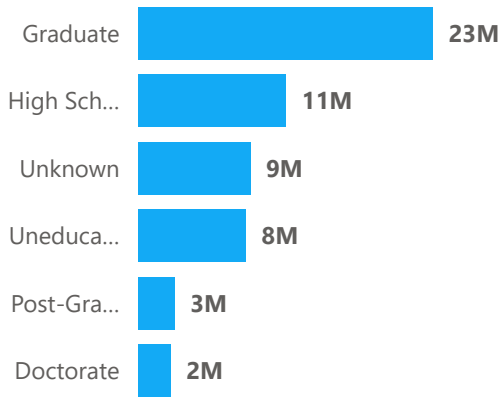
Qtr Revenue and Total trans vol



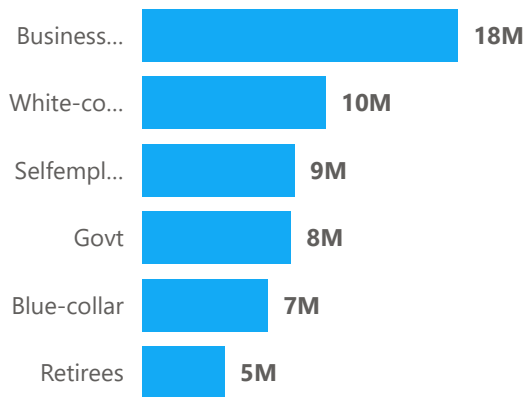
Revenue by Expenditure Type



Revenue by Education Type



Revenue by Education Type



Revenue by Card Category

