



PhonePe



Insurance



Loans



Money Tran.



Rech & Bills

Date Range

01-01-2024

30-12-2024



3,333M

Total Amount

288K

Succ. Transactions

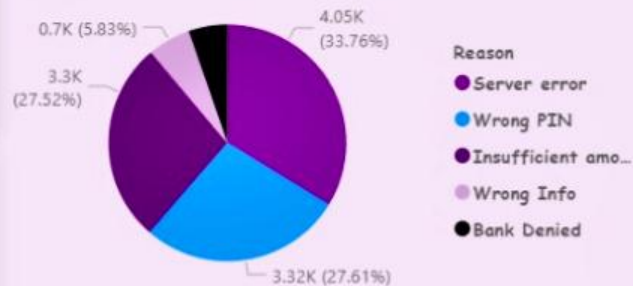
300K

Total Transactions

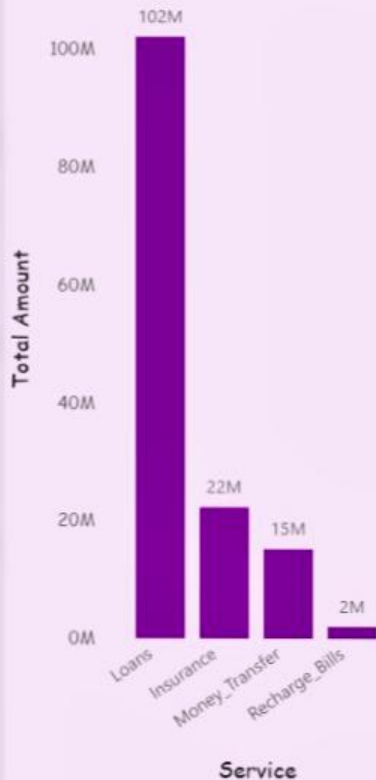
12K

Failed Transactions

Failed Payment Reason



Failed Payment Reason



Failed Payment Reason





PhonePe



Insurance



Loans



Money Tran.



Rech & Bills

Date Range

01-01-2024 30-12-2024

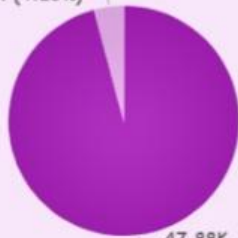


512.92M

Total Amount

Payment Status

2.12K (4.25%)



Payment\_Status

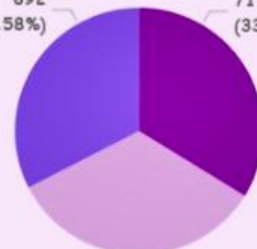
Successful

Failed

47.88K (95.75%)

Failed Payment Reason

692 (32.58%) 717 (33.76%)



Reason

Wrong PIN

Server error

Insufficient amo...

715 (33.66%)

Total Transactions

128.10M



Bike

Amount



5.9M

129.35M



Car



5.7M

128.86M



Term Life



5.5M

126.61M



Health



5.1M

Date vs Amount





PhonePe



Insurance



Loans



Money Tran.



Rech & Bills

Date Range

01-01-2024

30-12-2024



2,532.51M

Total Amount

Payment Status

2.03K (4.05%)



Payment\_Status

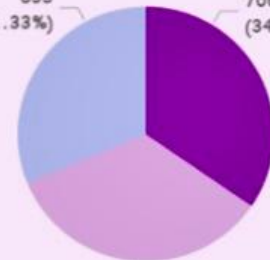
Successful

Failed

47.97K (95.95%)

Failed Payment Reason

635 (31.33%)



700 (34.53%)

692 (34.14%)

Reason

Wrong Info

Server error

Bank Denied

Total Transactions

632M



Gold Loan

644M



Auto Loan

634M



Mutual Funds

622M



Credit Score

Amount

27M

26M

26M

23M

Date vs Amount









PhonePe



Insurance



Loans



Money Tran.



Rech & Bills

Date Range

01-01-2024 30-12-2024

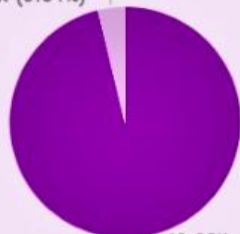


50.69M

Sum of Amount

Payment Status

1.92K (3.84%)



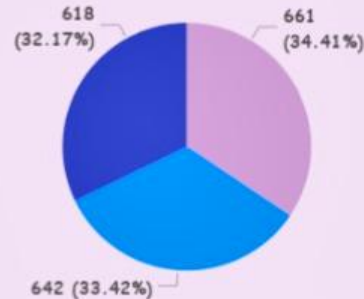
48.08K  
(96.16%)

Payment\_Status

Successful

Failed

Failed Payment Reason



Reason

Server error

Wrong PIN

Insufficient amo...

Total Transactions

12,815K

12,613K

12,636K

12,631K

Amount



Electricity



12.6K



Cable TV



12.52K



DTH



12.47K



Recharge



12.42K

Date vs Amount

