

Main Report

HR ATTRITION ANALYSIS REPORT

Department

Human Resources

Research & Development

Sales

Employee No

1470

Attrition

237

Attrition Rate

16%

Average Age

37

Average Salary

6.5K

Average Years

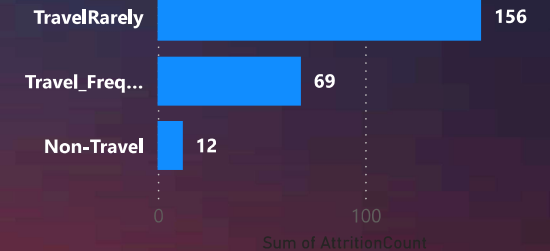
7.0

JobRole	1	2	3	4	Total
Sales Representative	7	10	9	7	33
Sales Executive	16	9	18	14	57
Research Scientist	13	10	15	9	47
Research Director	0	1	1	0	2
Manufacturing Director	2	2	4	2	10
Manager	1	2	1	1	5
Laboratory Technician	20	8	21	13	62
Human Resources	5	2	3	2	12
Healthcare Representative	2	2	1	4	9
Total	66	46	73	52	237

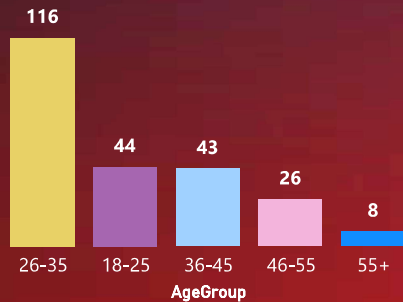
Attrition By Salary



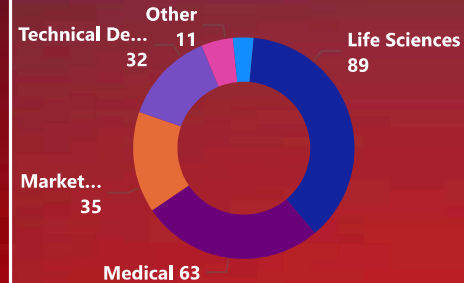
Attrition By Travel



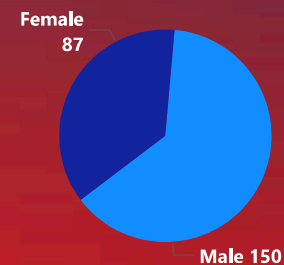
Attrition By Age



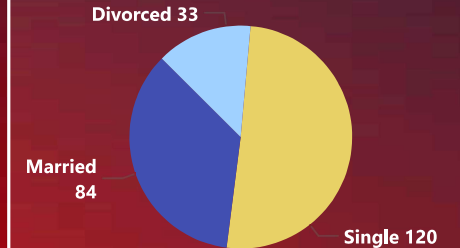
Attrition By Education



Attrition By Gender



Attrition By Marital Status



Human Resource Filtered

HR ATTRITION ANALYSIS REPORT

Department

Human Resources

Research & Development

Sales

Employee No

63

Attrition

12

Attrition Rate

19%

Average Age

38

Average Salary

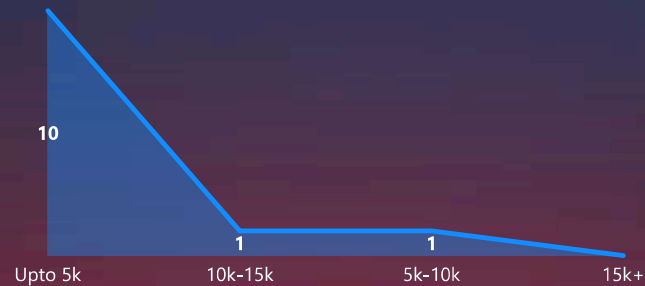
6.7K

Average Years

7.2

JobRole	1	2	3	4	Total
Manager	0	0	0	0	0
Human Resources	5	2	3	2	12
Total	5	2	3	2	12

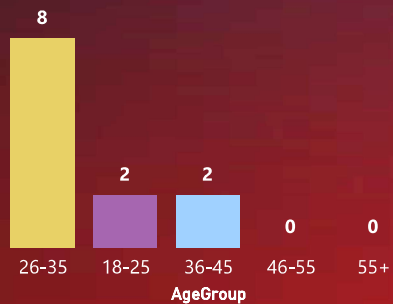
Attrition By Salary



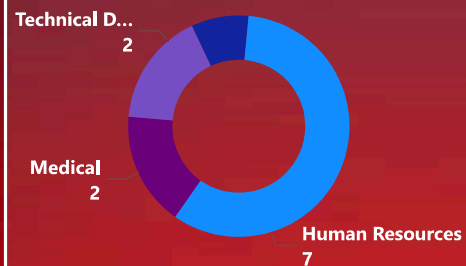
Attrition By Travel



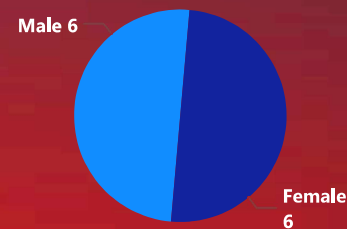
Attrition By Age



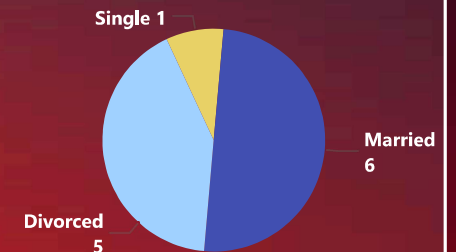
Attrition By Education



Attrition By Gender



Attrition By Marital Status



R & D Filtered

HR ATTRITION ANALYSIS REPORT

Department

Human Resources

Research & Development

Sales

Employee No

961

Attrition

133

Attrition Rate

14%

Average Age

37

Average Salary

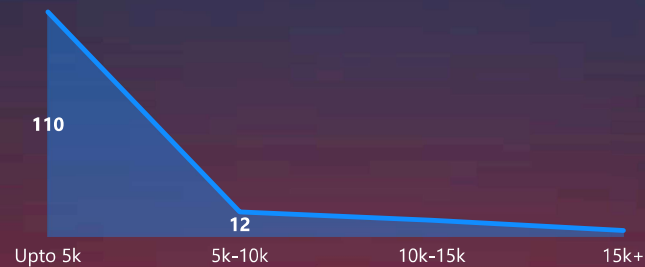
6.3K

Average Years

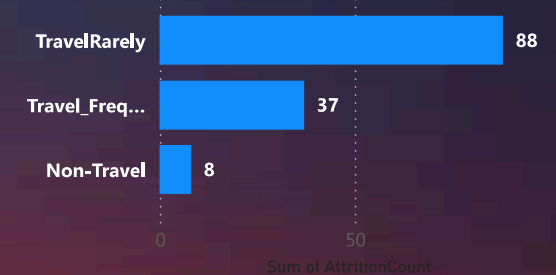
6.9

JobRole	1	2	3	4	Total
Research Scientist	13	10	15	9	47
Research Director	0	1	1	0	2
Manufacturing Director	2	2	4	2	10
Manager	1	1	1	0	3
Laboratory Technician	20	8	21	13	62
Healthcare Representative	2	2	1	4	9
Total	38	24	43	28	133

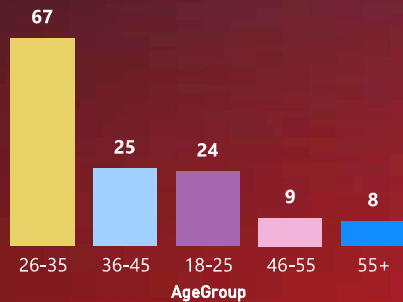
Attrition By Salary



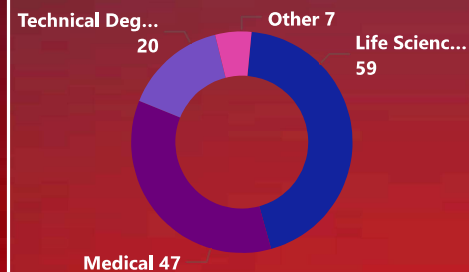
Attrition By Travel



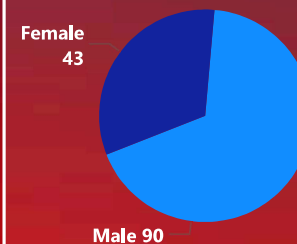
Attrition By Age



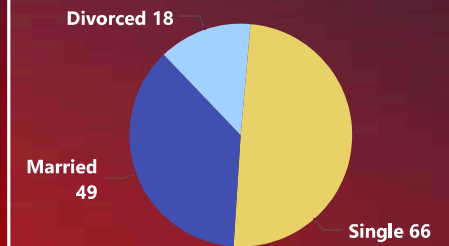
Attrition By Education



Attrition By Gender



Attrition By Marital Status



Sales Filtered

HR ATTRITION ANALYSIS REPORT

Department

Human Resources

Research & Development

Sales

Employee No

446

Attrition

92

Attrition Rate

21%

Average Age

37

Average Salary

7.0K

Average Years

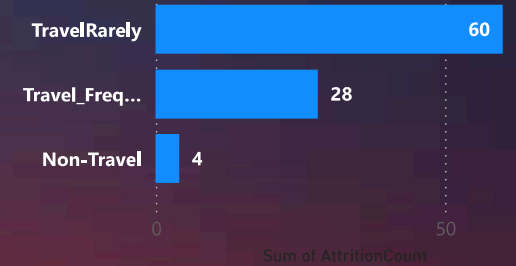
7.3

JobRole	1	2	3	4	Total
Sales Representative	7	10	9	7	33
Sales Executive	16	9	18	14	57
Manager	0	1	0	1	2
Total	23	20	27	22	92

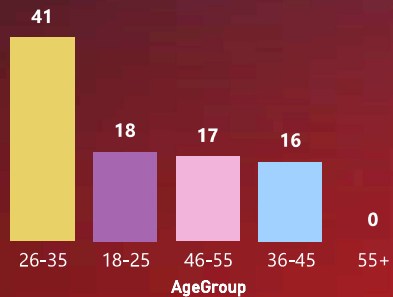
Attrition By Salary



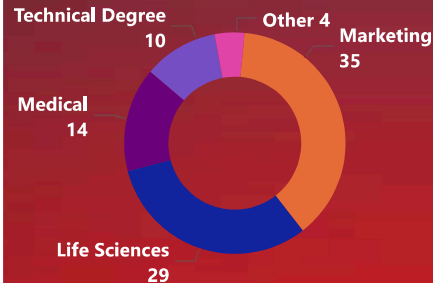
Attrition By Travel



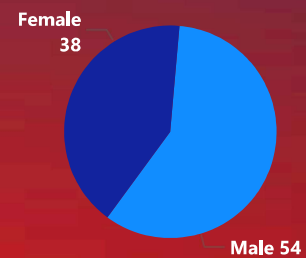
Attrition By Age



Attrition By Education



Attrition By Gender



Attrition By Marital Status

