

Credit Card Transaction Report

Revenue

55M

Total Interest

8M

Transaction
Amount

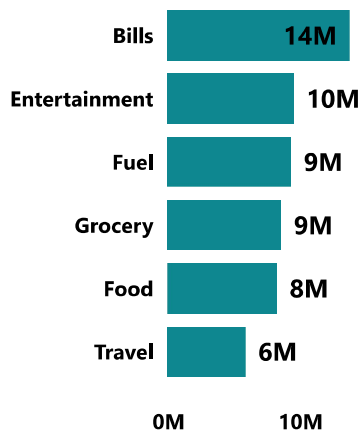
45M

Transaction
Count

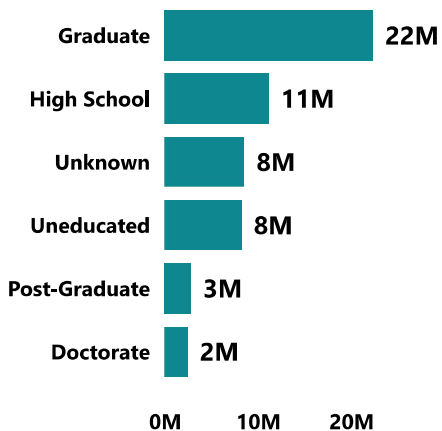
656K

Card_Category	Sum of Revenue	Sum of Interest_Earned	Sum of Annual_Fees
Blue	46,139,398	6,495,888	2,685,635
Gold	2,454,072	373,784	56,210
Platinum	1,135,608	161,629	20,665
Silver	5,586,332	812,081	187,505
Total	55,315,410	7,843,382	2,950,015

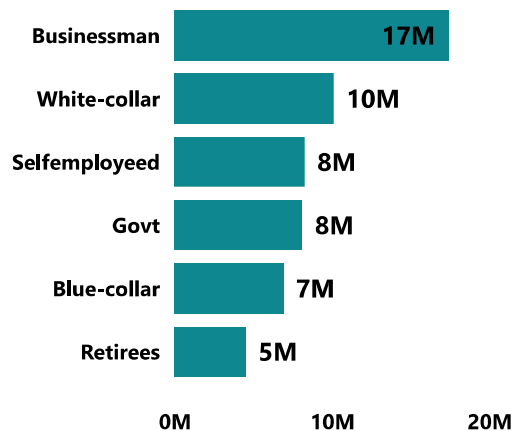
Revenue by Expenditure Type



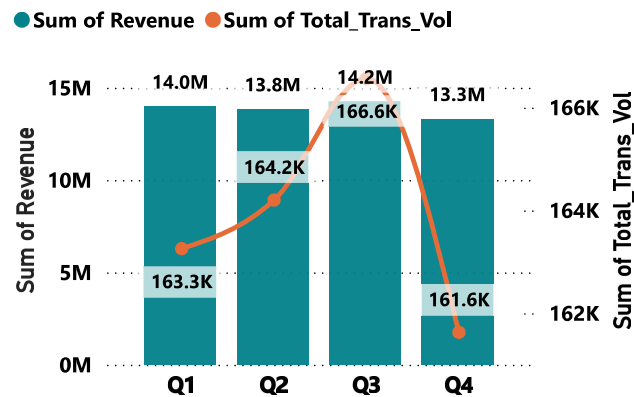
Revenue by Education Level



Revenue by Job Type



QTR Revenue and Total Trans Count



Week_Start_Date

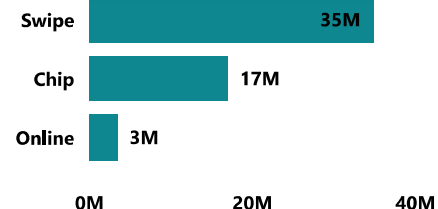
All

F M

Silver Blue Gold Platinum

Med low High

Revenue by Usage Type



Revenue by Card Type

