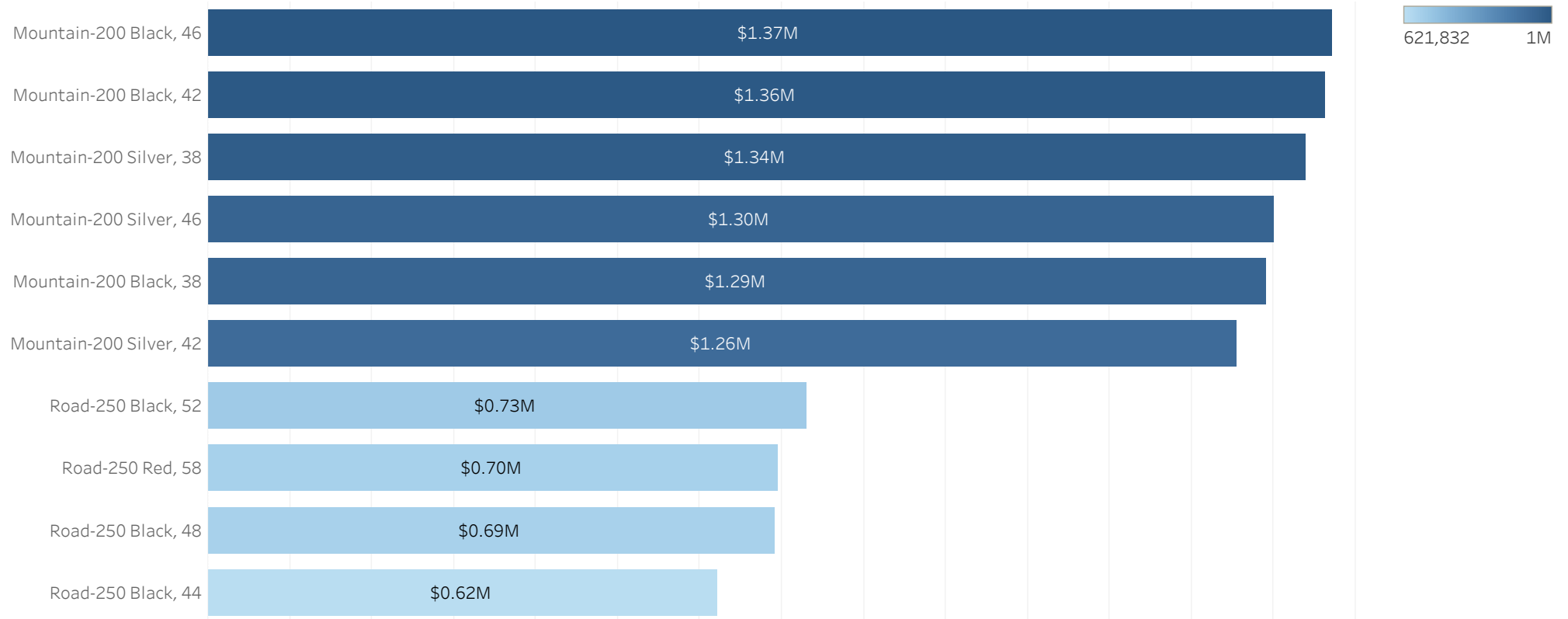
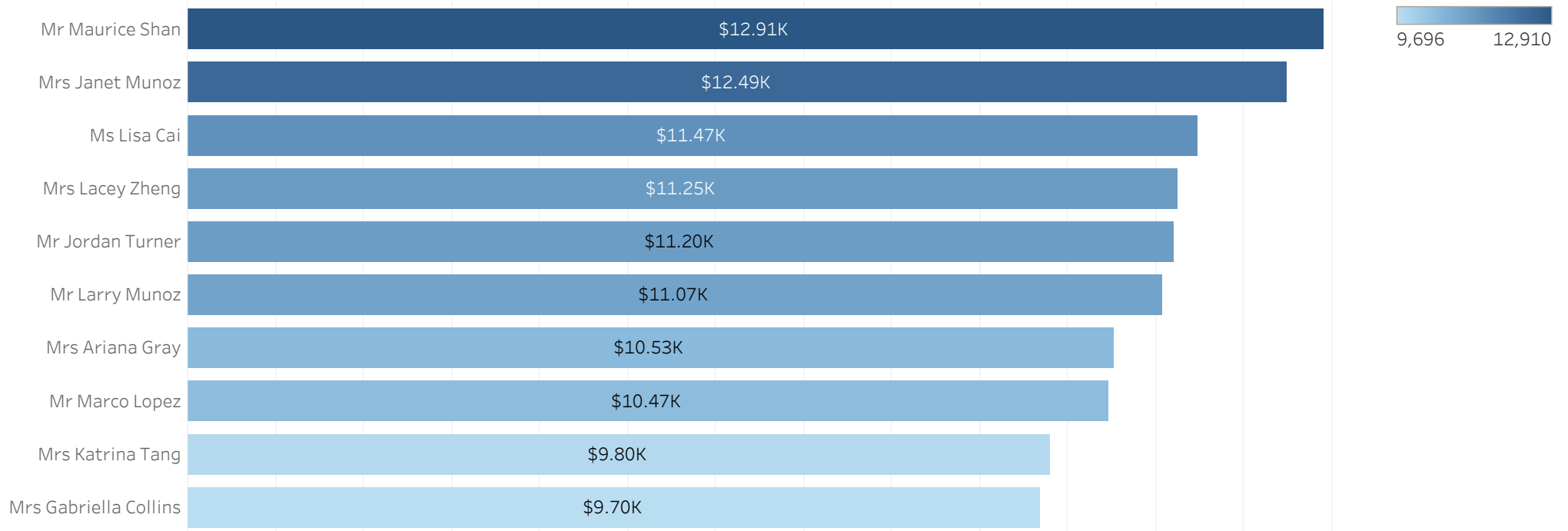


Top 10 Products



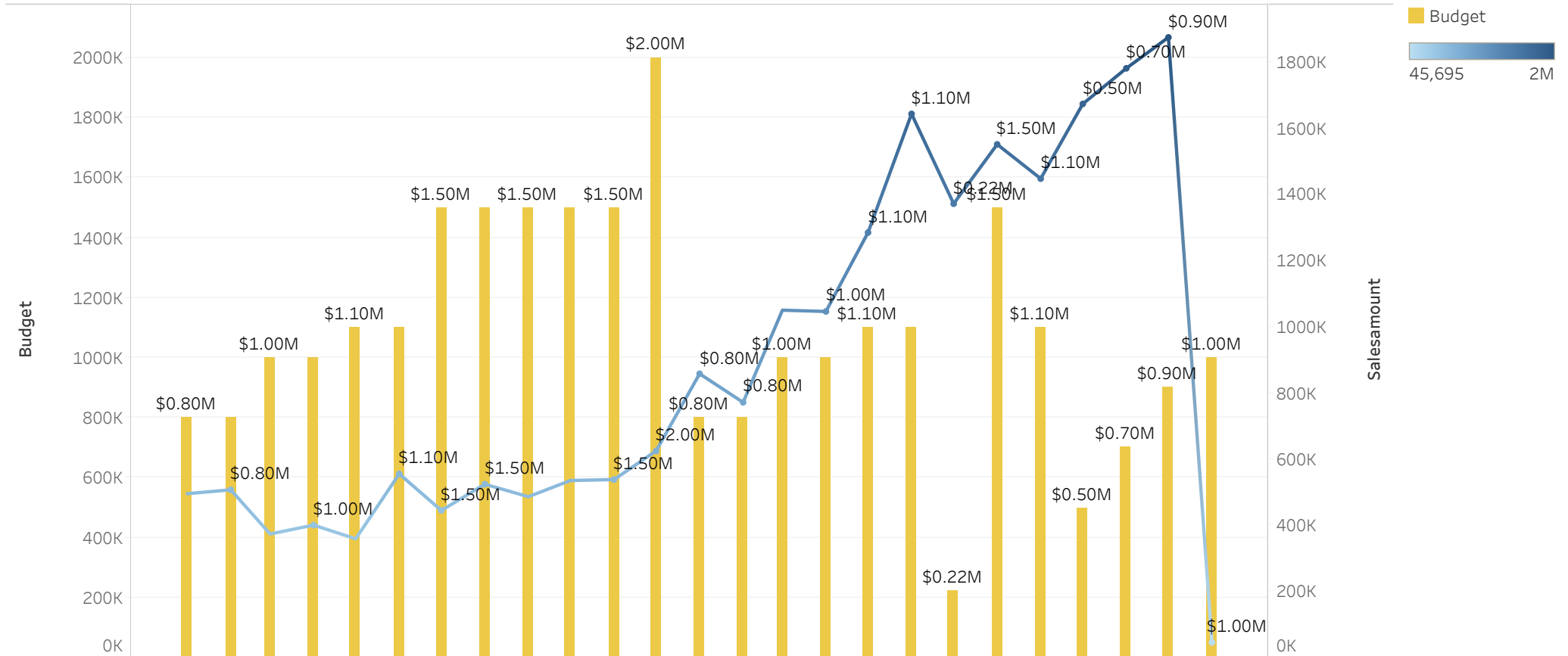
Sum of Salesamount for each Productname. Color shows sum of Salesamount. The marks are labeled by sum of Salesamount. The data is filtered on Orderdate Year, Action (City), Action (Country), Action (MONTH(Orderdate)) and Action (Fullname). The Orderdate Year filter keeps 2021, 2022 and 2023. The Action (City) filter keeps 559 members. The Action (Country) filter keeps 7 members. The Action (MONTH(Orderdate)) filter keeps 25 members. The Action (Fullname) filter keeps 16,227 members. The view is filtered on Productname, which keeps 10 of 504 members.

Top 10 Customers



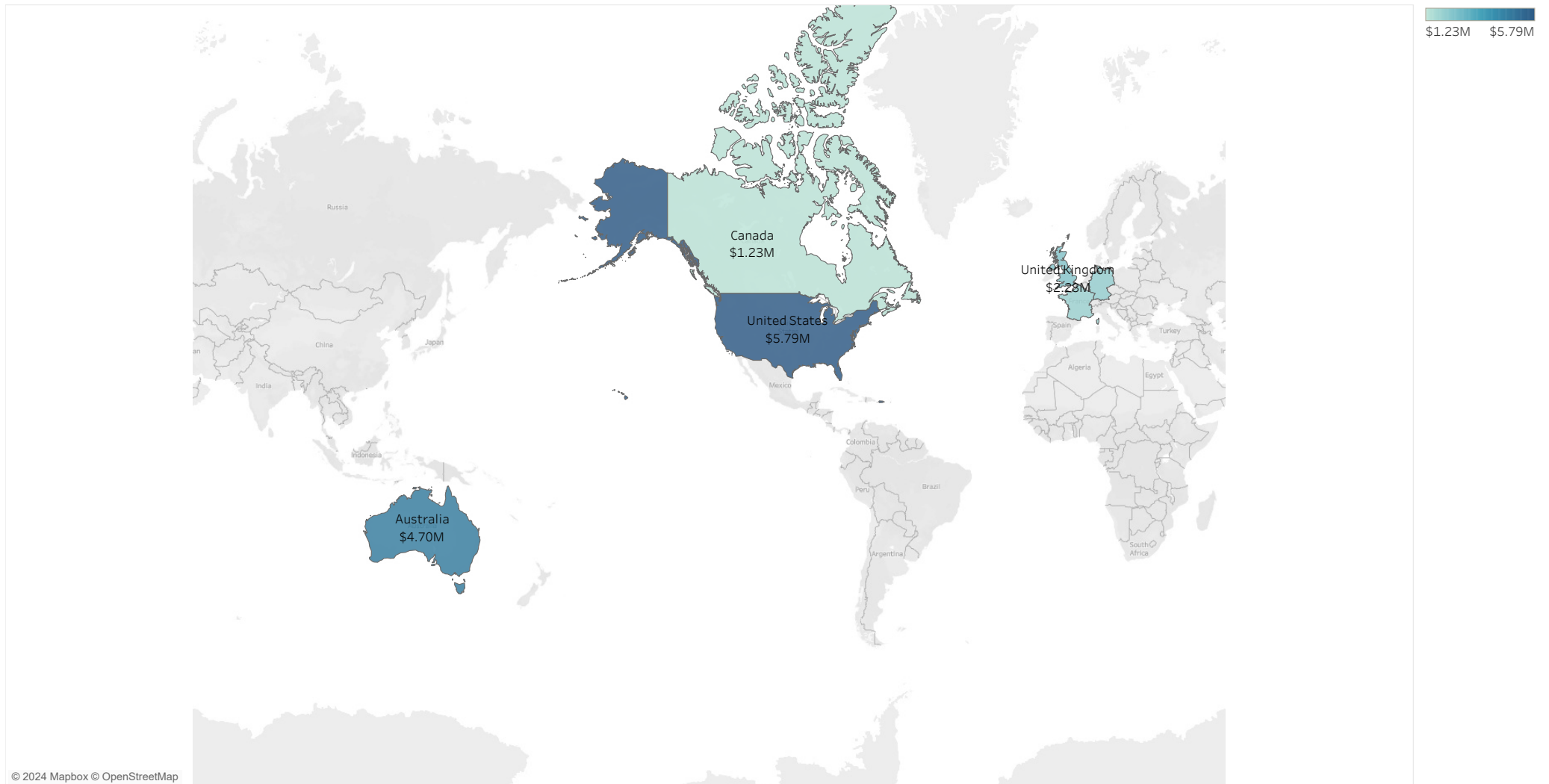
Sum of Salesamount for each Fullname. Color shows sum of Salesamount. The marks are labeled by sum of Salesamount. The data is filtered on Orderdate Year, Action (City), Action (Country), Action (Productname), Action (MONTH(Orderdate)) and Action (YEAR(Orderdate)). The Orderdate Year filter keeps 2021, 2022 and 2023. The Action (City) filter keeps 559 members. The Action (Country) filter keeps 7 members. The Action (Productname) filter keeps 504 members. The Action (MONTH(Orderdate)) filter keeps 25 members. The Action (YEAR(Orderdate)) filter keeps 3 members. The view is filtered on Fullname, which keeps 10 of 16,227 members.

Sales Figures vs Budget



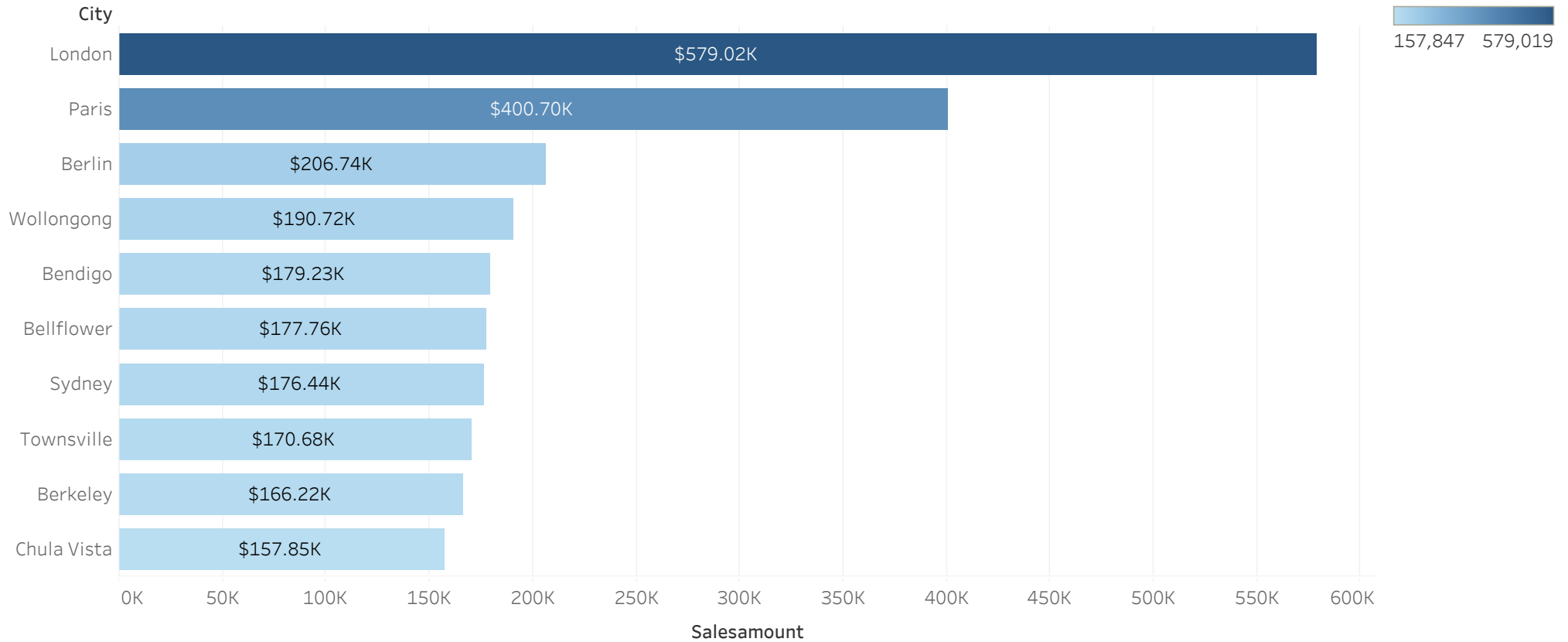
The trends of Budget and sum of Salesamount for Orderdate Month. For pane Sum of Budget: Color shows details about Budget. For pane Sum of Salesamount: Color shows sum of Salesamount. The data is filtered on Orderdate Year, Action (City), Action (Country), Action (Productname), Action (Fullname) and Action (YEAR(Orderdate)). The Orderdate Year filter keeps Null, 2021, 2022 and 2023. The Action (City) filter keeps 559 members. The Action (Country) filter keeps 7 members. The Action (Productname) filter keeps 505 members. The Action (Fullname) filter keeps 16,227 members. The Action (YEAR(Orderdate)) filter keeps 4 members. The view is filtered on Orderdate Month, sum of Budget and sum of Salesamount. The Orderdate Month filter ranges from January 2021 to January 2023 and keeps Null values. The sum of Budget filter ranges from 220,000 to 6,700,000. The sum of Salesamount filter ranges from 45,695 to 1,874,360.

Sales vs Country



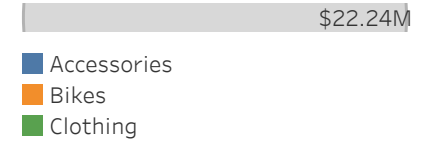
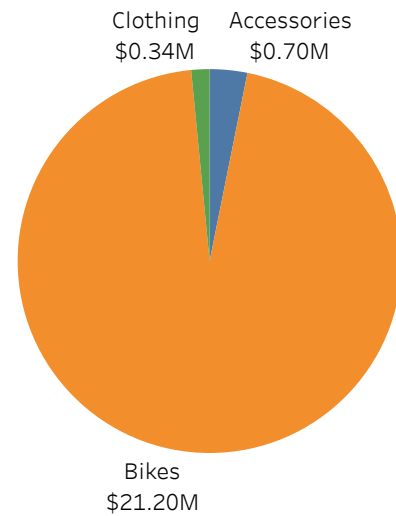
Map based on Longitude (generated) and Latitude (generated). Color shows sum of Salesamount. The marks are labeled by Country and sum of Salesamount. Details are shown for Country. The data is filtered on Orderdate Year, Action (City), Action (Productname), Action (MONTH(Orderdate)) and Action (Fullname). The Orderdate Year filter keeps 2021, 2022 and 2023. The Action (City) filter keeps 559 members. The Action (Productname) filter keeps 504 members. The Action (MONTH(Orderdate)) filter keeps 25 members. The Action (Fullname) filter keeps 16,227 members. The view is filtered on Latitude (generated), Longitude (generated) and Country. The Latitude (generated) filter keeps non-Null values only. The Longitude (generated) filter keeps non-Null values only. The Country filter keeps 7 of 7 members.

Top 10 Cities



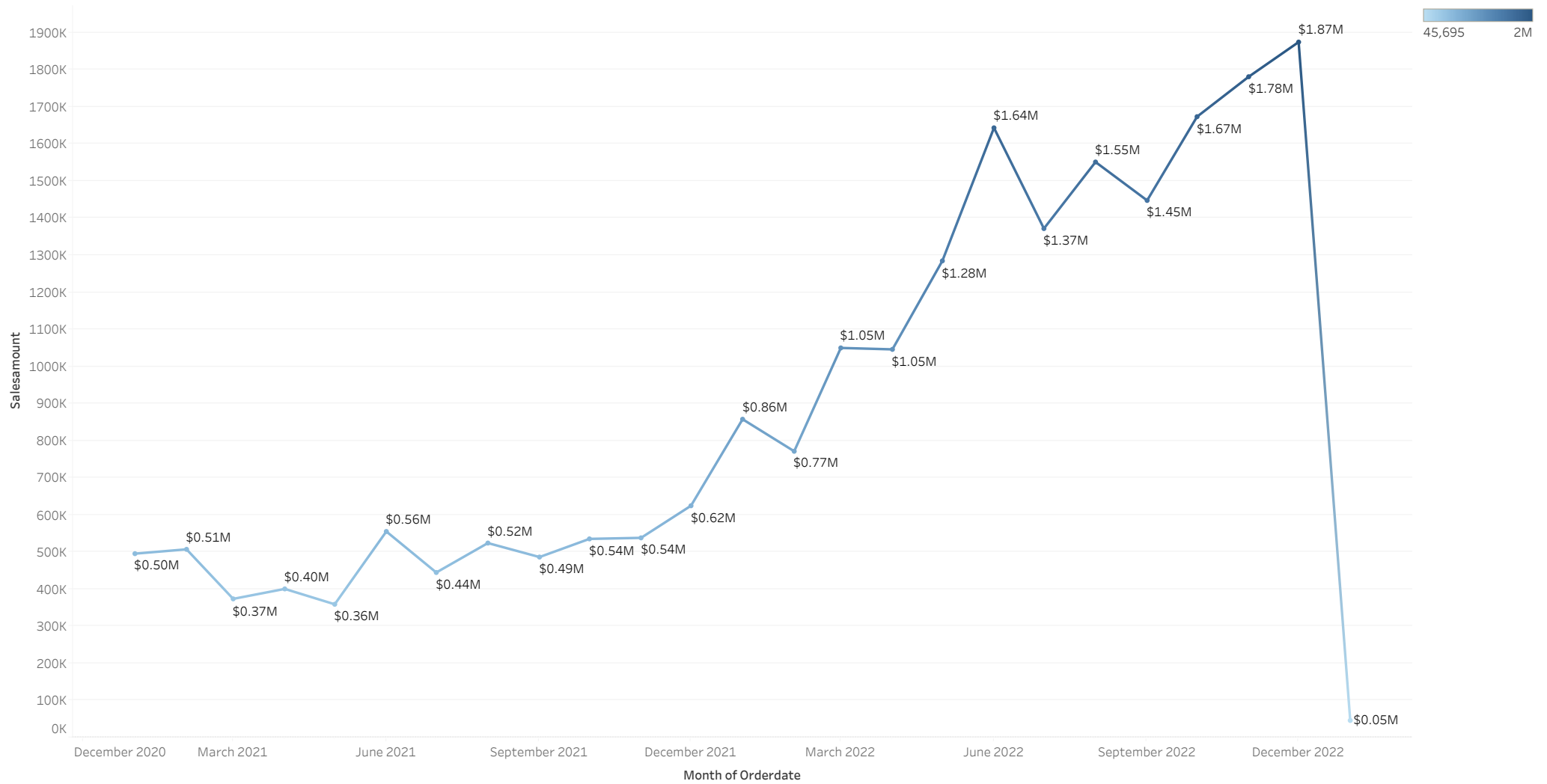
Sum of Salesamount for each City. Color shows sum of Salesamount. The marks are labeled by sum of Salesamount. The data is filtered on Orderdate Year, Action (Country), Action (Productname), Action (MONTH(Orderdate)) and Action (Fullname). The Orderdate Year filter keeps 2021, 2022 and 2023. The Action (Country) filter keeps 7 members. The Action (Productname) filter keeps 504 members. The Action (MONTH(Orderdate)) filter keeps 25 members. The Action (Fullname) filter keeps 16,227 members. The view is filtered on City and sum of Salesamount. The City filter keeps 10 of 559 members. The sum of Salesamount filter ranges from 5 to 4,422,837.

Product Categories vs Sales Amount



Category and sum of Salesamount. Color shows details about Category. Size shows sum of Salesamount. The marks are labeled by Category and sum of Salesamount. The data is filtered on Orderdate Year, Action (City), Action (Country), Action (Productname), Action (MONTH(Orderdate)), Action (Fullname) and Action (YEAR(Orderdate)). The Orderdate Year filter keeps 2021, 2022 and 2023. The Action (City) filter keeps 559 members. The Action (Country) filter keeps 7 members. The Action (Productname) filter keeps 504 members. The Action (MONTH(Orderdate)) filter keeps 25 members. The Action (Fullname) filter keeps 16,227 members. The Action (YEAR(Orderdate)) filter keeps 3 members. The view is filtered on sum of Salesamount, which keeps non-Null values only.

Sales Amount vs Year



The trend of sum of Salesamount for Orderdate Month. Color shows sum of Salesamount. The marks are labeled by sum of Salesamount. The data is filtered on Orderdate Year, Action (City), Action (Country), Action (Productname), Action (MONTH(Orderdate)), Action (Fullname) and Action (YEAR(Orderdate)). The Orderdate Year filter keeps 2021, 2022 and 2023. The Action (City) filter keeps 559 members. The Action (Country) filter keeps 7 members. The Action (Productname) filter keeps 504 members. The Action (MONTH(Orderdate)) filter keeps 25 members. The Action (Fullname) filter keeps 16,227 members. The Action (YEAR(Orderdate)) filter keeps 3 members. The view is filtered on sum of Salesamount, which ranges from 45,695 to 1,874,360.

Total
Count
of Customer
s

16,254

Count of Gender.
The data is filtered on Gender, Orderdate
Year,
Action (City),
Action (Country),
Action (Product-name),
Action (MONTH(Order-date)),
Action (Full-name)
and
Action (YEAR(Order-date)).
The Gender filter keeps Null, F and M.
The Orderdate Year filter keeps Null, 2021, 2022 and 2023.
The Action (City) filter keeps 558 members.
The Action (Country) filter keeps 6 members.
The Action (Product-name) filter keeps 505 members.
The Action (MONTH(Order-date)) filter keeps 26 members.
The Action (Full-name) filter keeps 16,227 members.
The Action (YEAR(Order-date)) filter keeps 4 members.

Males
Custome
mers

8,237

Count of Gender.
The data is filtered on Gender, Order-date Year, Action (City), Action (Country), Action (Product-name), Action (MONTH(Order-date)), Action (Full-name) and Action (YEAR(Order-date)).
The Gender filter keeps M. The Order-date Year filter keeps Null, 2021, 2022 and 2023.
The Action (City) filter keeps 558 members.
The Action (Country) filter keeps 6 members.
The Action (Product-name) filter keeps 505 members.
The Action (MONTH(Order-date)) filter keeps 26 members.
The Action (Full-name) filter keeps 16,227 members.
The Action (YEAR(Order-date)) filter keeps 4 members.

Females
8,017
Count of Gender.
The data is filtered on Gender, Orderdate
Year, Action (City),
Action (Country),
Action (Product-name),
Action (MONTH(Order-date)),
Action (Full-name)
and
Action (YEAR(Order-date)).
The Gender filter keeps F.
The Orderdate Year filter keeps Null, 2021, 2022 and 2023.
The Action (City) filter keeps 558 members.
The Action (Country) filter keeps 6 members.
The Action (Product-name) filter keeps 505 members.
The Action (MONTH(Order-date)) filter keeps 26 members.
The Action (Full-name) filter keeps 16,227 members.
The Action (YEAR(Order-date)) filter keeps 4 members.
The view is filtered on count of Gender, which includes everything.

Total
Sales
Amount

22,239,730

Sum of Sale-
samount. The
data is
filtered on
Orderdate
Year, Action
(City), Action
(Country),
Action (Pro-
ductname),
Action
(MONTH(Or-
derdate)) and
Action
(YEAR(Or-
derdate)). The
Orderdate
Year filter
keeps 2021,
2022 and
2023. The
Action (City)
filter keeps
559 members.
The Action
(Country)
filter keeps 7
members. The
Action (Pro-
ductname)
filter keeps
504 members.
The Action
(MONTH(Or-
derdate))
filter keeps
25 members.
The Action
(YEAR(Or-
derdate)) filter
keeps 3
members.

Sales Amount By
Female Customers

F	\$8.97M
---	---------

Sum of Salesamount broken down by Gender. The data is filtered on Orderdate Year, Action (City), Action (Country), Action (Productname), Action (MONTH(Orderdate)), Action (Fullname) and Action (YEAR(Orderdate)). The Orderdate Year filter keeps 2021, 2022 and 2023. The Action (City) filter keeps 559 members. The Action (Country) filter keeps 7 members. The Action (Productname) filter keeps 504 members. The Action (MONTH(Orderdate)) filter keeps 25 members. The Action (Fullname) filter keeps 16,227 members. The Action (YEAR(Orderdate)) filter keeps 3 members. The view is filtered on Gender, which keeps F.

Sales Amount By
Male Customers

M	\$8.85M
---	---------

Sum of Salesamount broken down by Gender. The data is filtered on Orderdate Year, Action (City), Action (Country), Action (Productname), Action (MONTH(Orderdate)), Action (Fullname) and Action (YEAR(Orderdate)). The Orderdate Year filter keeps 2021, 2022 and 2023. The Action (City) filter keeps 559 members. The Action (Country) filter keeps 7 members. The Action (Productname) filter keeps 504 members. The Action (MONTH(Orderdate)) filter keeps 25 members. The Action (Fullname) filter keeps 16,227 members. The Action (YEAR(Orderdate)) filter keeps 3 members. The view is filtered on Gender, which keeps M.

Total Sales Amount

22,239,730

Total Count of Customers

16,254

Males Customers

8,237



THE BIKE HAVEN

8,017

Female Cutomers

8,017

Sales Amount By Female Customers

F\$8.97M

Sales Amount By Male Customers

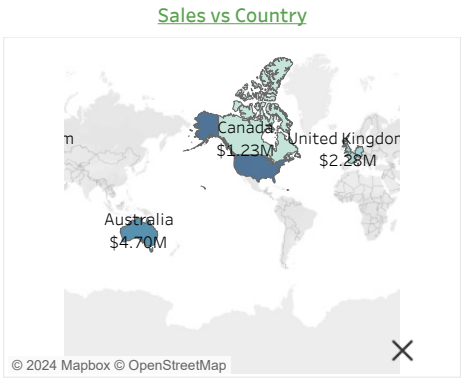

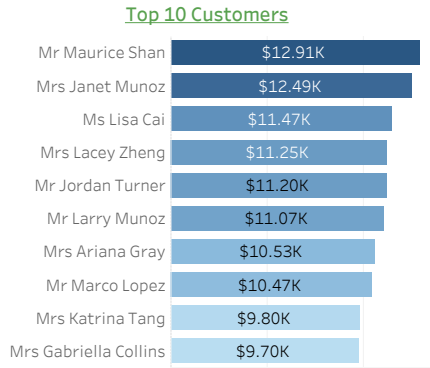
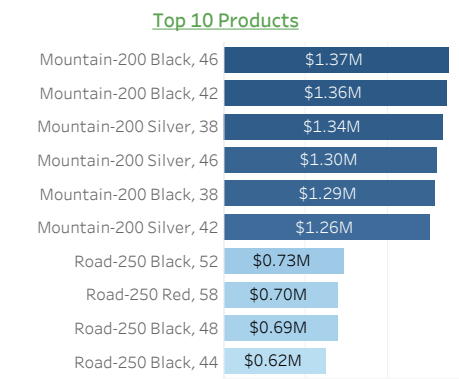
M\$8.85M

YEAR

☒ 2021

☒ 2022

☒ 2023



DOWNLOAD REPORT P..

