

37M

Sum of Total Footfall

89

Average of Accommodatio...

14M

Sum of Meals Served

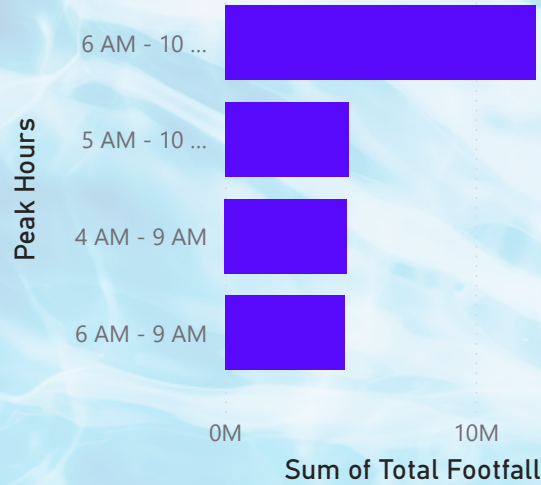
6.35

Average of Foreign Tourists...

2M

Sum of Social Mentions

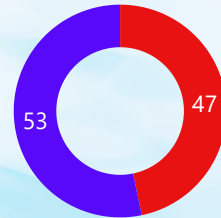
Sum of Total Footfall by Peak Hours



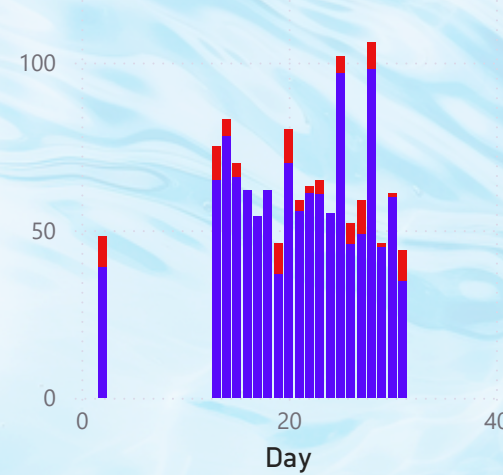
779

Sum of Waste (Tons)

Average of Female (%) and Average of Male (%)



Sum of Medical Emergencies and Sum of Security Incidents by Day



Weather's

- ☐ Cloudy
- ☐ Foggy
- ☐ Rainy
- ☐ Sunny


Month

January

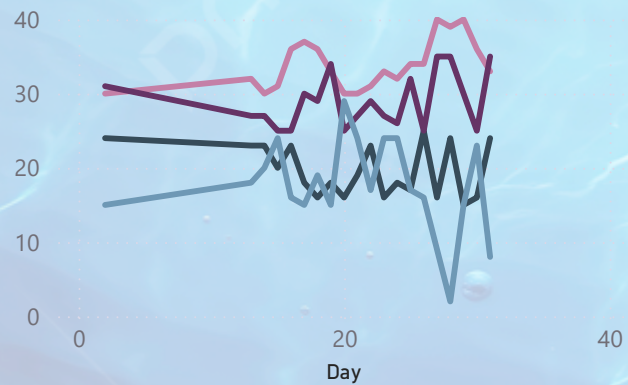
1

31

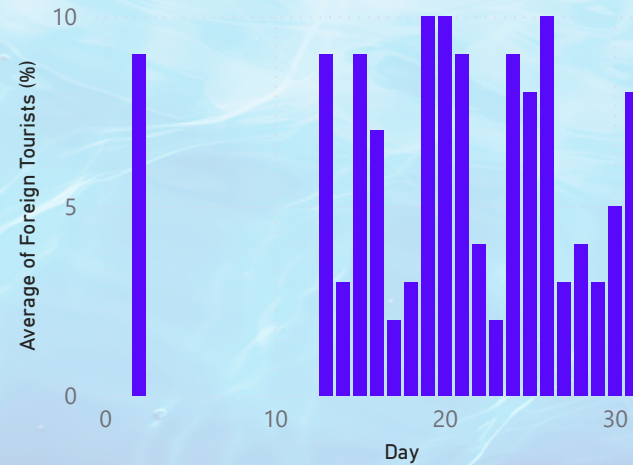
Sum of Total Footfall by Weather's



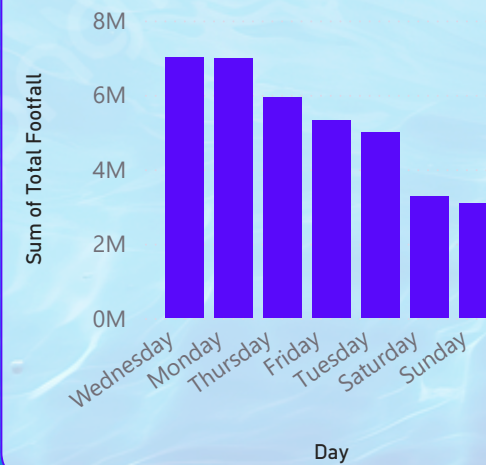
Average of 0-18 (%), Average of 19-35 (%), Average of 36-60 (%) and Average of 60+ (%) by Day



Average of Foreign Tourists (%) by Day



Sum of Total Footfall by Day



Sum of Total Footfall by Ghat Name

