

Sales Dashboard

Monthly Period

All

year

All

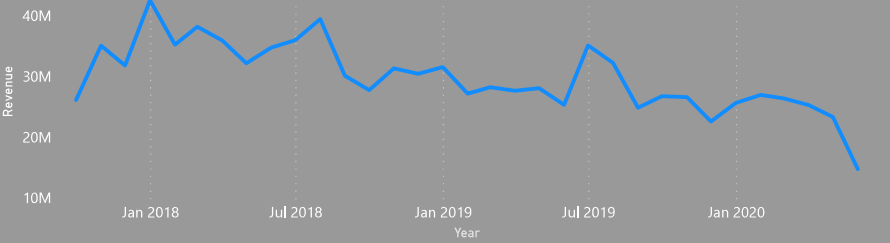
Total Revenue

984.9M

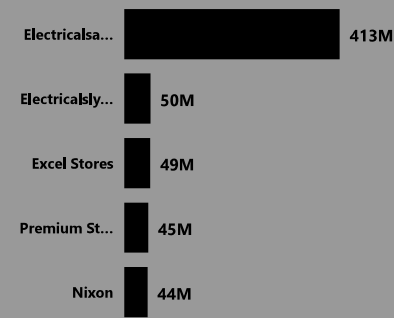
Total Qty.

2.4M

Revenue Trend by Time

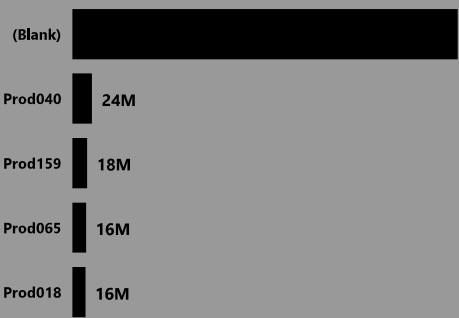


Top 5 customers



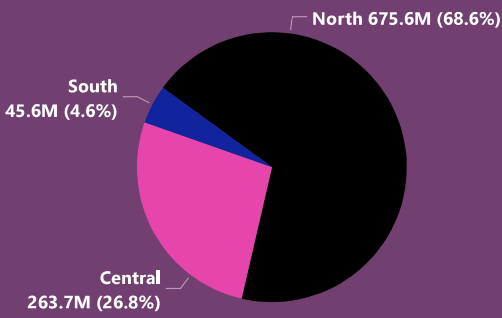
Revenue

Top 5 Products



Revenue

Revenue by zone



% of Revenue and % of Total Qty by custmer\_name

Electricalsara Stores 41.97% ▲ 26.91% Electricals

Profit Dashboard

Monthly Period

All

year

All

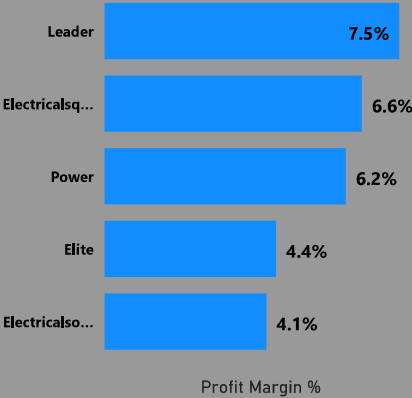
Total Profit Margin

₹24.7M

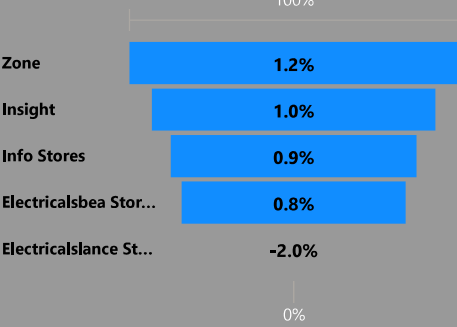
Total Profit Margin %

2.5%

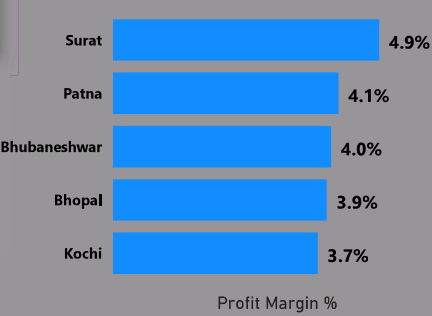
Top 5 customers by Profit margin%



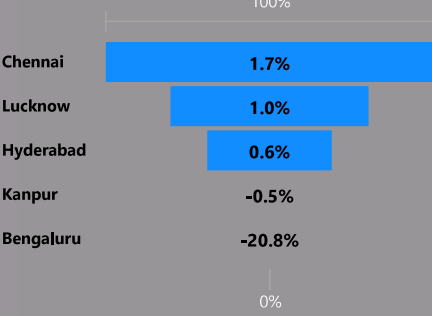
Bottom 5 customers by Profit margin%



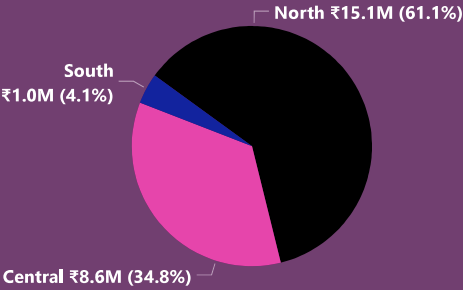
Total 5 Markets by Profit margin %



Bottom 5 Markets by Profit margin %



Total Profit Margin by zone



Total Profit Margin by custmer\_name