

MAVEN PIZZA DASHBOARD

VISUALS USED :-

Cards, Slicers, Tree map, Tables, Stacked column charts, Stacked Bar charts

PROJECTS STEPS :-

- 1.Total Revenue
2. Number Of Pizzas Sold
- 3.Number Of Orders
- 4.Number Of Pizzas Category
- 5.Average Order Value
- 6.Top - 5 Best Selling Pizzas
- 7.Bottom - 5 Worst Selling Pizzas
- 8.Total Orders By Every - Month
- 9.Total Orders By Every - Week
- 10.Total Orders By Every - Hours
- 11.Numbers Of Sold Pizzas By Size
- 12.Number of Orders By Category-Wise

REVENUE
\$817.860

OF ORDER
21,350

OF CATEGORIES
4

OF PIZZAS SOLD
49,574

TYPES OF PIZZA
32

AVG ORDER VALUE
\$38

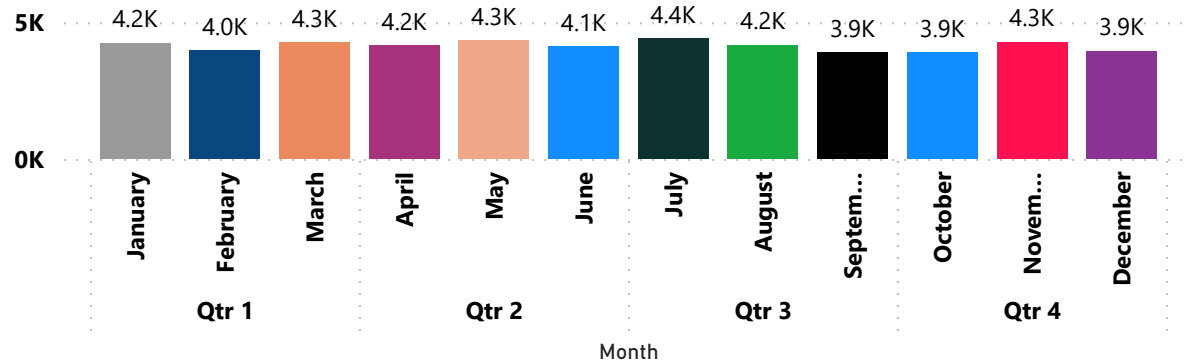
TOP 5 | BASIS REVENUE

Pizza Name	Sales
The Barbecue Chicken Pizza	\$42,768.00
The California Chicken Pizza	\$41,409.50
The Classic Deluxe Pizza	\$38,180.50
The Spicy Italian Pizza	\$34,831.25
The Thai Chicken Pizza	\$43,434.25
Total	\$200,623.50

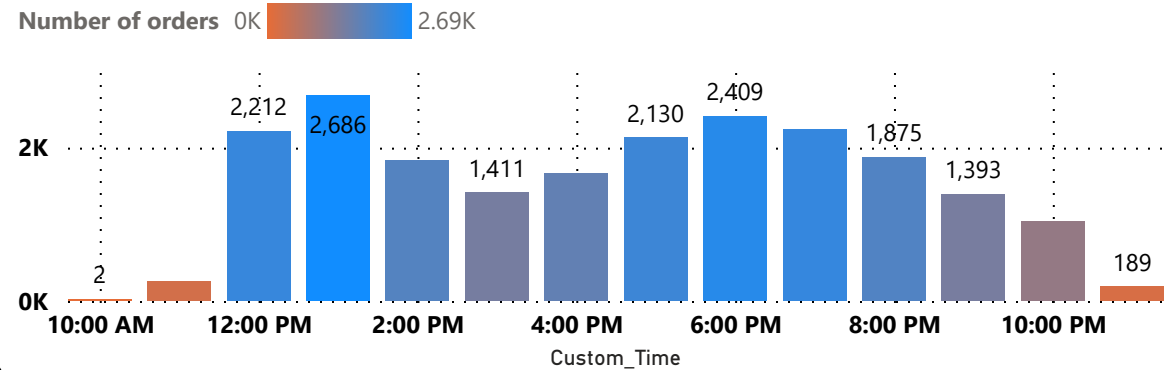
BOTTOM 5 | BASIS REVENUE

name	Sum of Sales
The Brie Carre Pizza	\$11,588.50
The Green Garden Pizza	\$13,955.75
The Mediterranean Pizza	\$15,360.50
The Spinach Pesto Pizza	\$15,596.00
The Spinach Supreme Pizza	\$15,277.75
Total	\$71,778.50

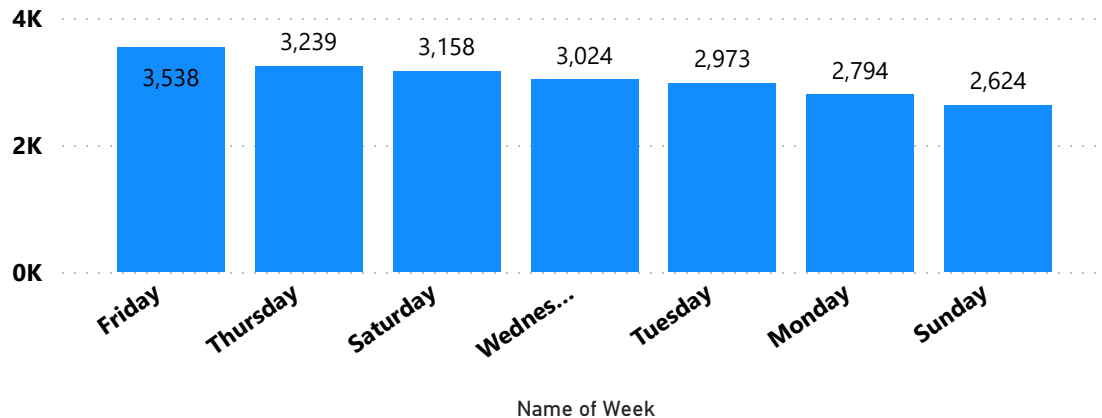
ORDERS EVERY - MONTH



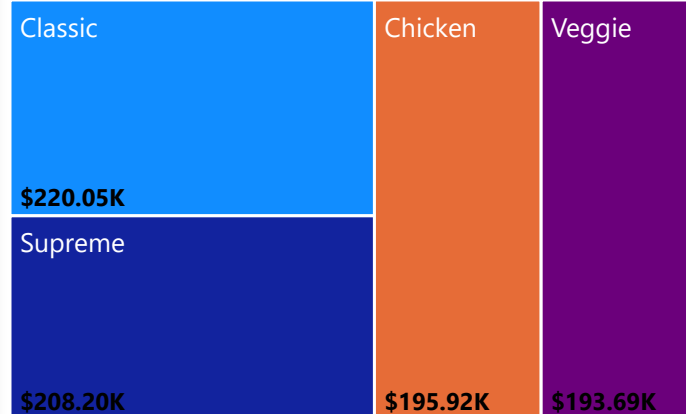
ORDERS EVERY HOUR



ORDERS . EVERY- WEEK



ORDERS |CATEGORY WISE



OF PIZZAS | SIZE

