

Credit Card Transaction Report

Revenue
56.5M

Amount
45.5M

Interest
8.0M

Count
667.2K

Quarter

Q4 Q3 Q2 Q1

Week_Start_Date

All

Card Category

Blue Silver Gold Platinum

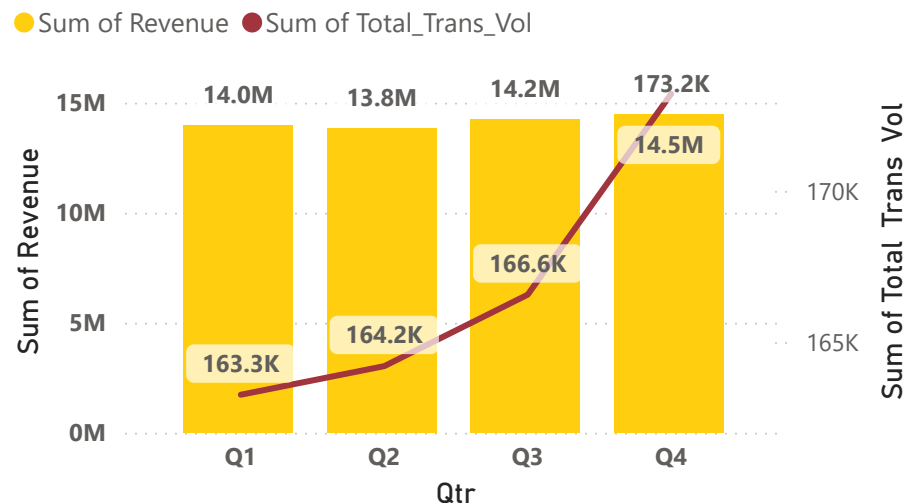
Income Group

Low Mid High

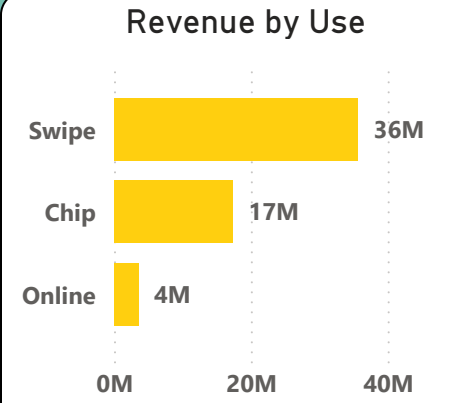
Gender

F M

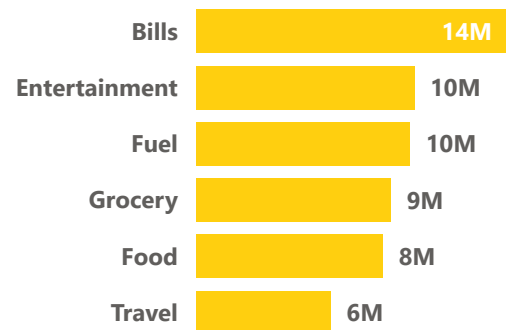
QTR Revenue and Total Trans Vol



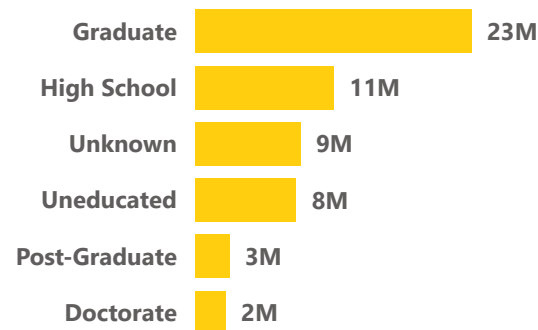
Card Category	Revenue	Total Trans Amt	Interest Earned
Platinum	1,135,608.05	953314	161629
Gold	2,533,682.16	2091362	384755
Silver	5,659,108.98	4647596	821923
Blue	47,188,611.62	37840749	6614173
Total	56,517,010.81	45533021	7982480



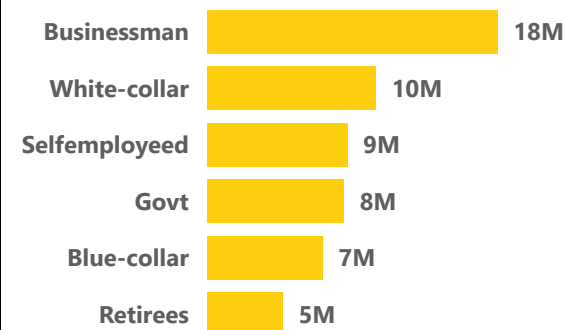
Revenue by Expenditure Type



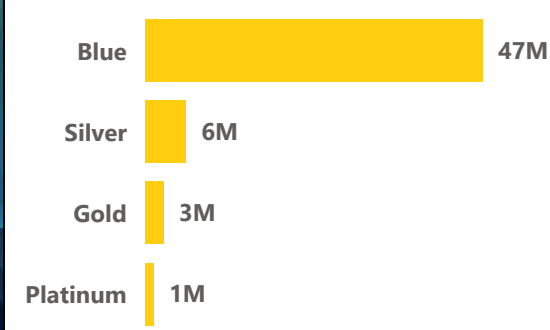
Revenue by Education



Revenue by Job



Revenue by Card Category



Credit Card Customer Report

Quarter

Q4

Q3

Q2

Q1

Week_Start_Date

All

Revenue

56.5M

Income

588M

Interest

8.0M

CSS

3.19

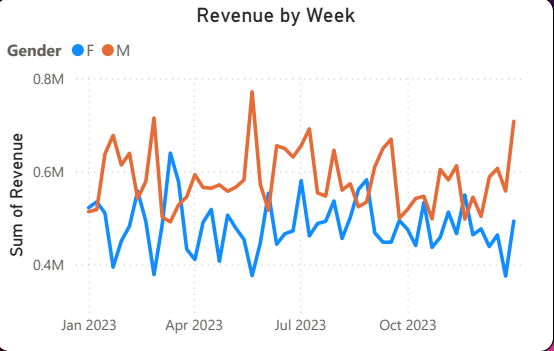
Card Category

Blue

Silver

Gold

Platinum



Job	Revenue	Interest	Total Income
Blue-collar	7,040,606.42	967751	7351691
Businessman	17,697,472.01	2584604	19035043
Govt	8,335,533.84	1182231	9083472
Retirees	4,617,448.22	641692	4961930
Selfemployed	8,542,826.40	1141510	7765993
White-collar	10,283,123.92	1464691	10561847
Total	56,517,010.81	7982480	58759978

