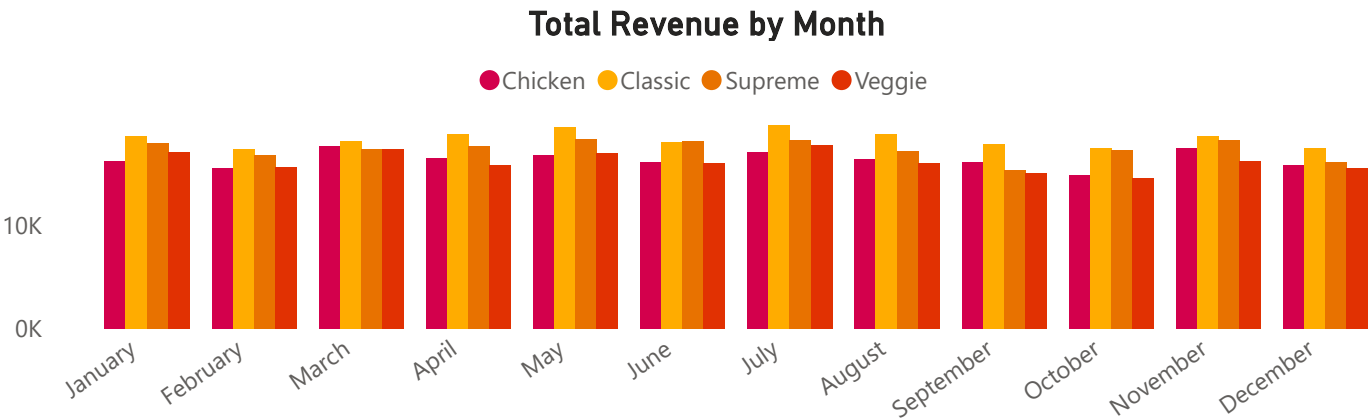


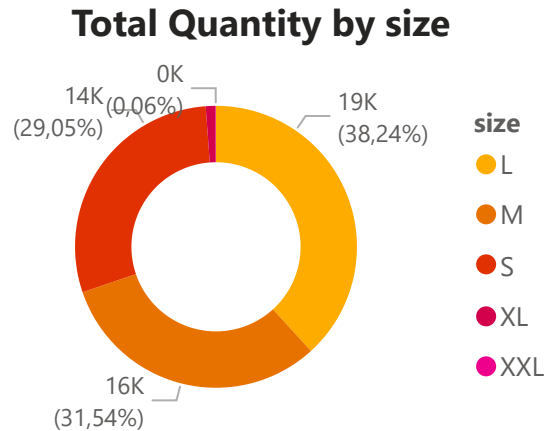
We♥pizza!

Pizza Sales Report / ene - dic 2015

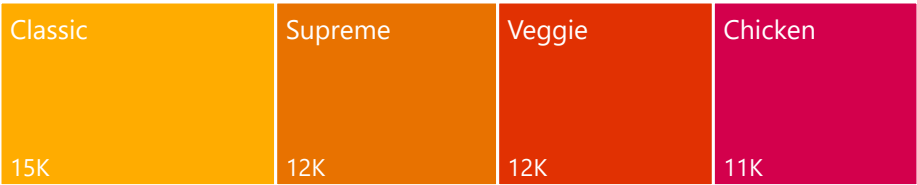
\$817.860,05	49574	21350	16,82
Sum of Subtotal	Sum of quantity	Order count	Average of Subtotal



name	Sum of quantity
The Classic Deluxe Pizza	2453
The Barbecue Chicken Pizza	2432
The Hawaiian Pizza	2422
The Pepperoni Pizza	2418
The Thai Chicken Pizza	2371
The California Chicken Pizza	2370
The Sicilian Pizza	1938



Total quantity by category



Hour	lunes	martes	miércoles	jueves	viernes	sábado	domingo
9		83,00					
10	50,25		76,65	86,50		52,75	37,50
11	7767,00	7147,05	8686,50	7731,65	6449,30	3335,55	3818,75
12	18596,10	18364,85	17359,10	19042,20	18227,05	10299,80	9988,80
13	13292,20	16889,00	15478,75	18807,10	17144,55	13001,15	11452,95
14	7614,80	8084,65	8382,30	9423,10	8583,45	8646,40	8466,70
15	6868,80	6922,50	7677,25	7594,30	7182,05	8671,55	8075,85
16	8907,75	10449,70	9580,40	10795,05	9642,15	10588,10	10092,25
17	11893,70	10980,50	12792,40	14064,55	12622,40	12107,60	11776,30
18	11044,70	10403,80	12516,95	13335,85	15440,05	14591,25	11964,25
19	8853,85	9960,95	8495,45	9639,60	12287,05	13956,25	9435,75
20	5866,25	7943,85	6544,95	7530,50	11659,15	12031,60	6639,10
21	4638,15	4470,45	4439,40	3537,50	10131,80	9811,15	5001,35
22	1869,05	2433,50	2378,30	1896,60	6274,20	5579,30	2384,20
23	66,95			44,00	430,70	509,95	69,75

We♥pizza!

Pizza Sales Report / ene - dic 2015

