

eCOMMERCE DASHBOARD | REGIONAL COMPARISON

Month

All

Membership Status

All

AFRICA

TOTAL SALES	vs. PM
\$4.7M	--
# TRANSACTIONS	vs. PM
2K	--
# UNITS	vs. PM
6.0K	--

PRODUCT SALES

Smartphone	996.38K
Headphones	972.03K
Smartwatch	955.55K
Tablet	914.69K
Laptop	901.18K

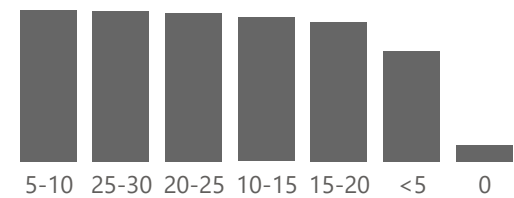
SALES TREND



AVG REVENUE BY AGE RANGE

> 60	30 - 40	50 - 60
18 - 30	40 - 50	

TRANSACTIONS BY DISCOUNT RANGE



ASIA

TOTAL SALES	vs. PM
\$4.7M	--
# TRANSACTIONS	vs. PM
2K	--
# UNITS	vs. PM
6.1K	--

PRODUCT SALES

Smartwatch	1110.42K
Tablet	917.26K
Headphones	916.83K
Smartphone	900.78K
Laptop	844.67K

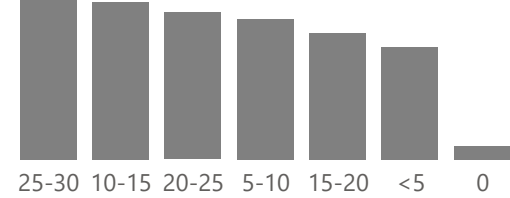
SALES TREND



AVG REVENUE BY AGE RANGE

18 - 30	40 - 50	50 - 60
30 - 40	> 60	

TRANSACTIONS BY DISCOUNT RANGE



EUROPE

TOTAL SALES	vs. PM
\$4.5M	--
# TRANSACTIONS	vs. PM
2K	--
# UNITS	vs. PM
5.9K	--

PRODUCT SALES

Headphones	977.02K
Tablet	915.94K
Smartwatch	912.34K
Laptop	879.86K
Smartphone	840.21K

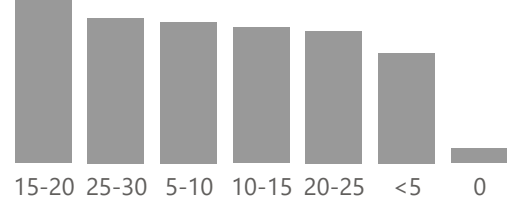
SALES TREND



AVG REVENUE BY AGE RANGE

50 - 60	30 - 40	40 - 50
> 60	18 - 30	

TRANSACTIONS BY DISCOUNT RANGE



NORTH AMERICA

TOTAL SALES	vs. PM
\$4.7M	--
# TRANSACTIONS	vs. PM
2K	--
# UNITS	vs. PM
6.1K	--

PRODUCT SALES

Tablet	971.58K
Laptop	959.33K
Headphones	946.93K
Smartphone	946.6K
Smartwatch	902.78K

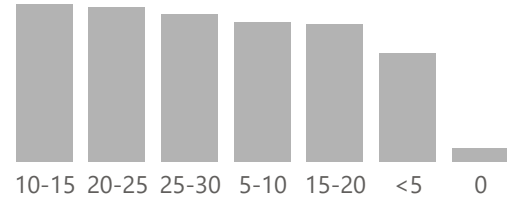
SALES TREND



AVG REVENUE BY AGE RANGE

30 - 40	50 - 60	> 60
40 - 50	18 - 30	

TRANSACTIONS BY DISCOUNT RANGE



SOUTH AMERICA

TOTAL SALES	vs. PM
\$4.4M	--
# TRANSACTIONS	vs. PM
2K	--
# UNITS	vs. PM
5.7K	--

PRODUCT SALES

Headphones	939.99K
Smartphone	917.61K
Tablet	896.83K
Laptop	839.43K
Smartwatch	825.72K

SALES TREND



AVG REVENUE BY AGE RANGE

30 - 40	40 - 50	50 - 60
> 60	18 - 30	

TRANSACTIONS BY DISCOUNT RANGE

