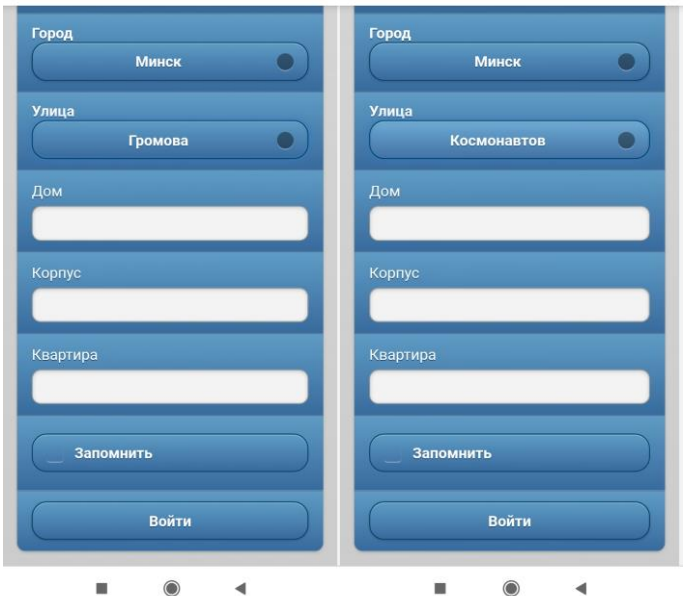


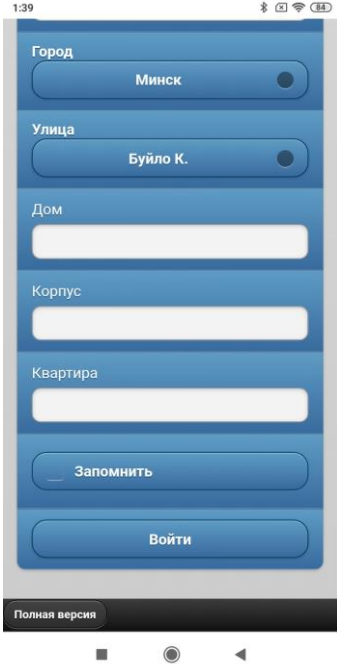
Bug Report №1

Short description	The date of birth does not change in the form the "Enter date of birth" form on the page in the UA version of the site
Project	https://www.8gdp.by/
Application component	Entering the date of birth
Device	Xiaomi Redmi 6A
Screenshot / video	
Importance: <ul style="list-style-type: none">• S1 Blocker• S2 Critical• S3 Major• S4 Minor• S5 Trivial	S3 Major
Priority: <ul style="list-style-type: none">• P1 High• P2 Medium• P3 Low	High(filled in by the manager)
Автор	Vidilina Anna
Appointed to	developer name
Reproduction steps	<ol style="list-style-type: none">1. Open the page https://www.8gdp.by/2. Scroll to the form "Order coupon"3. Click on the button "Order coupon"4. Click the authorization button5. Enter user data6. Pay attention to the date input form
Actual Result	Default unchangeable date
Expected Result	Date input was successful, input implementation is shown correctly

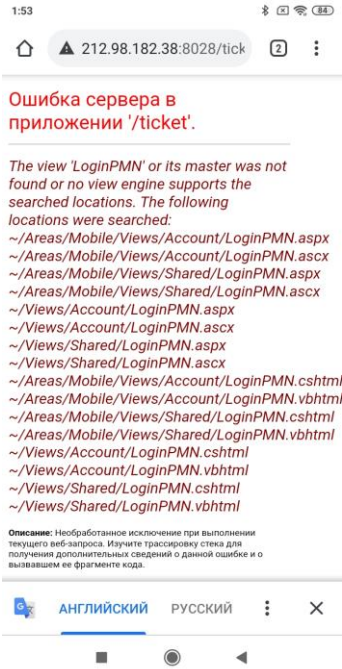
Bug Report №2

Short description	Resetting the street name when clicking the "Log in" button in the UA version of the site
Project	https://www.8gdp.by/
Application component	Resetting the street name
Device	Xiaomi Redmi 6A
Screenshot / video	
Importance: <ul style="list-style-type: none">• S1 Blocker• S2 Critical• S3 Major• S4 Minor• S5 Trivial	S2 Critical
Priority: <ul style="list-style-type: none">• P1 High• P2 Medium• P3 Low	High(filled in by the manager)
Автор	Vidilina Anna
Appointed to	developer name
Reproduction steps	<ol style="list-style-type: none">1. Open the page https://www.8gdp.by/2. Scroll to the form "Order coupon"3. Click on the button "Order coupon"4. Click the button «authorization»5. Enter user data6. Click button log in7. Pay attention to the name street form
Actual Result	The street name is changed to default when the user logs in
Expected Result	The street is displayed correctly, user authorization is successful

Bug Report №3

Short description	When you select the "Remember" checkbox, the information on the page is not saved in the UA version of the site.
Project	https://www.8gdp.by/
Application component	Check box does not save
Device	Xiaomi Redmi 6A
Screenshot / video	
Importance: <ul style="list-style-type: none">• S1 Blocker• S2 Critical• S3 Major• S4 Minor• S5 Trivial	S3 Major
Priority: <ul style="list-style-type: none">• P1 High• P2 Medium• P3 Low	High(filled in by the manager)
Автор	Vidilina Anna
Appointed to	developer name
Reproduction steps	<ol style="list-style-type: none">1. Open the page https://www.8gdp.by/2. Scroll to the form "Order coupon"3. Click on the button "Order coupon"4. Click the authorization button5. Enter user data6. Check the checkbox7. Repeat steps from 28. Pay attention to the filled out forms
Actual Result	At the next user authorization, information about him is not filled
Expected Result	The next time the user logs in, information about him is automatically filled in

Bug Report №4

Short description	A global error occurs when an incorrect health care card is entered on a page in the UA version of the site.
Project	https://www.8gdp.by/
Application component	Global error occurs
Device	Xiaomi Redmi 6A
Screenshot / video	
Importance: <ul style="list-style-type: none"> • S1 Blocker • S2 Critical • S3 Major • S4 Minor • S5 Trivial 	S2 Critical
Priority: <ul style="list-style-type: none"> • P1 High • P2 Medium • P3 Low 	High(filled in by the manager)
Автор	Vidilina Anna
Appointed to	developer name
Reproduction steps	<ol style="list-style-type: none"> 1. Open the page https://www.8gdp.by/ 2. Scroll to the form "Order coupon" 3. Click on the button "Order coupon" 4. Click the authorization button 5. Click on the button "according to the card number for medical service" 6. Enter invalid user data 7. Click button log in
Actual Result	Global error occurs
Expected Result	Toast about the error(invalid data)

Bug Report №5

Short description	Resetting data when trying to authorize with an incorrect value in the UA version of the site.
Project	https://www.8gdp.by/
Application component	Resetting data
Device	Xiaomi Redmi 6A
Screenshot / video	
Importance: <ul style="list-style-type: none">• S1 Blocker• S2 Critical• S3 Major• S4 Minor• S5 Trivial	S3 Major
Priority: <ul style="list-style-type: none">• P1 High• P2 Medium• P3 Low	High(filled in by the manager)
Автор	Vidilina Anna
Appointed to	developer name
Reproduction steps	<ol style="list-style-type: none">1. Open the page https://www.8gdp.by/2. Scroll to the form "Order coupon"3. Click on the button "Order coupon"4. Click the authorization button5. Enter invalid user data6. Click button log in7. Pay attention to the filled out forms
Actual Result	Resetting all data when trying to log in with an invalid value
Expected Result	Toast about the error(invalid data)