

BEVIO & CO.

R\$ 5,4M

REVENUE

R\$ 2,9M


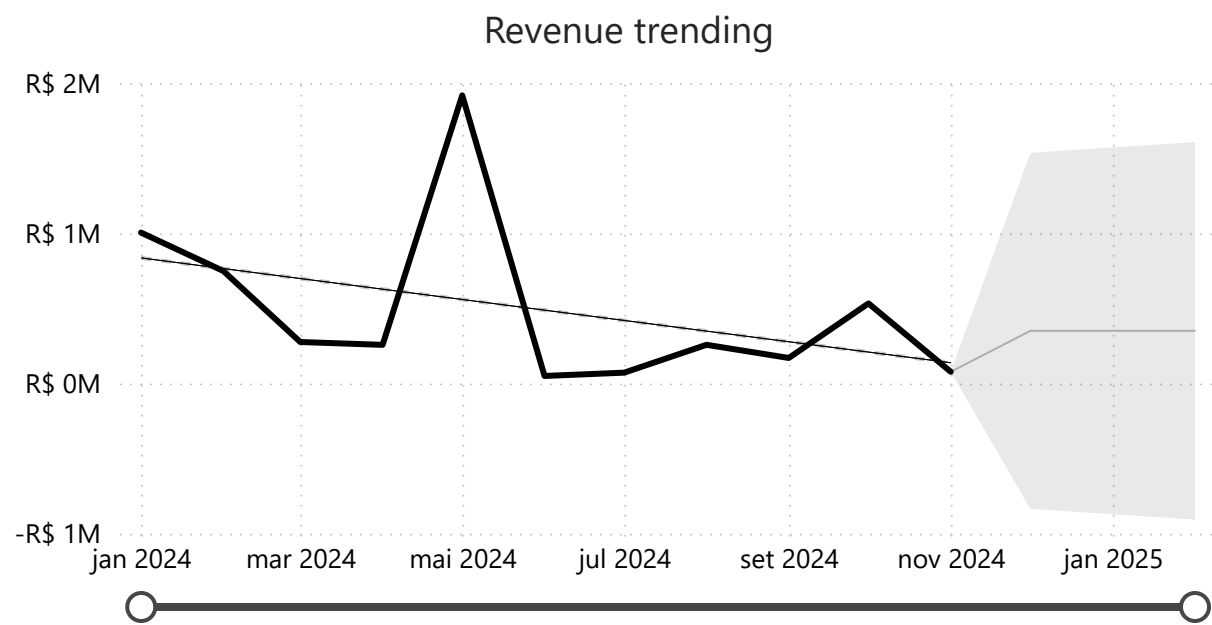
REVENUE TARGET

156,1%

TARGET ACHIEVEMENT

356

ORDERS



Monthly revenue


R\$ 77,7K!

Target: R\$ 241,6K (-67.85%)

Most ordered product type

beer

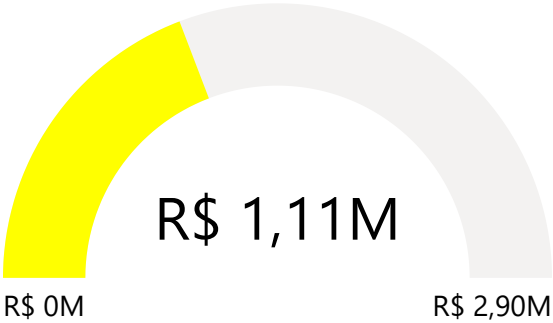
Item id	Category	Order quantity	Revenue
49121	beer	116	R\$ 396,7K
31012	beer	25	R\$ 251,2K
13054	beer	11	R\$ 171,6K
21729	beer	5	R\$ 137,2K
83779	beer	7	R\$ 134,8K



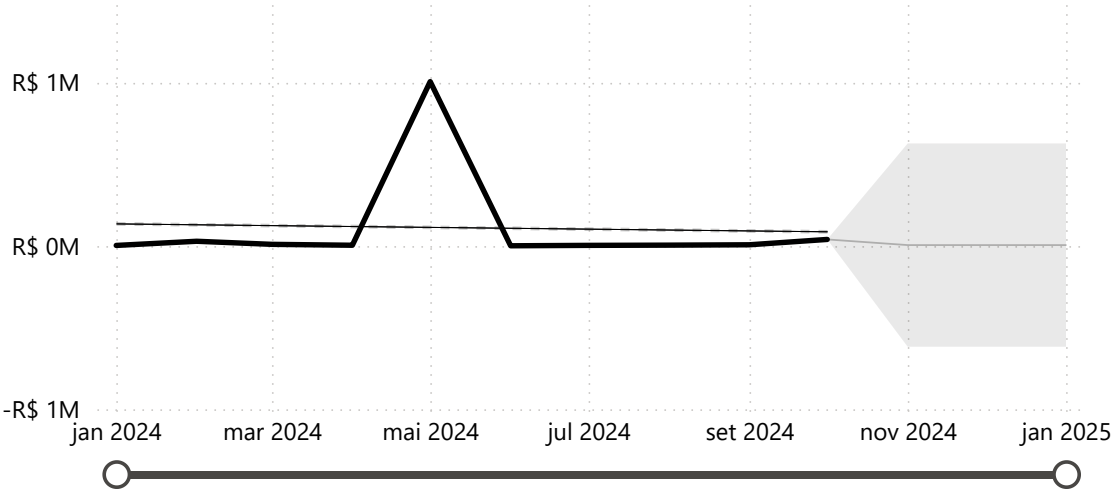
Product

- ☐ beer
- ☒ liquor
- ☒ nab
- ☐ soda

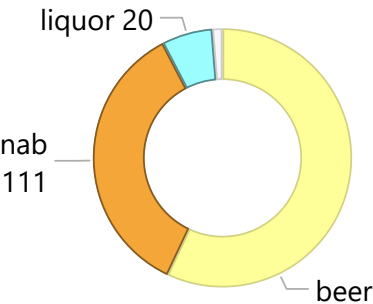
Revenue target



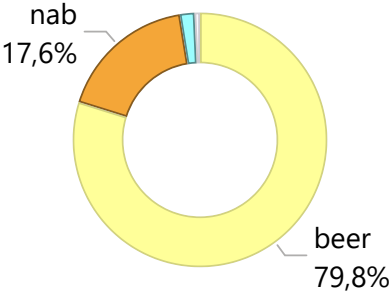
Revenue trending




Product types



Orders by product types



Item id	Category	Order quantity	Revenue
14132	nab	1	R\$ 125,5K
27665	nab	1	R\$ 125,5K
27935	nab	1	R\$ 125,5K
62234	nab	1	R\$ 125,5K



**R\$ 670,3K**  
REVENUE PER USER

**8**  
USERS

Top user by revenue

**bar**  
**Campinas**  
75361105

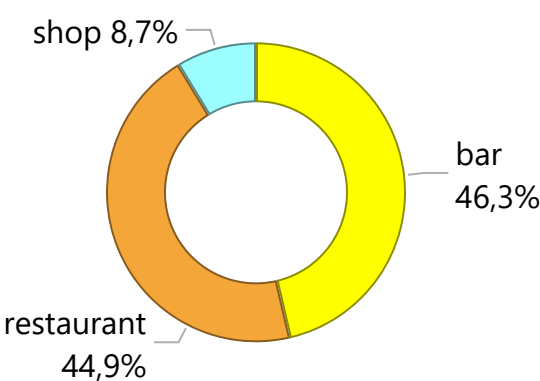
Revenue

**R\$ 2,76M**

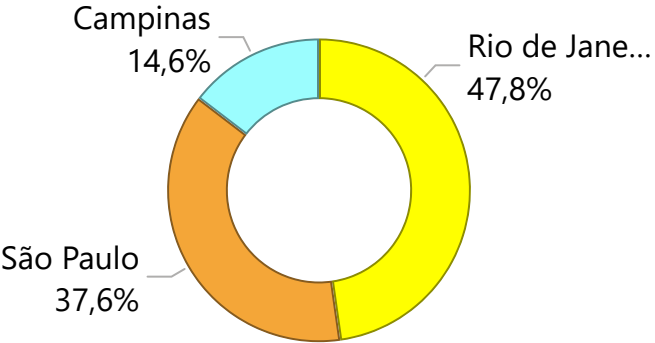
Orders

**85**

Orders by category



Orders by city



Month

01/01/2024

01/12/2024



User	Category	City	Revenue
75361105	bar	Campinas	R\$ 2.762,6K
37404863	restaurant	Rio de Janeiro	R\$ 2.393,8K
43580092	bar	São Paulo	R\$ 81,6K
33198146	restaurant	Rio de Janeiro	R\$ 51,8K
86808677	bar	São Paulo	R\$ 40,0K
10560208	restaurant	São Paulo	R\$ 21,2K
83095742	shop	Rio de Janeiro	R\$ 9,9K
83334046	shop	Rio de Janeiro	R\$ 1,4K