



Formação Power Bi Analyst

Desafio de Projeto da DIO

Sales Report

118,73 Mi

Total de Vendas

1,13 Mi

Unidades Vendidas

9,21 Mi

Soma de Discounts

101,83 Mi

Soma de COGS

Selecione a data

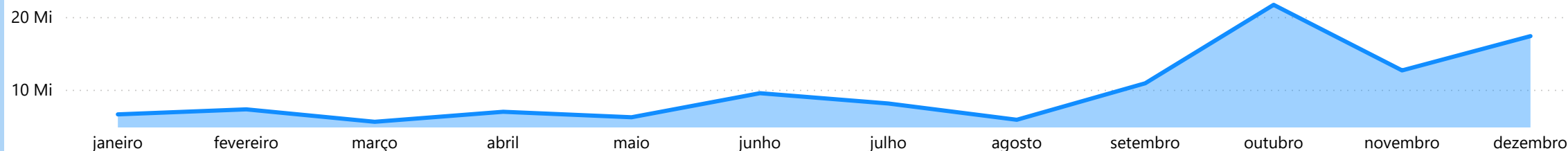
01/09/2013



01/12/2014

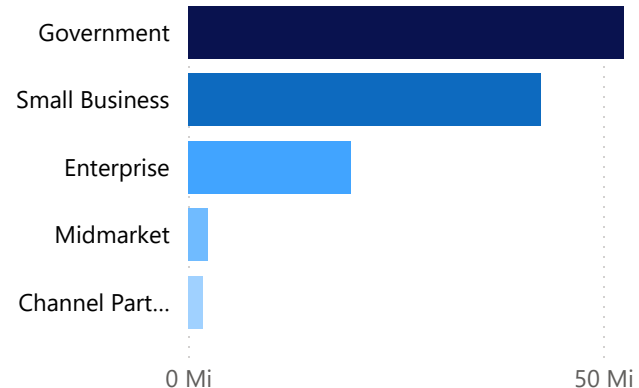


Soma de Vendas por Mês

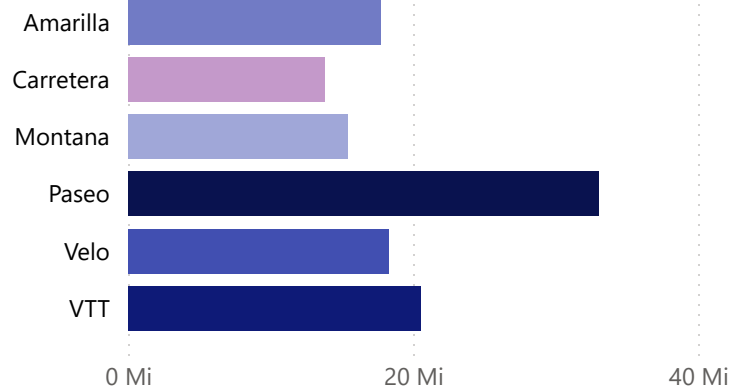


Vendas x segments

Pie Chart

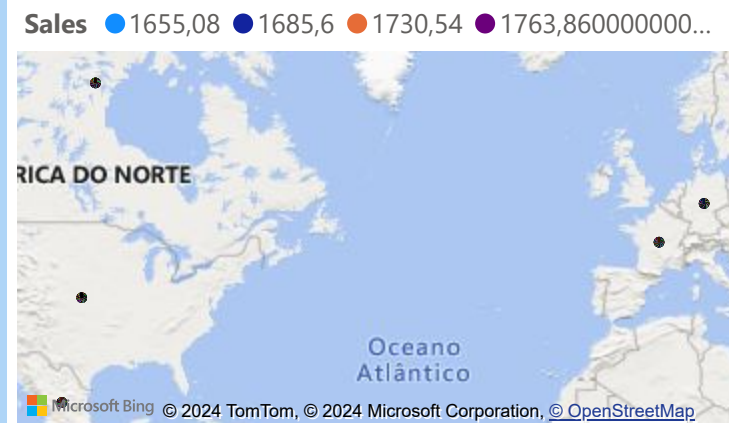


Soma de venda por produtos



Vendas Por Países

Tremap Chart



Report de Lucro Detalhado

2013

2014

Ano

2013

Country

Soma de Profit
16.893.702,26**2013**

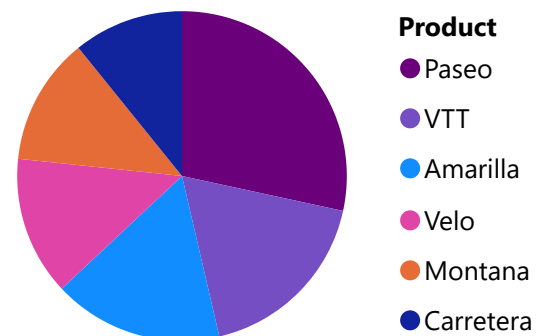
3.878.464,51

2014

13.015.237,75

Canada
803.671,78France
811.332,17Germany
1.118.219,47Mexico
592.670,26United States of Ameri.
552.570,83

Profit por Product



Soma de Profit por Segment

Government

Small Business

Channel ...

Mi...

Somadas de Lucros por Trimestre

● Aumentar ● Diminuir ● Total

20 Mi

15 Mi

10 Mi

5 Mi

0 Mi

Trim 1

Trim 2

Trim 3

Trim 4

Total