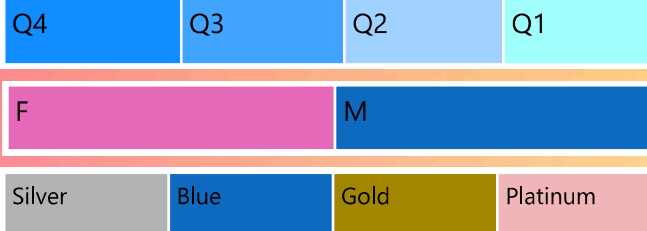


Credit Card Transaction Report



Week Start Date

01 January 2023

Week_Num

All

Revenue

55.3...

Interest
Earned

8M

Transaction
Amount

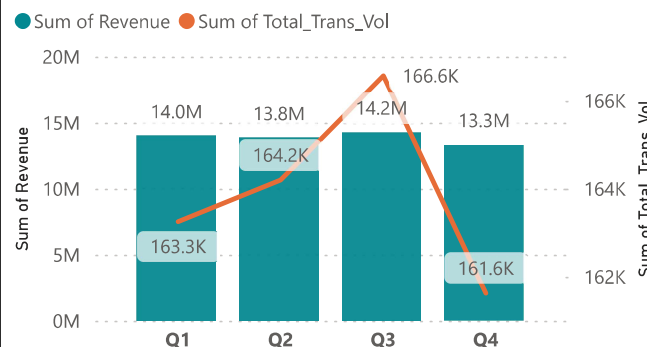
44.5M

Transaction
Volume

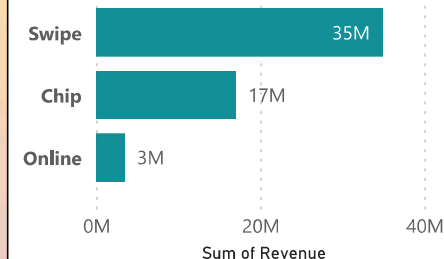
656K

Card_Category	Sum of Revenue	Sum of Interest_Earned	Sum of Total_Trans_Amt
Blue	46139398	6495888	36957875
Gold	2454072	373784	2024078
Platinum	1135608	161629	953314
Silver	5586332	812081	4586746
Total	55315410	7843382	44522013

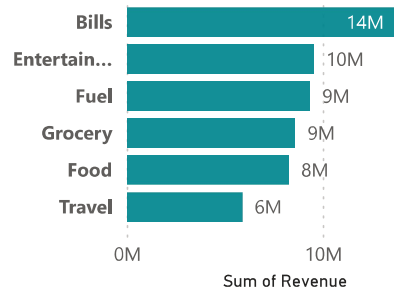
QTR Revenue and Total Trans Count



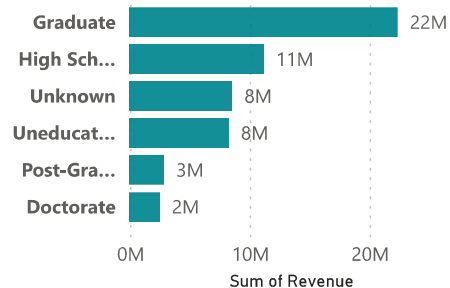
Revenue by Use Chip



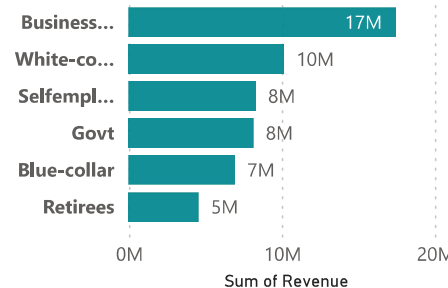
Revenue by Exp Type



Revenue by Education_Level



Revenue by Customer_Job



Revenue by Card Type

