

ROAD ACCIDENT ANALYSIS

Road Surface

All

Weather Conditions

All

Total CY Casualties

74.5K

-14.9%

Total CY Accidents

50.4K

-14.6%

CY Falat Casualties

2.0K

-25.9%

CY Serious Casualties

12.8K

-19.9%

CY Slight Casualties

59.6K

-13.3%

Casualties by Vehicle Types



Agricultural

172



Bike

5506



Bus

2025



Car

60084



Other

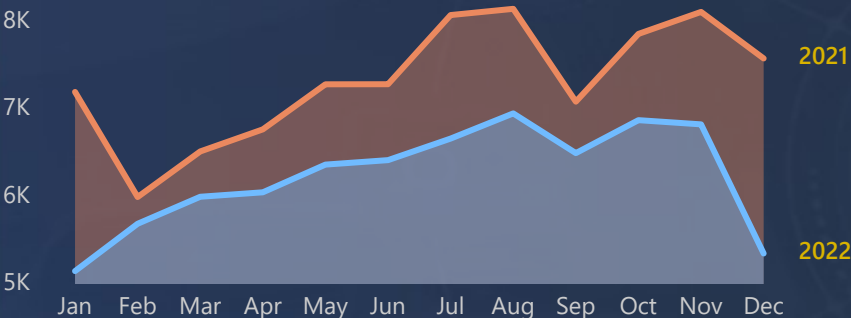
534



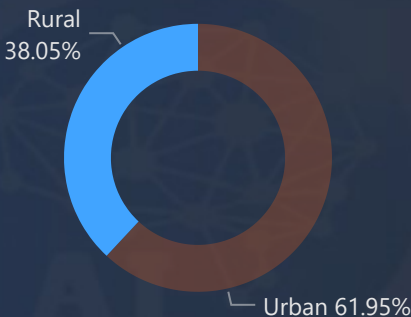
Van

6165

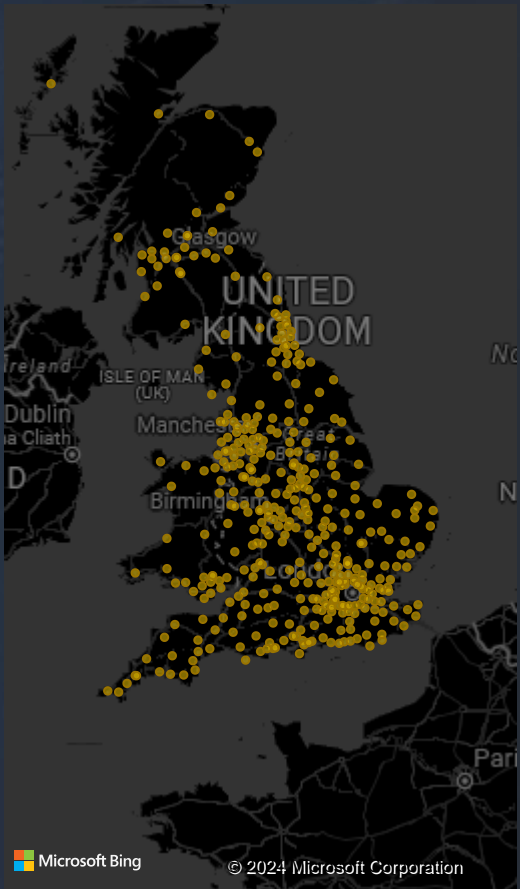
CY Casualties VS PY Casualties Monthly Type C



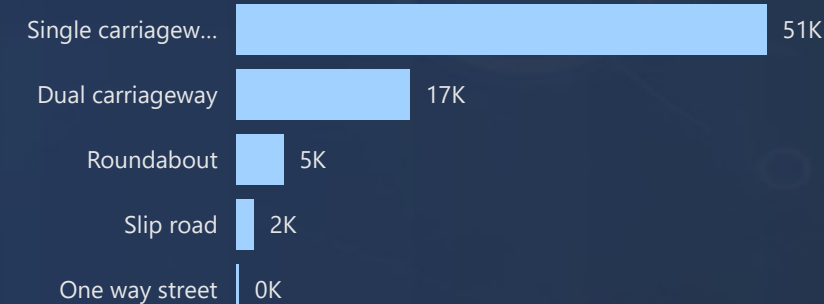
Casualties by Urban/Rural



Casualties by location



CY Casualties by Road_Type



Casualties by Light Condition

