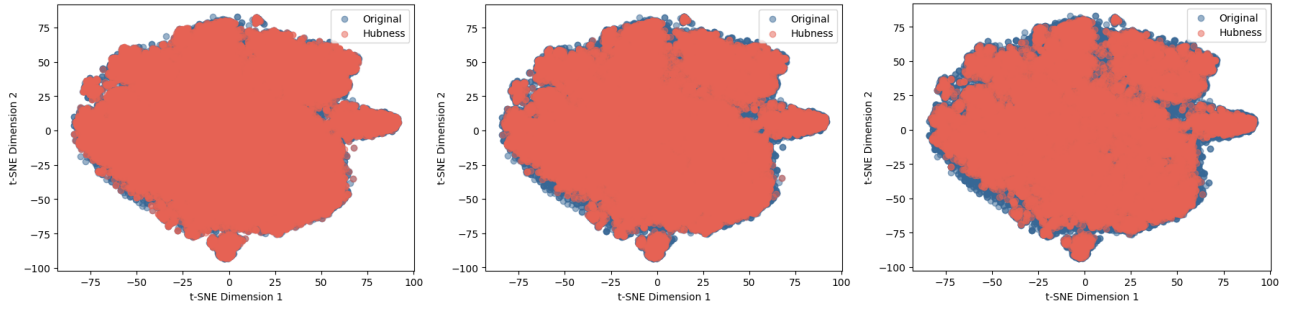
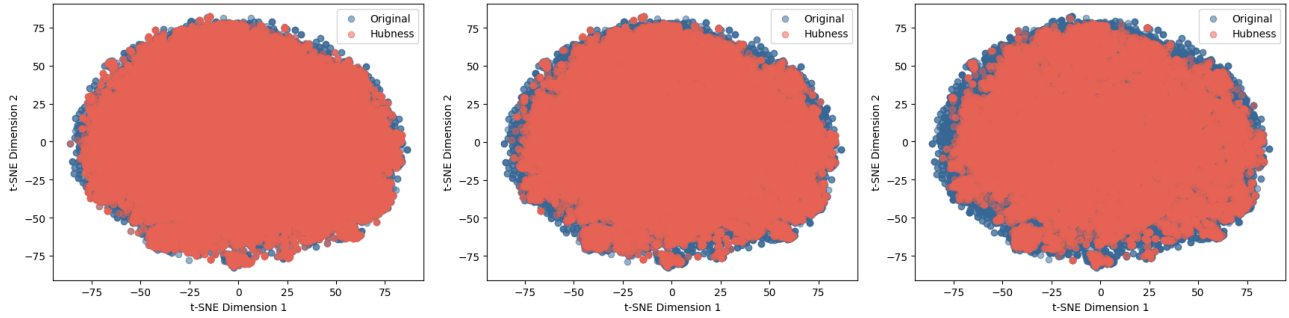


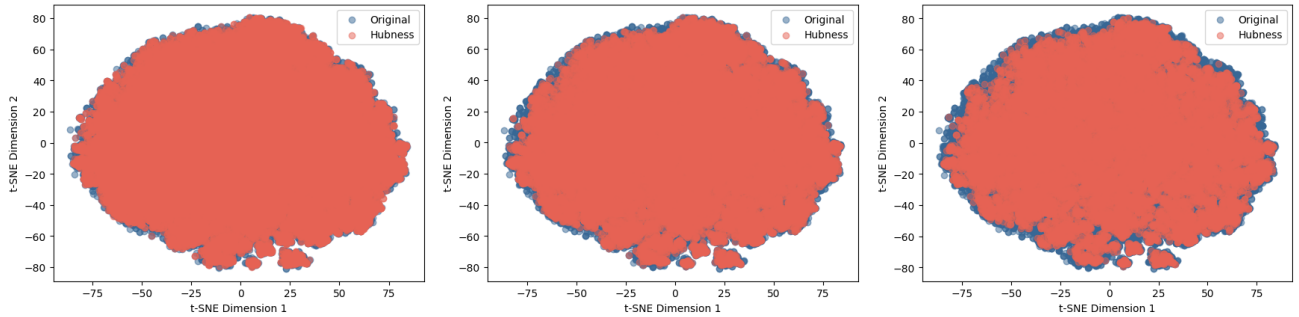
(a) Hubness set vs. original (FFHQ dataset,  $\Phi_r$ ). Threshold  $t$  of hubness set from left to right is 3, 5, 7.



(b) Hubness set vs. original (StyleGAN trained on FFHQ dataset,  $\Phi_g$ ). Threshold  $t$  of hubness set from left to right is 3, 5, 7.



(c) Hubness set vs. original (LSUN-Church dataset,  $\Phi_r$ ). Threshold  $t$  of hubness set from left to right is 3, 5, 7.



(d) Hubness set vs. original (StyleGAN trained on LSUN-Church dataset,  $\Phi_g$ ). Threshold  $t$  of hubness set from left to right is 3, 5, 7.