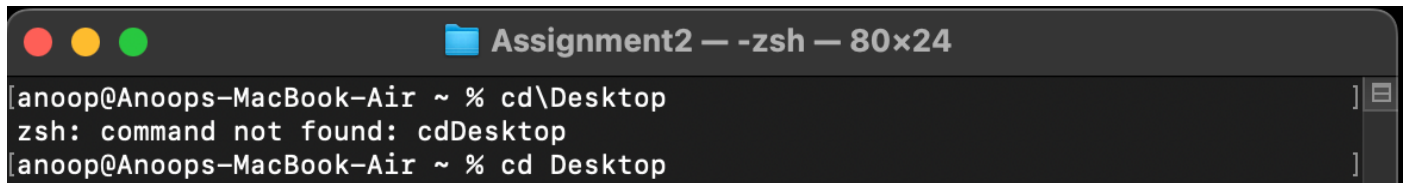


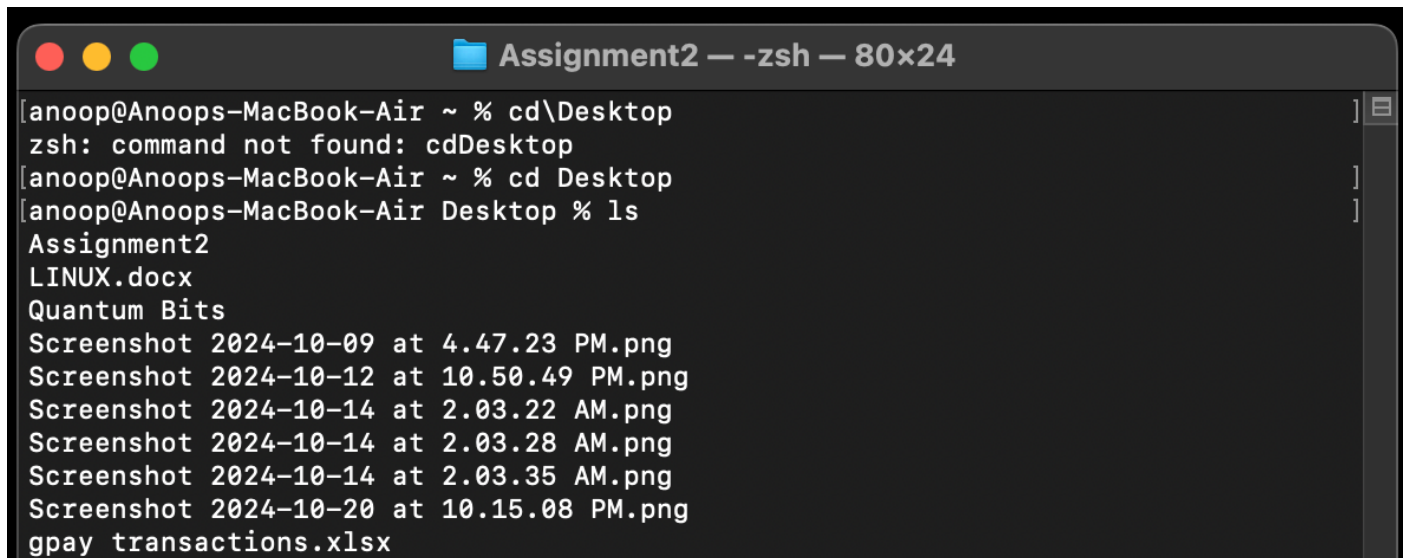
# Git Assignment2 - Anoop Gupta – 150096724048

Step 1 – print current directory

A terminal window titled "Assignment2 — -zsh — 80x24" on a macOS background. The user enters 'cd\Desktop' and receives an error 'zsh: command not found: cdDesktop'. Then, the user enters 'cd Desktop' and the prompt changes to 'anoop@Anoops-MacBook-Air Desktop %'.

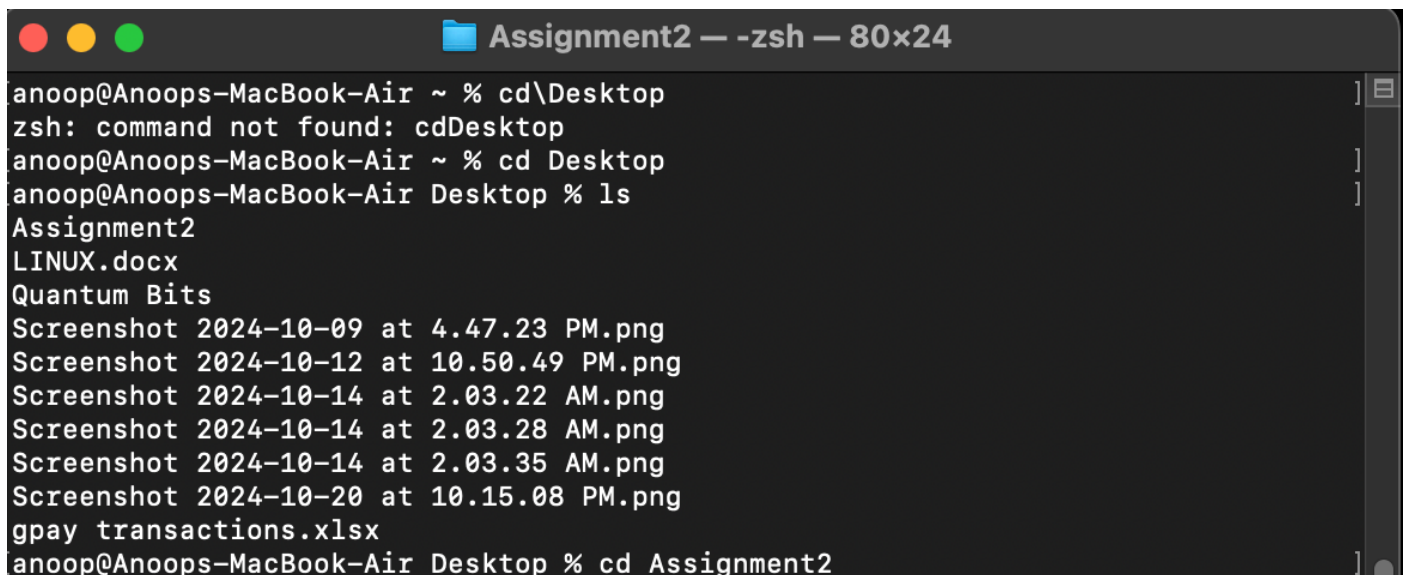
```
anoop@Anoops-MacBook-Air ~ % cd\Desktop
zsh: command not found: cdDesktop
anoop@Anoops-MacBook-Air ~ % cd Desktop
```

Step 2 – list files in the cd

A terminal window titled "Assignment2 — -zsh — 80x24" on a macOS background. The user enters 'cd\Desktop' and receives an error. Then, the user enters 'cd Desktop'. Finally, the user enters 'ls' and the terminal lists the contents of the Desktop directory: Assignment2, LINUX.docx, Quantum Bits, and several screenshot files.

```
anoop@Anoops-MacBook-Air ~ % cd\Desktop
zsh: command not found: cdDesktop
anoop@Anoops-MacBook-Air ~ % cd Desktop
anoop@Anoops-MacBook-Air Desktop % ls
Assignment2
LINUX.docx
Quantum Bits
Screenshot 2024-10-09 at 4.47.23 PM.png
Screenshot 2024-10-12 at 10.50.49 PM.png
Screenshot 2024-10-14 at 2.03.22 AM.png
Screenshot 2024-10-14 at 2.03.28 AM.png
Screenshot 2024-10-14 at 2.03.35 AM.png
Screenshot 2024-10-20 at 10.15.08 PM.png
gpay transactions.xlsx
```

Step 3 – change cd to the folder

A terminal window titled "Assignment2 — -zsh — 80x24" on a macOS background. The user enters 'cd\Desktop' and receives an error. Then, the user enters 'cd Desktop'. Finally, the user enters 'cd Assignment2' and the prompt changes to 'anoop@Anoops-MacBook-Air Desktop % cd Assignment2'.

```
anoop@Anoops-MacBook-Air ~ % cd\Desktop
zsh: command not found: cdDesktop
anoop@Anoops-MacBook-Air ~ % cd Desktop
anoop@Anoops-MacBook-Air Desktop % ls
Assignment2
LINUX.docx
Quantum Bits
Screenshot 2024-10-09 at 4.47.23 PM.png
Screenshot 2024-10-12 at 10.50.49 PM.png
Screenshot 2024-10-14 at 2.03.22 AM.png
Screenshot 2024-10-14 at 2.03.28 AM.png
Screenshot 2024-10-14 at 2.03.35 AM.png
Screenshot 2024-10-20 at 10.15.08 PM.png
gpay transactions.xlsx
anoop@Anoops-MacBook-Air Desktop % cd Assignment2
```

Step 4 – initialize git

Assignment2 — -zsh — 80x24

```
[anoop@Anoops-MacBook-Air ~ % cd\Desktop
zsh: command not found: cdDesktop
[anoop@Anoops-MacBook-Air ~ % cd Desktop
[anoop@Anoops-MacBook-Air Desktop % ls
Assignment2
LINUX.docx
Quantum Bits
Screenshot 2024-10-09 at 4.47.23 PM.png
Screenshot 2024-10-12 at 10.50.49 PM.png
Screenshot 2024-10-14 at 2.03.22 AM.png
Screenshot 2024-10-14 at 2.03.28 AM.png
Screenshot 2024-10-14 at 2.03.35 AM.png
Screenshot 2024-10-20 at 10.15.08 PM.png
gpay transactions.xlsx
[anoop@Anoops-MacBook-Air Desktop % cd Assignment2
[anoop@Anoops-MacBook-Air Assignment2 % ls
[anoop@Anoops-MacBook-Air Assignment2 % git int
git: 'int' is not a git command. See 'git --help'.

The most similar command is
    init
[anoop@Anoops-MacBook-Air Assignment2 % git init
Initialized empty Git repository in /Users/anoop/Desktop/Assignment2/.git/
anoop@Anoops-MacBook-Air Assignment2 %
```