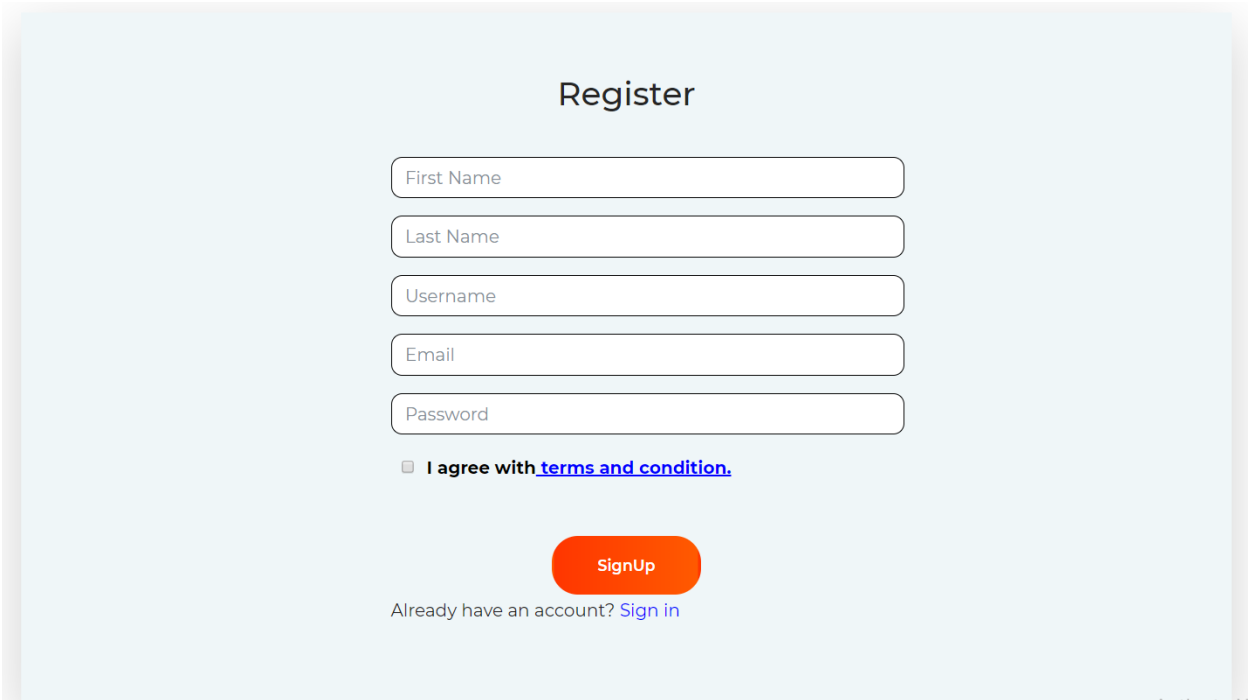


User Manual

A flight ticket booking system is a simple online booking system that handles all the information of customer as well as the flight information. This system is developed to provide customer satisfaction with great user interface. It will help to manage the flight system and also minimize the number vacant seat. This manual will assist the user for the following things:

1. Registration

For user to create a new account they can go to the signup page and insert the details and can create a new account to get access to the system.

A registration form titled "Register" is displayed on a light blue background. The form contains five input fields: "First Name", "Last Name", "Username", "Email", and "Password". Below these fields is a checkbox labeled "I agree with [terms and condition.](#)". At the bottom of the form is an orange "SignUp" button. Below the button, the text "Already have an account? [Sign in](#)" is visible.

Register

First Name

Last Name

Username

Email

Password

☐ I agree with [terms and condition.](#)

SignUp

Already have an account? [Sign in](#)

2. Login

By the detail of username and password user can login to the system.

User Login

Username:

Password

☐ Remember-me

Login

Don't have an account? [Sign up](#)

3. View Flight details

It is collective information of the system viewed to user. User can view all the details of flights and can also book ticket through this.

Facebook | Epidemic analyzer | UserManual.pdf | Fly with us

localhost/anj12/view/viewflight.php

MAIL: airco@gmail.com | PHONE: +24 3772 120 091 / +56452 4567 | Sign Up

SpureFlight

Home | About us | Flight Schedule | Contact Us | Login | User Manual

Flight Schedule

SN	From	To	Class	Price	Date	Flight No.	Departure Time	Arrival Time	Book
1	ktm	pkp		Rs.3500	2019-10-03	ft-32023	6:00am	7:00am	Book
2	ktm	brt		Rs.5000	2019-09-21	Ac-12	6:00am	7:30am	Book
3	brt	pkp		Rs.6000	2019-09-16	Ac-121234	6:00am	8:00am	Book
4	pkp	ktm		Rs.5000	2019-09-17	Ac-13	6:00am	7:00am	Book
5	ktm	ktm	Economic class	Rs.5000	2019-09-09	Ac-12	7:00 am	7:30am	Book

Activate Windows
Go to Settings to activate Windows.

Windows Taskbar: 5:24 PM 9/20/2019

4. Passengers details

After booking, user have to add all the details of the passenger who is attending the flight through this.

Passenger Details

Continue

5. Payment method

Online payment system is available, user can add all the details of card to make payment.

Make Payment

Fullname

Postal Code

Cardtype

Card No.

Expiry Date

Pay

Activate V
Go to Settings

6. Feedback

User can send feedback to the system through this for.

Feedback

Name:

Email:

Date

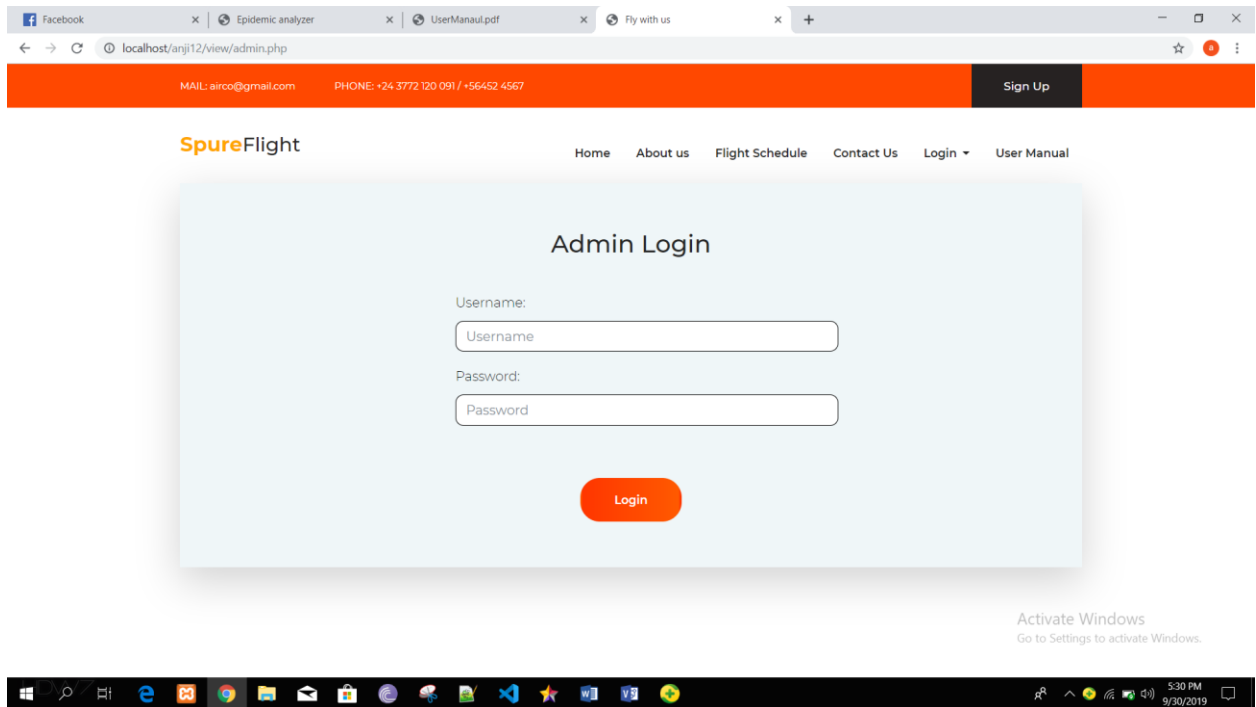
Message

Send

Activate
Go to Setting

7. Admin login

Only admin allowed are get access to the admin panel. For this user must logged in to the system to get access to the admin dashboard.



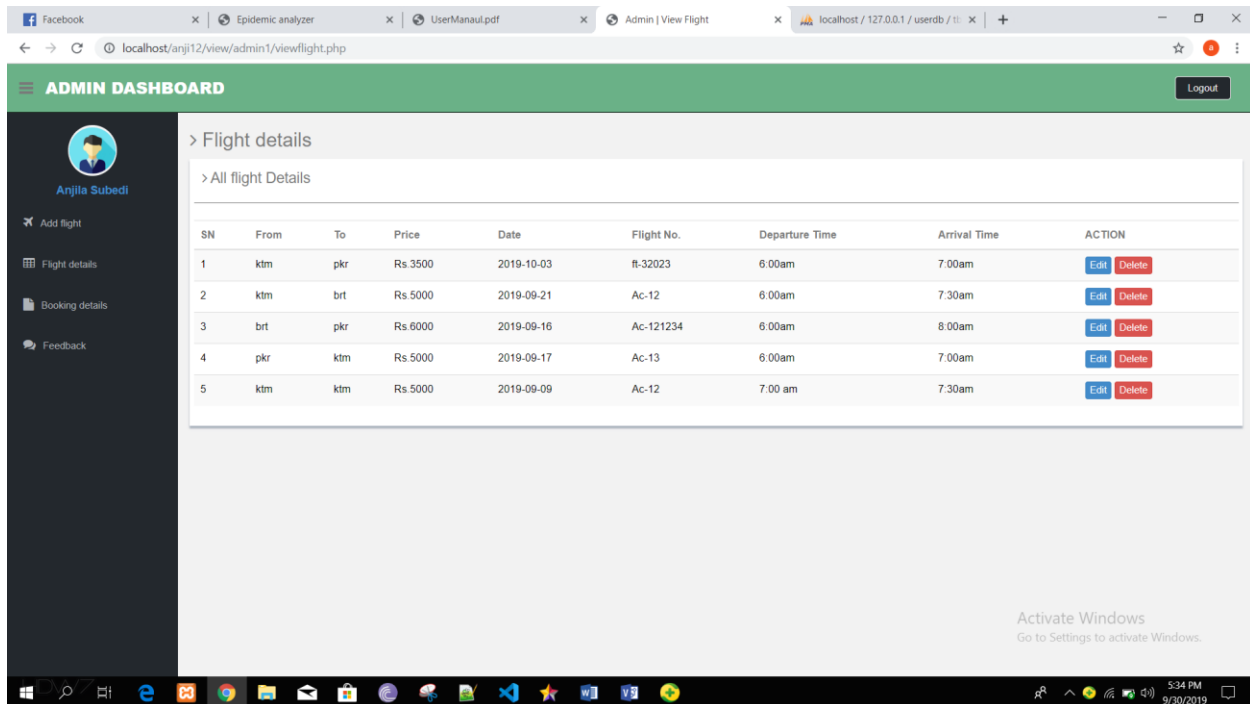
8. Add flight details

Admin can admin flight details through this form.

A screenshot of the SpureFlight Admin Dashboard. The top green header contains 'ADMIN DASHBOARD' and a 'Logout' button. A dark sidebar on the left shows the user profile 'Anjila Subedi' and a menu with 'Add flight', 'Flight details', 'Booking details', and 'Feedback'. The main content area is light gray and features the 'Insert Flight Details' form. The form includes input fields for 'Flight NO.', 'From', 'To', 'Fare', 'Departure Time', 'Arrival Time', and 'Time'. It also has a 'Class Type' dropdown menu currently set to 'Business class' and an 'Event Date' field with a placeholder 'mm/dd/yyyy'. A blue 'Submit' button is at the bottom of the form. A Windows watermark is visible in the bottom right corner.

9. Edit and delete flight details

By clicking in the delete button, admin can delete flight details permanently.

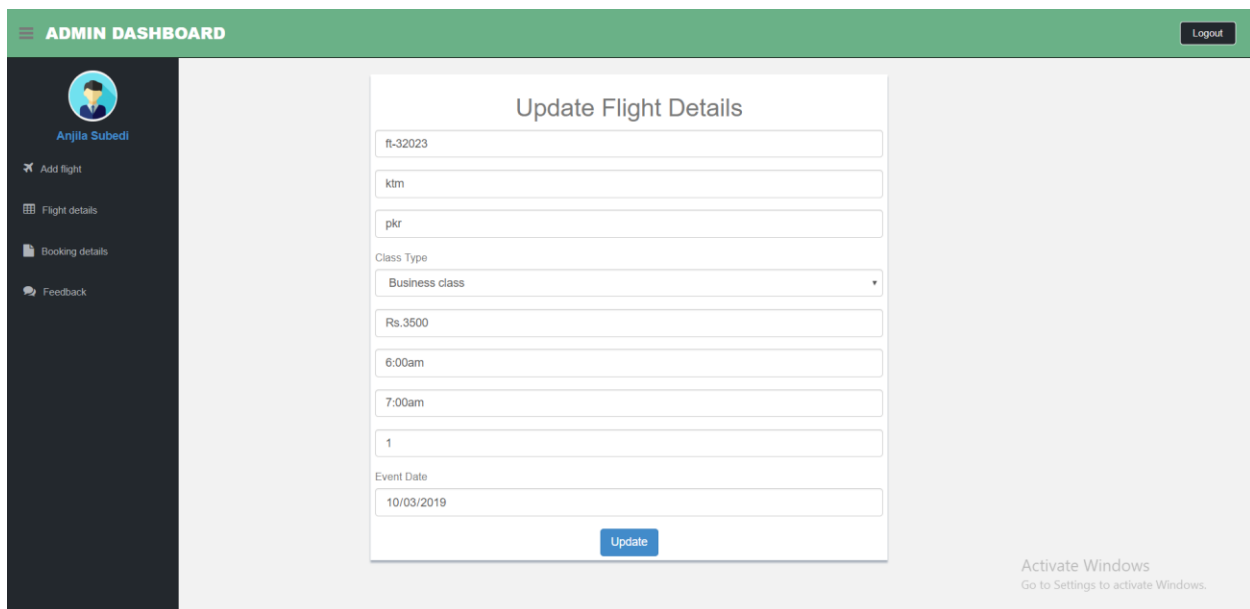


The screenshot shows the Admin Dashboard with a sidebar on the left containing a user profile for Anjila Subedi and navigation links: Add flight, Flight details, Booking details, and Feedback. The main content area is titled '> Flight details' and contains a table with the heading '> All flight Details'. The table has columns for SN, From, To, Price, Date, Flight No., Departure Time, Arrival Time, and ACTION. The ACTION column contains 'Edit' and 'Delete' buttons for each row. The table lists 5 flights.

SN	From	To	Price	Date	Flight No.	Departure Time	Arrival Time	ACTION
1	ktm	pkp	Rs.3500	2019-10-03	ft-32023	6:00am	7:00am	Edit Delete
2	ktm	brt	Rs.5000	2019-09-21	Ac-12	6:00am	7:30am	Edit Delete
3	brt	pkp	Rs.6000	2019-09-16	Ac-121234	6:00am	8:00am	Edit Delete
4	pkp	ktm	Rs.5000	2019-09-17	Ac-13	6:00am	7:00am	Edit Delete
5	ktm	ktm	Rs.5000	2019-09-09	Ac-12	7:00 am	7:30am	Edit Delete

At the bottom right of the dashboard, there is a message: 'Activate Windows Go to Settings to activate Windows.'

By clicking in the edit button, admin can update the flight details.



The screenshot shows the Admin Dashboard with the same sidebar as the previous image. The main content area is titled '> Flight details' and contains a form titled 'Update Flight Details'. The form has input fields for Flight No., From, To, Class Type (a dropdown menu), Price, Departure Time, Arrival Time, and Event Date. There is an 'Update' button at the bottom of the form. The form is pre-filled with data from the first row of the table in the previous screenshot.

Update Flight Details

ft-32023

ktm

pkp

Class Type

Business class

Rs.3500

6:00am

7:00am

1

Event Date

10/03/2019

Update


At the bottom right of the dashboard, there is a message: 'Activate Windows Go to Settings to activate Windows.'

10. Booking details

Admin can view the number of order than delete it after transaction.

ADMIN DASHBOARD

Logout



Anjila Subedi

Add flight

Flight details

Booking details

Feedback

>Order details


SN	From	To	Class	Date	Flight No.	Departure Time	Arrival Time	ACTION
1	ktm	ktm	Economic	2019-09-09	Ac-12	7:00	7:30am	Delete
2	ktm	ktm	Economic	2019-09-09	Ac-12	7:00	7:30am	Delete
3	ktm	pkp		2019-10-03	ft-32023	6:00am	7:00am	Delete

11. Feedback details

Admin can view all the feedback provided by the user regarding the system.

ADMIN DASHBOARD

Logout



Anjila Subedi

Add flight

Flight details

Booking details

Feedback

> All Feedback Details

SN	Name	Email	Date	Message	ACTION
1	anjila subedi	anjilasubedi95@gmail.com	2019-09-19	afnfnnggmh	Delete
2	Nischal Tripathi	nischal@gmail.com	2019-09-20	hellol adfsl dnf gfl fghth hfl	Delete
3	Nischal Tripathi	nischal@gmail.com	2019-09-20	hellol adfsl dnf gfl fghth hfl	Delete
4	Nischal	anjilasubedi95@gmail.com	2019-09-25	dfggh	Delete
5	Nischal	anjilasubedi95@gmail.com	2019-09-25	dfggh	Delete
6	Nischal	nischal@gmail.com	2019-09-03	asdfghjk	Delete
7	anjila	anjilasubedi95@gmail.com	2019-09-11	dfghjkljhgfdcx	Delete
8	anjila subedi	anjilasubedi95@gmail.com	2019-09-10	ads fgdfl dgdged	Delete