

AI-Powered YouTube Script & Thumbnail Generator – Task 1 (Future Interns)

Topic

How to Make Money with AI as a Beginner (Step-by-Step)






Prompt Chain

Prompt 1: Generate Catchy Titles

"Give me 5 catchy YouTube video titles on the topic 'How to Make Money with AI as a Beginner (Step-by-Step)'.

Make them short, clickworthy, and SEO-friendly."

Prompt 1 Output – Catchy YouTube Titles

1.  "Make Money with AI in 2025 – Beginner's Step-by-Step Guide!"
2.  "5 Easy Ways to Earn Online Using AI Tools (For Beginners)"
3.  "Start Making Money with AI Today – No Experience Needed!"
4.  "AI Side Hustles You Can Start Right Now (2025 Edition)"
5.  "Turn AI Tools into Cash – Step-by-Step for Complete Beginners"

Prompt 2: Generate Full Video Script

"Write a detailed YouTube video script (1000–1200 words) on the topic 'How to Make Money with AI as a Beginner (Step-by-Step)'.

Use a friendly, motivational tone.

Include:

- Hook (first 10 seconds)
- Introduction
- Step-by-step explanation (with 4–5 methods)
- Call-to-action (like, subscribe, comment)."

Prompt 2 Output – Full YouTube Script

Title: *How to Make Money with AI as a Beginner (Step-by-Step)*

[HOOK – First 10 Seconds]

(Energetic tone)

"Imagine earning money while AI does most of the work for you — no coding, no big investment, just smart tools! In this video, I'll show you **how to make money using AI step by step**, even if you're a complete beginner. So grab your cup of coffee, and let's unlock your first AI income stream!"

[INTRODUCTION]

Hey everyone! Welcome back to the channel 🙌

If you're new here, I'm [Your Name], and today we're diving into something super exciting — **how you can start making money online using AI tools** in 2025.

The AI revolution is creating new jobs and income sources faster than ever before. You don't need to be a tech expert — all you need is a smartphone, a bit of creativity, and the right tools.

By the end of this video, you'll know **4 simple ways beginners are using AI to earn money**, and how you can get started *today* for free.

So make sure you watch till the end, because I'll also share a bonus tip to help you 5x your results using a single AI trick!

[STEP-BY-STEP METHODS]

Step 1: AI Freelancing – Let AI Do the Work, You Get Paid

One of the easiest ways to start earning with AI is **freelancing with AI tools**.

Websites like **Fiverr**, **Upwork**, and **Freelancer** are filled with clients who need quick tasks — like writing blog posts, editing images, or creating short videos.

But here's the secret:


You can use **ChatGPT**, **Jasper**, or **Writesonic** to generate content in minutes.

For example:

- Offer “Blog Writing using AI” services.
- Use ChatGPT to write the article.
- Polish it a bit, and deliver it to the client.

The client is happy, and you get paid!

Most beginners start earning **\$10–\$50 per project**, and with consistency, it can grow to hundreds per week.

 *Pro Tip:* Create a Fiverr gig titled “I will write SEO-friendly articles using AI tools.” It's catchy, ranks well, and shows clients you're efficient.

Step 2: Create & Sell AI Art or Thumbnails

Do you love designing? Then AI can become your digital art partner!

You can use tools like **Canva AI**, **DALL·E**, or **Bing Image Creator** to generate stunning designs — from YouTube thumbnails to T-shirt prints.

Here's what you can do:

- Use AI to generate 5–10 designs in your niche (e.g., motivational quotes, anime, gaming).
- Upload them to **Redbubble**, **TeeSpring**, or **Etsy**.
- Every time someone buys your design, you earn money — even while you sleep!

It's a passive income model, meaning once it's uploaded, it keeps generating sales.

💡 *Pro Tip:* Always add your unique touch — change colors, add text, or mix styles so your work stands out.

Step 3: Start a YouTube Automation Channel Using AI

This one's hot in 2025 🔥

AI can literally help you **run a YouTube channel without showing your face**.

Here's how:

1. Use **ChatGPT** to write your video script.
2. Use **ElevenLabs** or **InVideo AI** to generate realistic AI voiceovers.
3. Use **Pexels videos** or **InVideo stock clips** for visuals.
4. Combine them to make full-length YouTube videos!

There are channels making **\$500–\$2000/month** just from AI-automated videos in niches like:

- Motivational content
- Tech tutorials
- Finance tips

💡 *Pro Tip:* Upload 2–3 videos per week. YouTube loves consistency — and once monetized, it can become a steady income stream.

Step 4: Sell AI-Powered Chatbots or Automation Services

This one is for people who love experimenting.

Platforms like **ManyChat**, **n8n**, and **Flowise** let you build simple chatbots — and you can sell them to small businesses.

Example:

A bakery or gym might want an **AI chatbot** that replies to customer questions.

You can create it using a no-code tool, charge \$50–\$200 for setup, and another small fee for monthly maintenance.

💡 *Pro Tip:* Start with your local businesses — restaurants, salons, or gyms — they're easier to approach and often pay in cash or UPI.

🌐 **Step 5 (Bonus): Affiliate Marketing with AI Tools**

Affiliate marketing means promoting other people's products and earning a commission when someone buys through your link.

Now, combine that with AI:

- Use **ChatGPT** or **Notion AI** to write reviews or tutorials.
- Promote AI tools like **Grammarly**, **Writesonic**, or **Pictory** using your referral links.
- Share your content on YouTube, Medium, or Instagram.

You can earn commissions every time someone subscribes through your link — simple and passive!

💡 *Pro Tip:* Always pick tools that solve a real problem — content creators and students love AI productivity tools.

🌟 **[CONCLUSION + CALL TO ACTION]**

And there you have it — **5 powerful ways to make money using AI as a beginner:**

1. Freelancing with AI tools
2. Selling AI art and designs
3. Starting YouTube automation
4. Selling chatbots
5. Affiliate marketing

Remember, AI won't make you rich overnight.

But if you combine consistency + creativity + curiosity — success is guaranteed!



So which method are you going to try first?

Comment below 📌 — I'd love to hear your plan!

If you found this helpful, don't forget to **like the video**, **subscribe to the channel**, and **share it with your friends** who also want to start earning online.

Thanks for watching, and I'll see you in the next video — until then, keep exploring, keep learning, and keep creating with AI! 💡✨

Prompt 3: Generate Thumbnail Concept

| "Suggest a thumbnail concept for this video — include:

1. Text for thumbnail (max 5 words, big & bold)
2. Visual elements idea (e.g., AI robot with money, laptop, dollar signs, beginner vibe).

Also, write an AI image prompt I can use in Canva or Bing Image Creator to generate it."



Prompt 3 Output – Thumbnail Concept



Thumbnail Text (max 5 words)



"Make Money with AI!"

(Use bold, uppercase, high-contrast text — white or yellow on a dark tech-style background.)



Visual Elements Idea

- A futuristic **AI robot** holding **cash or gold coins** 💰
- A **laptop screen** showing upward graphs or "earnings dashboard"
- Glowing **AI circuit background** (blue/purple tones for tech vibe)
- Text positioned on the right, visuals on the left
- Add a "Beginner Friendly" tag in a bright corner (green or orange box)

Layout Tip:

In **Canva**, use a split layout — left side robot + visuals, right side text + expression of surprise or excitement (can even use a cartoon-style human).



AI Image Prompt (for Canva / Bing Image Creator / DALL·E 3)

"A futuristic AI robot sitting at a laptop surrounded by glowing digital screens showing dollar signs and graphs, with floating money and coins around, cinematic lighting, vibrant neon blue and gold color theme, ultra-realistic, 16:9 ratio."

*(This prompt works great on Bing Image Creator or DALL·E — select **horizontal orientation** for YouTube thumbnails.)*

YouTube Script (800–1500 words)

Title: *How to Make Money with AI as a Beginner (Step-by-Step)*



[HOOK – First 10 Seconds]

(Energetic tone)

"Imagine earning money while AI does most of the work for you — no coding, no big investment, just smart tools! In this video, I'll show you **how to make money using AI step by step**, even if you're a complete beginner. So grab your cup of coffee, and let's unlock your first AI income stream!"



[INTRODUCTION]

Hey everyone! Welcome back to the channel 🙌

If you're new here, I'm [Your Name], and today we're diving into something super exciting — **how you can start making money online using AI tools** in 2025.

The AI revolution is creating new jobs and income sources faster than ever before. You don't need to be a tech expert — all you need is a smartphone, a bit of creativity, and the right tools.

By the end of this video, you'll know **4 simple ways beginners are using AI to earn money**, and how you can get started *today* for free.

So make sure you watch till the end, because I'll also share a bonus tip to help you 5x your results using a single AI trick!

[STEP-BY-STEP METHODS]

Step 1: AI Freelancing – Let AI Do the Work, You Get Paid

One of the easiest ways to start earning with AI is **freelancing with AI tools**.

Websites like **Fiverr, Upwork, and Freelancer** are filled with clients who need quick tasks — like writing blog posts, editing images, or creating short videos.

But here's the secret:


You can use **ChatGPT, Jasper, or Writesonic** to generate content in minutes.

For example:

- Offer "Blog Writing using AI" services.
- Use ChatGPT to write the article.
- Polish it a bit, and deliver it to the client.

The client is happy, and you get paid!

Most beginners start earning **\$10–\$50 per project**, and with consistency, it can grow to hundreds per week.

 *Pro Tip:* Create a Fiverr gig titled "I will write SEO-friendly articles using AI tools." It's catchy, ranks well, and shows clients you're efficient.

Step 2: Create & Sell AI Art or Thumbnails

Do you love designing? Then AI can become your digital art partner!

You can use tools like **Canva AI, DALL·E, or Bing Image Creator** to generate stunning designs — from YouTube thumbnails to T-shirt prints.

Here's what you can do:

- Use AI to generate 5–10 designs in your niche (e.g., motivational quotes, anime, gaming).
- Upload them to **Redbubble, TeeSpring, or Etsy**.
- Every time someone buys your design, you earn money — even while you sleep!

It's a passive income model, meaning once it's uploaded, it keeps generating sales.

💡 *Pro Tip:* Always add your unique touch — change colors, add text, or mix styles so your work stands out.

Step 3: Start a YouTube Automation Channel Using AI

This one's hot in 2025 🔥

AI can literally help you **run a YouTube channel without showing your face**.

Here's how:

1. Use **ChatGPT** to write your video script.
2. Use **ElevenLabs** or **InVideo AI** to generate realistic AI voiceovers.
3. Use **Pexels videos** or **InVideo stock clips** for visuals.
4. Combine them to make full-length YouTube videos!

There are channels making **\$500–\$2000/month** just from AI-automated videos in niches like:

- Motivational content
- Tech tutorials
- Finance tips

💡 *Pro Tip:* Upload 2–3 videos per week. YouTube loves consistency — and once monetized, it can become a steady income stream.

Step 4: Sell AI-Powered Chatbots or Automation Services

This one is for people who love experimenting.

Platforms like **ManyChat**, **n8n**, and **Flowise** let you build simple chatbots — and you can sell them to small businesses.

Example:

A bakery or gym might want an **AI chatbot** that replies to customer questions.

You can create it using a no-code tool, charge \$50–\$200 for setup, and another small fee for monthly maintenance.

💡 *Pro Tip:* Start with your local businesses — restaurants, salons, or gyms — they're easier to approach and often pay in cash or UPI.

Step 5 (Bonus): Affiliate Marketing with AI Tools

Affiliate marketing means promoting other people's products and earning a commission when someone buys through your link.

Now, combine that with AI:

- Use **ChatGPT** or **Notion AI** to write reviews or tutorials.
- Promote AI tools like **Grammarly**, **Writesonic**, or **Pictory** using your referral links.
- Share your content on YouTube, Medium, or Instagram.

You can earn commissions every time someone subscribes through your link — simple and passive!

💡 *Pro Tip:* Always pick tools that solve a real problem — content creators and students love AI productivity tools.

[CONCLUSION + CALL TO ACTION]

And there you have it — **5 powerful ways to make money using AI as a beginner:**

1. Freelancing with AI tools
2. Selling AI art and designs
3. Starting YouTube automation
4. Selling chatbots
5. Affiliate marketing

Remember, AI won't make you rich overnight.

But if you combine consistency + creativity + curiosity — success is guaranteed!



So which method are you going to try first?

Comment below 📌 — I'd love to hear your plan!

If you found this helpful, don't forget to **like the video**, **subscribe to the channel**, and **share it with your friends** who also want to start earning online.

Thanks for watching, and I'll see you in the next video — until then, keep exploring, keep learning, and keep creating with AI! 💡✨

Thumbnail Concept

Thumbnail Text (max 5 words)

💰 **"Make Money with AI!"**

(Use bold, uppercase, high-contrast text — white or yellow on a dark tech-style background.)

🎨 Visual Elements Idea

- A futuristic **AI robot** holding **cash or gold coins** 💰
- A **laptop screen** showing upward graphs or "earnings dashboard"
- Glowing **AI circuit background** (blue/purple tones for tech vibe)
- Text positioned on the right, visuals on the left
- Add a "Beginner Friendly" tag in a bright corner (green or orange box)

Layout Tip:

In **Canva**, use a split layout — left side robot + visuals, right side text + expression of surprise or excitement (can even use a cartoon-style human).

🤖 AI Image Prompt (for Canva / Bing Image Creator / DALL·E 3)

"A futuristic AI robot sitting at a laptop surrounded by glowing digital screens showing dollar signs and graphs, with floating money and coins around, cinematic lighting, vibrant neon blue and gold color theme, ultra-realistic, 16:9 ratio."

(This prompt works great on Bing Image Creator or DALL·E — select **horizontal orientation** for YouTube thumbnails.)

