

The background is a complex, layered composition. It features a light blue and white color palette with various semi-transparent icons and patterns. On the left, there are vertical bars resembling a bar chart. In the center, there are faint, overlapping lines and shapes that suggest a network or data flow. On the right, there are more prominent icons, including a dollar sign (\$) and a yen sign (¥). The overall effect is one of modernity and digital finance.

WiseBucks.AI

Introducing The Team

Advisors:

- Professor Eugenio: Interim Head of Institute of Physical AI at Purdue
- Sankalp Krishnan: Quantitative Trader at Quantitative Strategies Group LLC

Team:

- Disha Maheshwari: Product Architect, ML and Operations
- Rishi Mantri: Machine Learning Engineer
- Atharva Thakur: Machine Learning Engineer
- Anuj Thakkar: Machine Learning Engineer
- Ansh Tandon: Machine Learning Engineer
- Joie Young: Front End Developer
- Vijay Vittal: Full Stack Developer
- Vraj Patel: Full Stack Developer
- Somansh Shah: Back End Developer and Operations


Affiliations: College of Engineering, Department of Computer Science, Daniel School of Business

Problems faced by retail investors:



Lack of Financial Education:

Around 66% of retail investors lack basic financial literacy



Sea of Information:

Over 76% of investors feel overwhelmed by the sheer volume of financial information



Initial Loss in Investments:

Nearly 90% of new retail investors face losses in the first year of investing

Solution: WiseBucks.AI



WiseBucks.ai assistant for financial education:

- > Informs on investment choices
- > Demystifies financial concepts
- > Offers tailored educational content




Proprietary AI models:

- > Tailored investment strategies
- > Data-driven decision-making
- > Predictive analytics opportunities & risks



Gamified reward-based investing:

- > Encourages incentivized trading
- > Leaderboard-based rewards system
- > Compete and earn points with friends



Virtual(paper) trading platform:

- > Simulates real-market experience
- > Eases transition to investing
- > Risk-free trading practice

Market Opportunity



30 million new retail investors in the last 2 years.

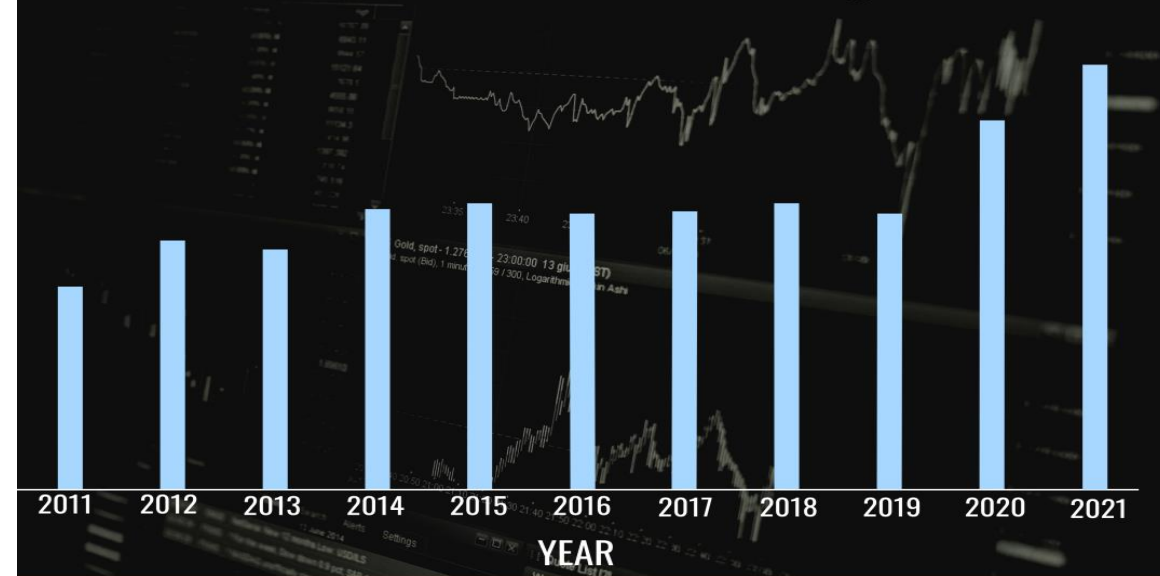


% of traded shares from retail investors **nearly doubled** from 2011 to 2021.

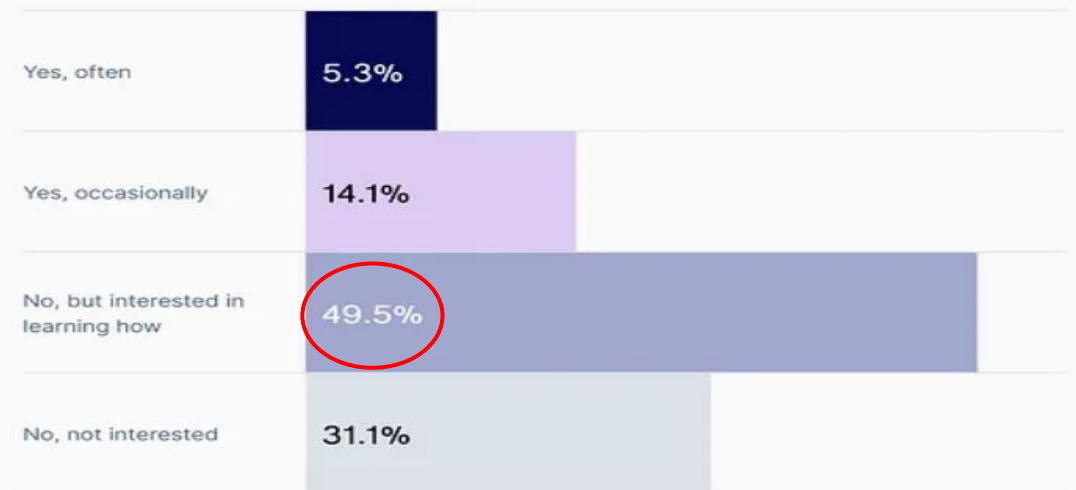


Future of retail investment space is being captured by AI tools:

Retail Investors' Portion of Total Trading Volume



Do you use AI tools to conduct investment research?



Market Gap

Market for Investment Education

Market for Retail Investing



51% of Americans need more investing education to get started

Wisebucks.AI

30+ million began their investing journey in 2020

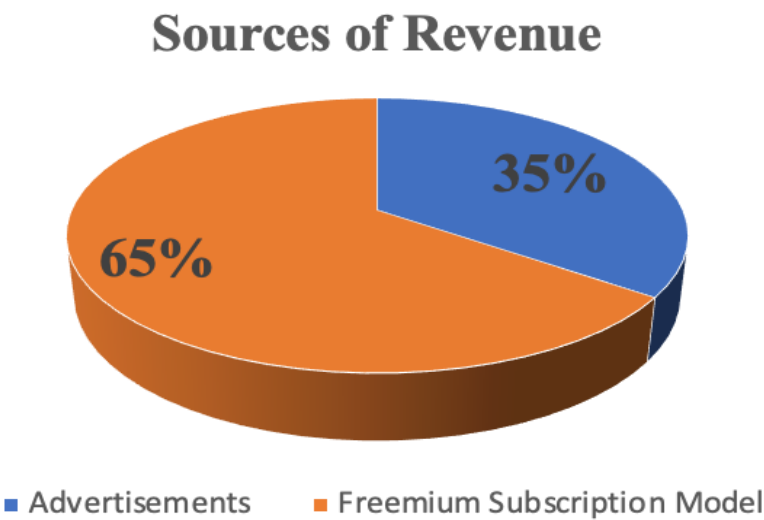
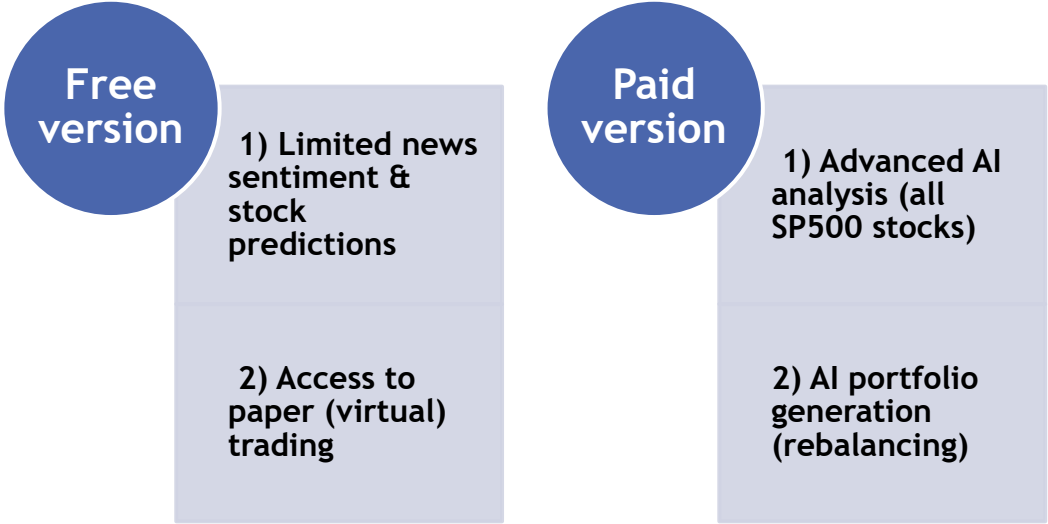
market gap

Robinhood

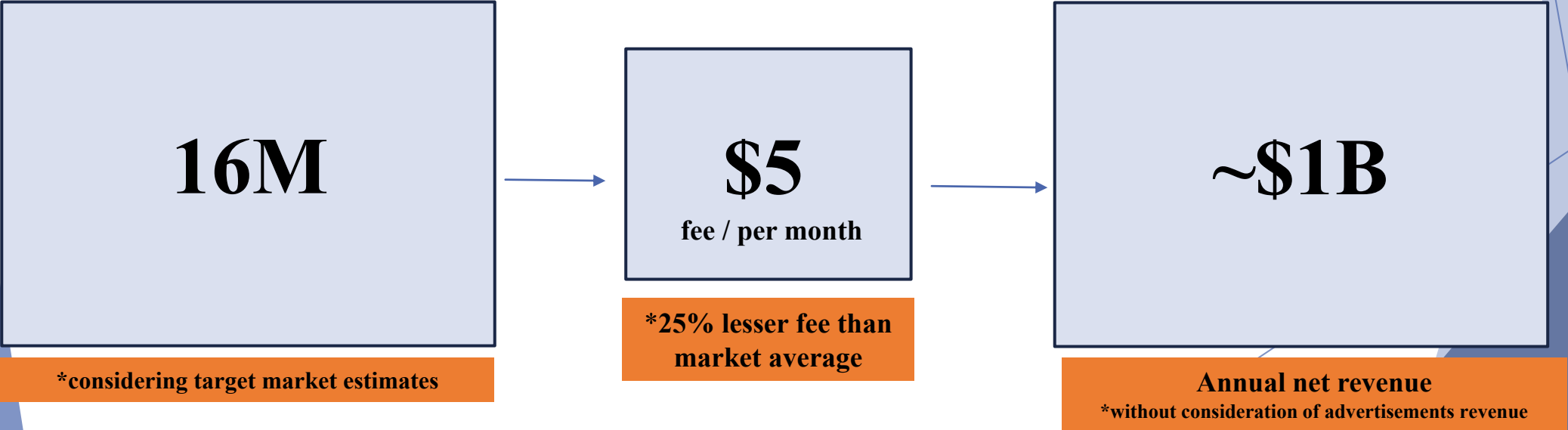


Betterment

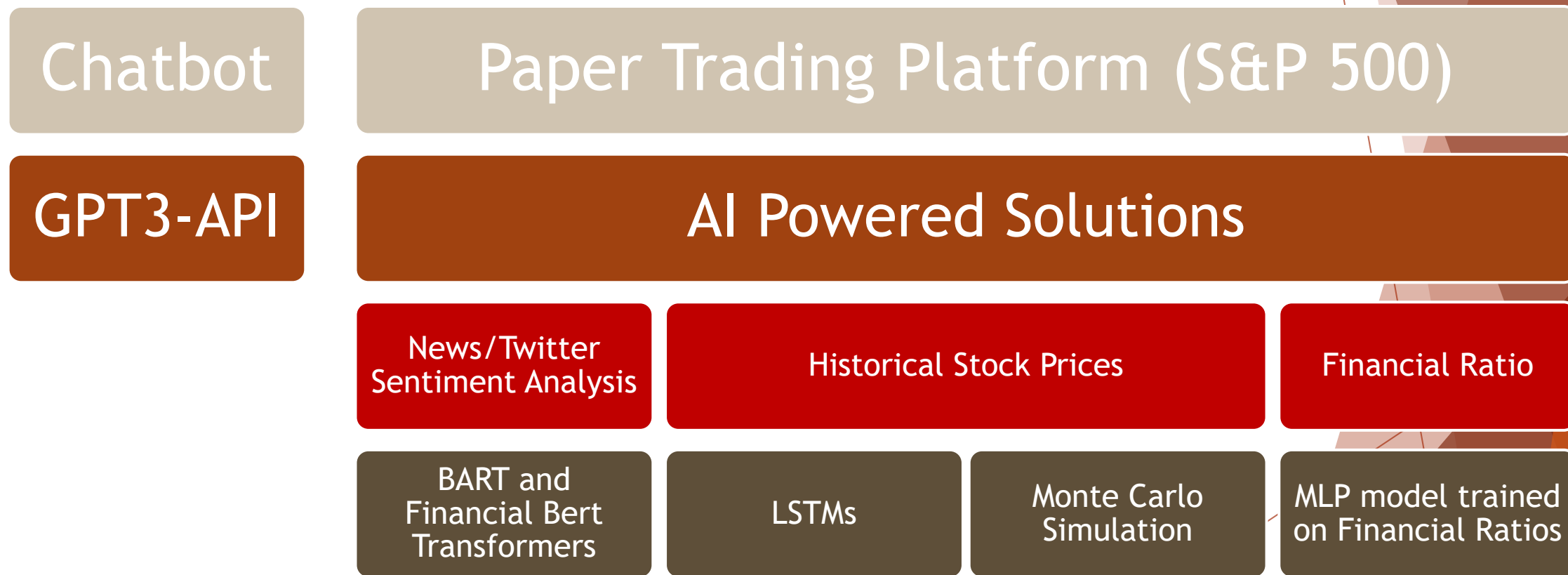
Business Model / Path to \$1B



Market Size



Our proprietary Top-Down Model of Product Architecture



WiseWealth: Front End UI

logo WISEBUCKS.AI

FEATURES

Dashboard

Investment
challenge

Paper Trading

WiseWealth

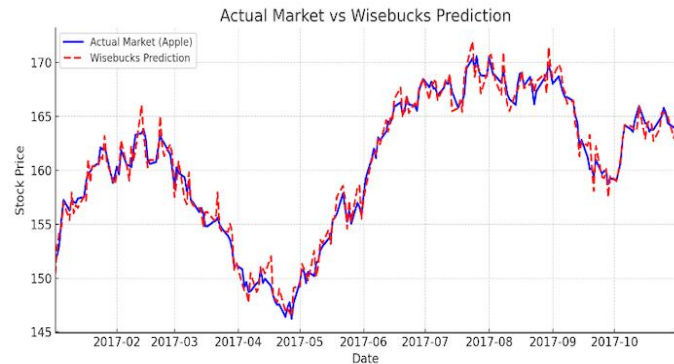
DOCUMENTATION

Tutorials

LAUNCH CHATBOT

Hello, Sally Norman

WISEWEALTH



Positive Sentiment (9.8/10)

"NVIDIA (NASDAQ: NVDA) reported a record revenue of \$18.12 billion for the third quarter, up 206% from a year ago and up 34% from the previous quarter."

Negative Sentiment (2.2/10)

"US FDA flags a new problem with Philips machines, causing shares to fall".

Positive Sentiment (7.5/10)

"GM surges after stock buyback, dividend announcement": Wall Street's top analyst calls".

Why buy AAPL for the next 3 months:

Given your current portfolio, investing in Apple Inc. (AAPL) in the upcoming quarter is promising, driven by **positive news sentiment** from its innovative product launches, strong fundamentals with a recent reported revenue of over **\$83 billion**, and a historical pattern of stock resilience. AAPL has consistently shown robust growth, with its stock price often **outperforming market expectations** and swiftly recovering from downturns, indicating a solid investment choice.

Stock Predictions:

AAPL: Sentiment 8.8/10; 💰 Q3 Rev >\$83B; historical trend ↑; Buy Signal

TSLA: Sentiment 2.2/10; 💰 Q3 Rev \$23.35B (↓ from Q2); historical trend ↓; Sell Signal.

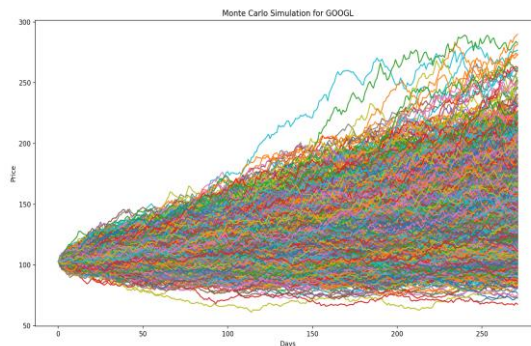
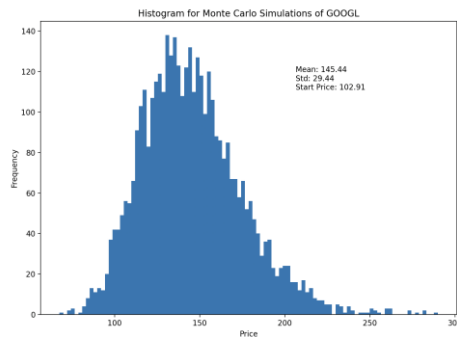
AMZN: Sentiment 4.8/10; 💰 Q3 Rev 143.1B; historical trend ↑; Buy Signal

WiseWealth: Backend AI Model Outputs

WISEWEALTH

Monte Carlo Analysis

GOOGL: 10/16/23: **Predicted Price : \$139.10**, Actual Price: \$138.44



Sentiment Analysis

0 - 100% : Negative - Positive

Multiple Factors Contributed to Alphabet's (GOOG)
Outperformance in Q3

Average sentiment: 94.89999999999999%

**Google: All Good Things Must
Come To An End (Rating
Downgrade)**

Average sentiment: 35.3%

Financial Ratios

- Fundamental Analysis (long-term).

Ticker	Price	MCap	PE	EPS	Earnings	Div_Yield	Volume	Score
AZO	2671.77	47.399B	20.33	132.25	6.505	-1	134079	322.5182
AN	133.4	5.742B	5.77	23.4	4.055	-1	513461	200.7769
AAPL	191.31	2.955T	30.94	6.14	0.198	0.51	58056328	127.5427
AMD	122.51	197.592B	1111.91	0.11	0	-1	53877246	104.7545

LSTMs

- Employed TensorFlow (Keras) trained model
- Predicted Closing price: \$134.19**

GOOG Close Price Prediction for Tomorrow

Today's Date: 11-08-2023

Close Price: 133.26

Volume: 15077400

Open Price: 132.36

High Price: 133.54

Low Price: 132.16


Predicted Close Price for 11-09-2023: 134.19

Next Steps

1) Beta testing proof of concept
(feedback loops using agile methodology)

2) Improving AI model accuracy
(cleaner & more effective datasets)

3) Building a niche community of budding retail investors (high school / college grads)



The background is a complex, abstract composition of various shades of blue. It features a collage of faint, semi-transparent icons and patterns. On the left, there are vertical bar charts and wavy lines. In the center and right, there are various financial symbols including the dollar sign (\$), yen sign (¥), and a padlock icon. There are also circular patterns, gears, and network-like diagrams. The overall effect is a modern, tech-oriented aesthetic.

Thank You