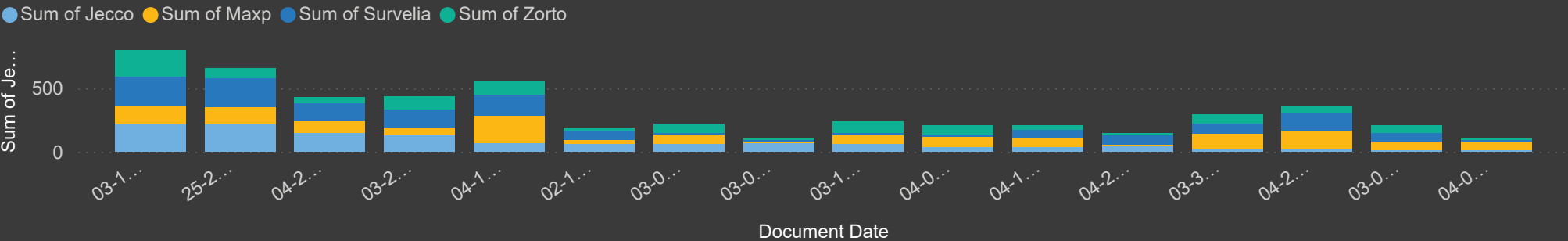


Stock Market Data Analysis

Document Date

All

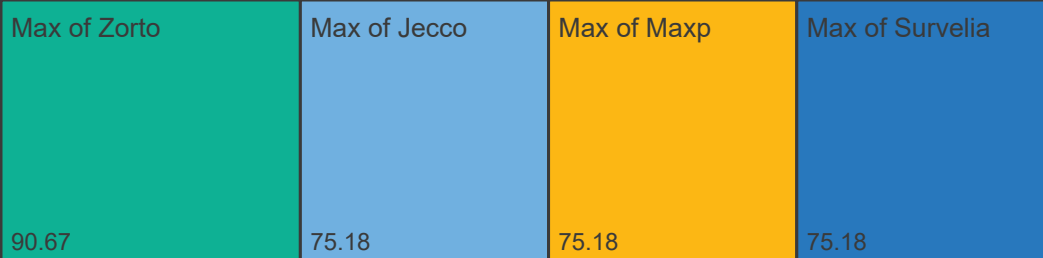
Sum of Jecco, Sum of Maxp, Sum of Survelia and Sum of Zorto by Document Date



49.48

Average of Maxp

Max of Jecco, Max of Maxp, Max of Survelia and Max of Zorto

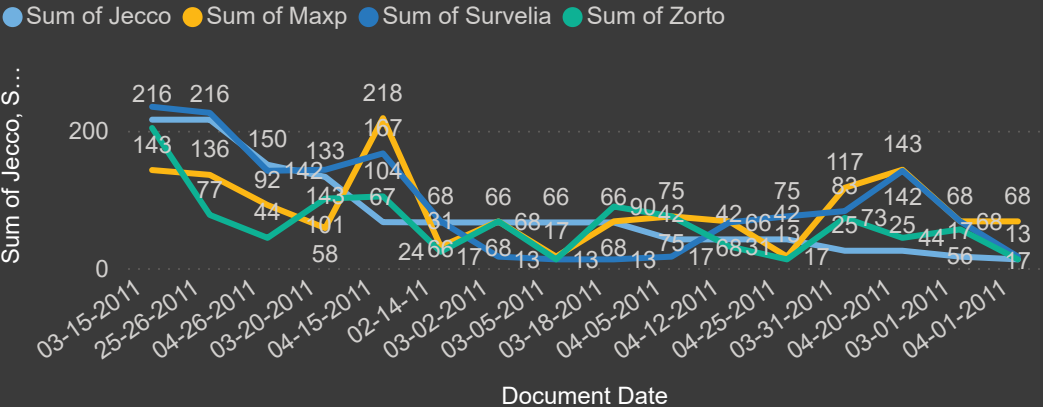


Document Date	Sum of Jecco	Sum of Maxp	Sum of Survelia	Sum of Zorto
04-15-2011	66.77	218.26	166.89	104.31
04-20-2011	25.12	143.08	141.52	43.89
04-25-2011	41.65	16.53	75.18	12.56
04-26-2011	150.36	91.71	141.52	43.89
25-26-2011	215.98	135.60	225.95	77.29
Total	499.88	605.18	751.06	281.94

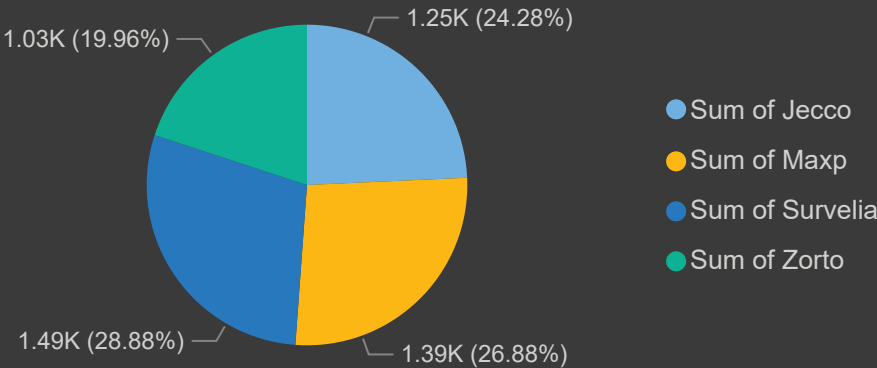
53.17

Average of Survelia

Sum of Jecco, Sum of Maxp, Sum of Survelia and Sum of Zorto by Document Date



Sum of Jecco, Sum of Maxp, Sum of Survelia and Sum of Zorto



36.74

Average of Zorto

44.69

Average of Jecco