

FILTER PANEL

Outlet Location Type
All

Outlet Size
All

Item Type
All

\$1.20M

TOTAL SALES



\$141.0

AVERAGE SALES



8523

NO OF ITEMS



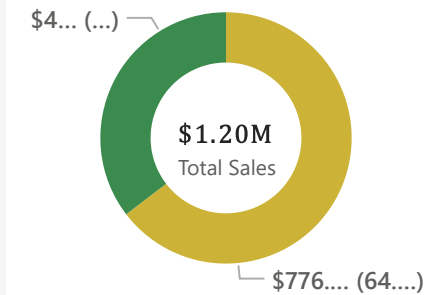
4

AVG RATING



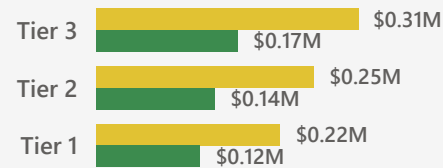
Fat Content

Low Fat Regular

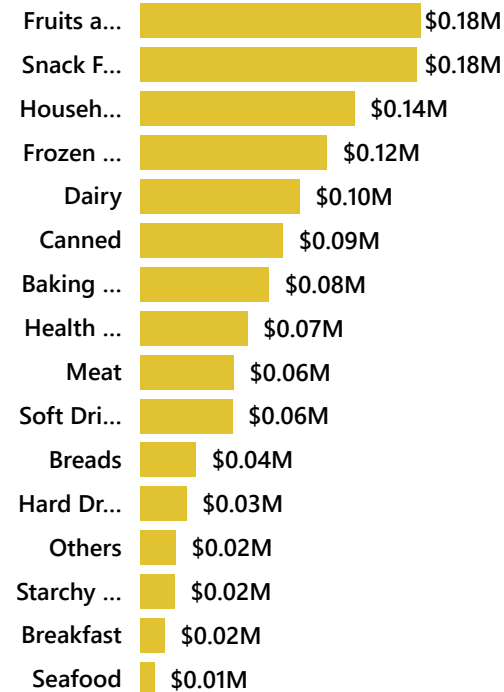


FAT BY OUTLET

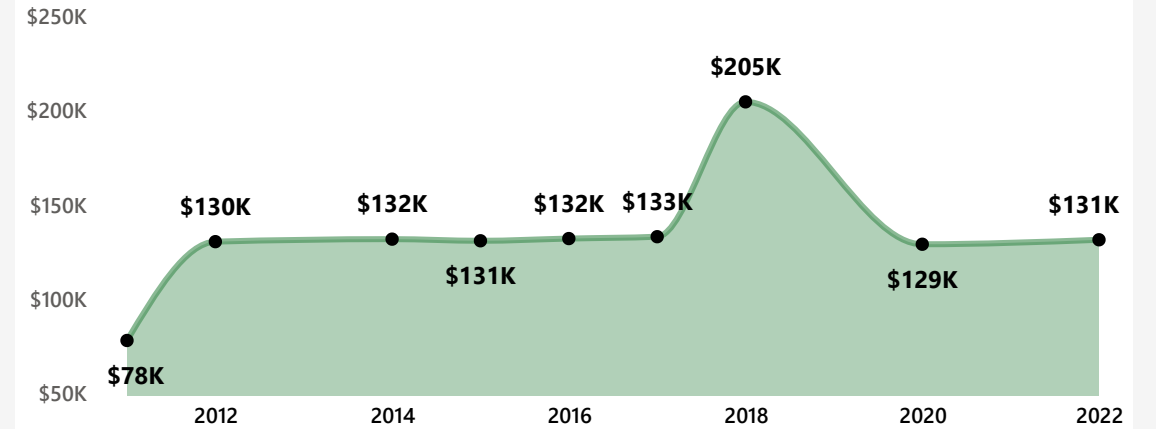
Low Fat Regular



ITEM TYPE

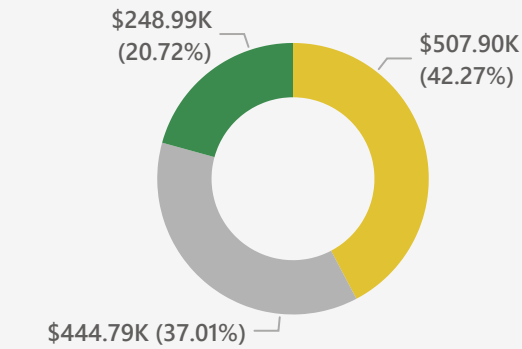


OUTLET ESTABLISHMENT

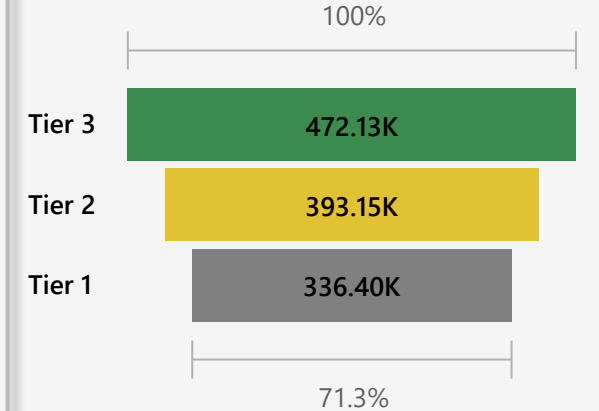


OUTLET SIZE

Medium Small High



OUTLET LOCATION



OUTLET TYPE

Outlet Type	Total Sales	Item Visibility	Avg Sales	Avg Rating	No of Items
Grocery Store	\$151.94K	0.10	\$140	4	1083
Supermarket Type1	\$787.55K	0.06	\$141	4	5577
Supermarket Type2	\$131.48K	0.06	\$142	4	928
Supermarket Type3	\$130.71K	0.06	\$140	4	935