

Credit Card Transaction Report

Revenue

112M

Trans Amount

90.1M

Total Interest

15.8M

Count

1.3M

card_category	Sum of Revenue	Sum of total_trans_amt	Sum of interest_earned
Blue	93328009	74798624	1,31,10,060.36
Silver	11245441	9234342	16,34,004.26
Gold	4987754	4115440	7,58,539.32
Platinum	2271216	1906628	3,23,258.10
Total	111832421	90055034	1,58,25,862.04

Q4

Q3

Q2

Q1

week_start_date

All

F

M

Silver

Gold

Blue

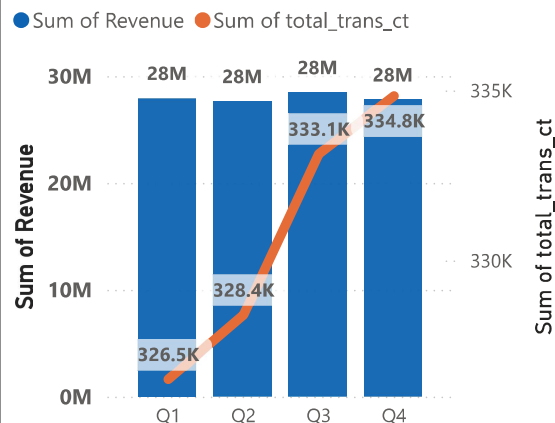
Platinum

Med

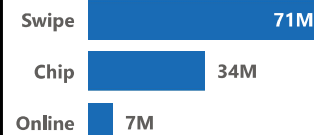
Low

High

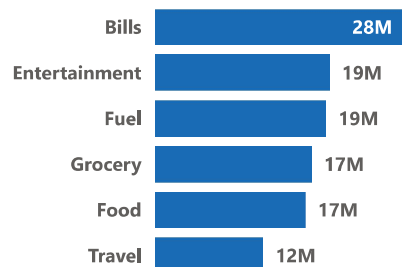
QTR Revenue and total_trans Count



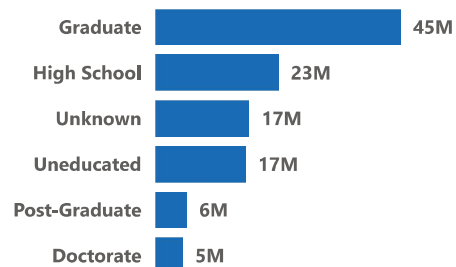
Revenue by Use Chip



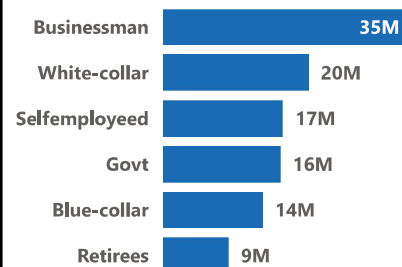
Revenue by Expenditure type



Revenue by Education



Revenue by Customer Job



Revenue by Card Category

