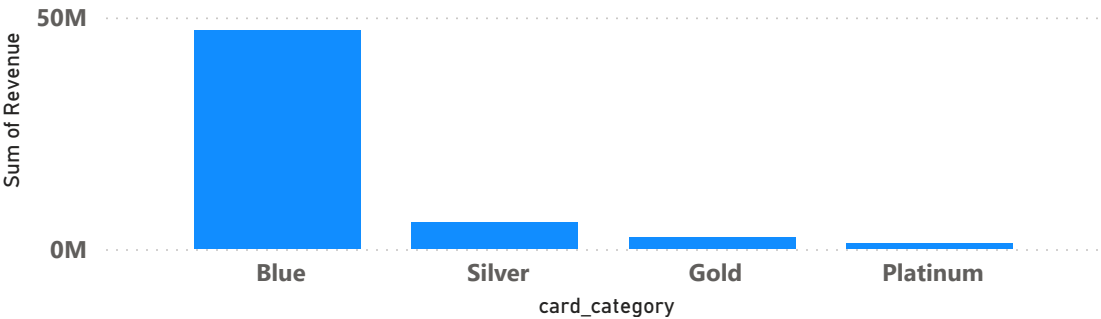
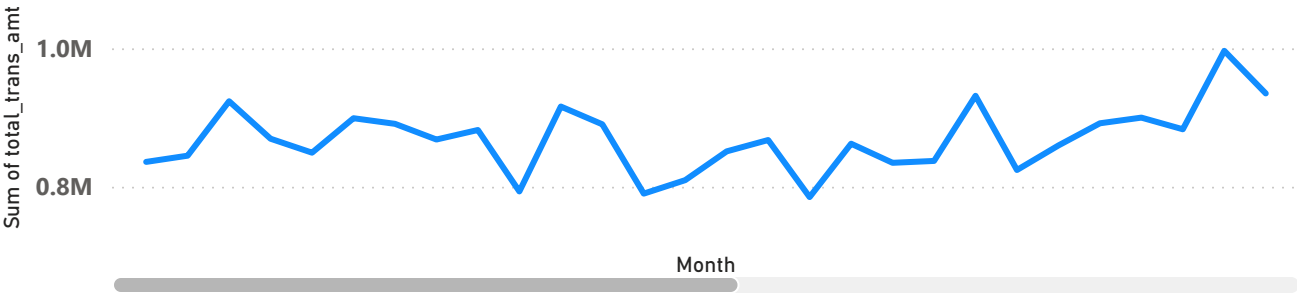


Sum of Revenue by card_category



Sum of total_trans_amt by week_num2 and Month



activation_30_days	%GT Count of activation_30_days
0	42.54%
1	57.46%
Total	100.00%

week_num2	Previous_week_Revenue	Current_week_Revenue	wow_revenue
1		1,035,629.32	
2	1035629	1,053,088.81	1.7%
3	1053089	1,148,249.80	9.0%
4	1148250	1,071,919.27	-6.6%
5	1071919	1,064,577.97	-0.7%
6	1064578	1,121,745.13	5.4%
7	1121745	1,099,909.39	-1.9%
8	1099909	1,071,542.29	-2.6%
9	1071542	1,093,501.86	2.0%
10	1093502	987,820.46	-9.7%
11	987820	1,121,280.70	14.5%
Total	933134	1,201,600.58	28.8%

delinquent_acc	Blue-collar	Businessman	Govt	Retirees	Selfemployed	White-c
1	0.85%	0.99%	1.10%	0.61%	1.66%	0
0	14.75%	17.81%	14.00%	9.16%	23.87%	14
Total	15.60%	18.80%	15.10%	9.77%	25.53%	15

Credit Card Transaction Report

Revenue

57M

Amount

46M

Total Interest

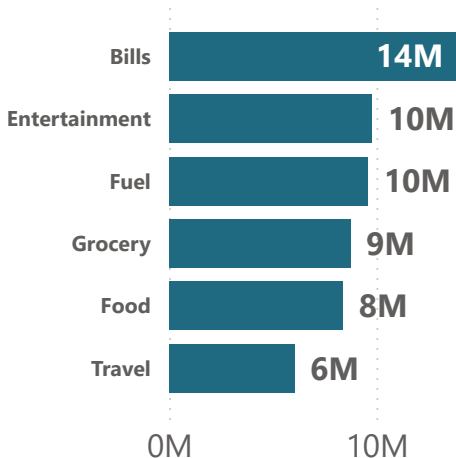
7.98...

Count

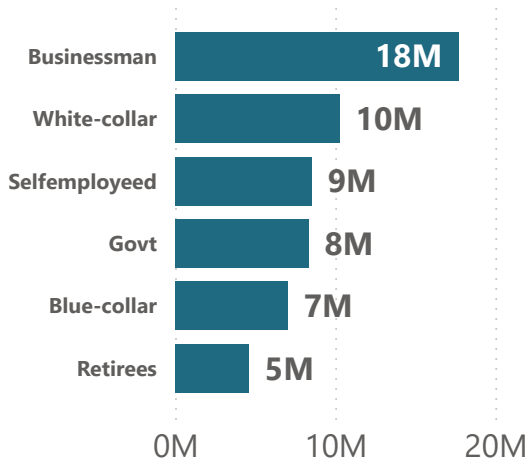
667K

card_category	Sum of Revenue	Sum of total_trans_amt	Sum of interest_earned
Blue	47188612	37840749	6,614,172.62
Silver	5659109	4647596	821,922.98
Gold	2533682	2091362	384,755.16
Platinum	1135608	953314	161,629.05
Total	56517011	45533021	7,982,479.81

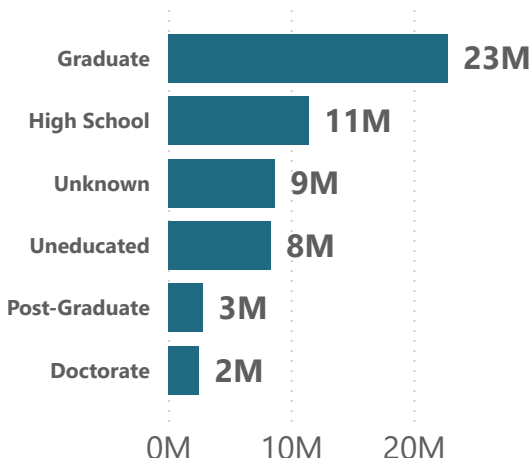
Revenue By Expenditure Type



Revenue By Job Type



Revenue By Education



week_start_date

All

F

M

Low Income

Med

High

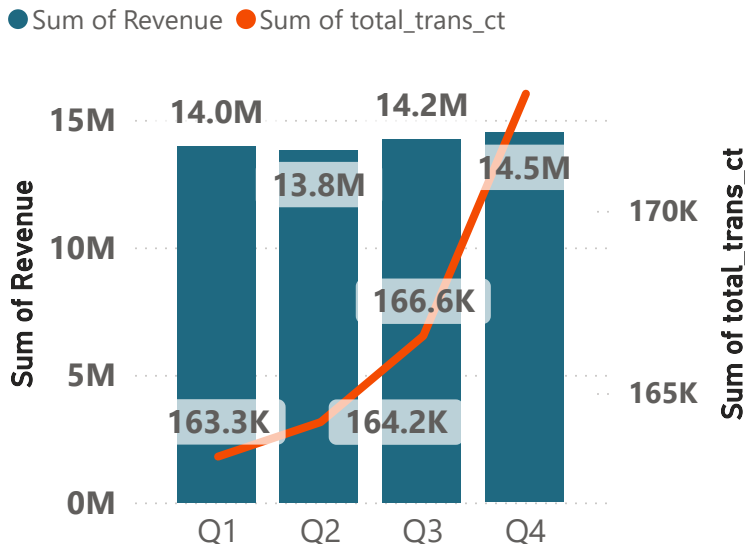
Gold

Silver

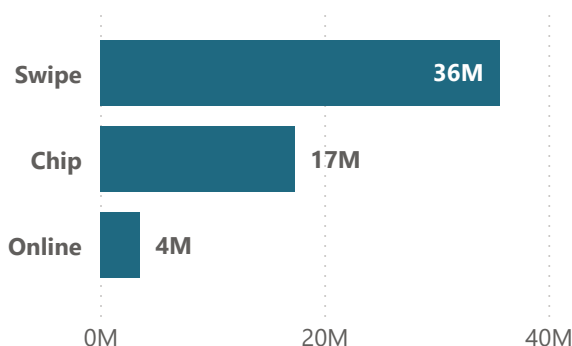
Blue

Platinum

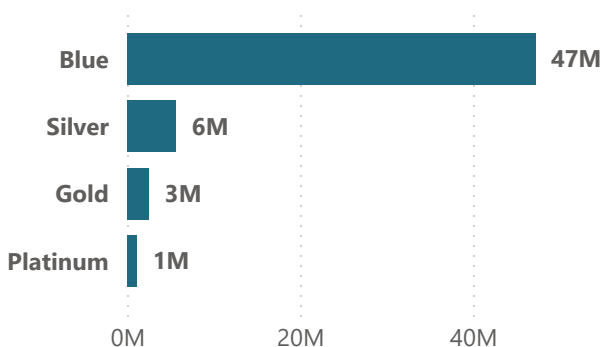
QTR Revenue and Total trans count



Revenue By Use Of Card



Revenue By Card Category



Credit Card Customer Report

Revenue

57M

Income

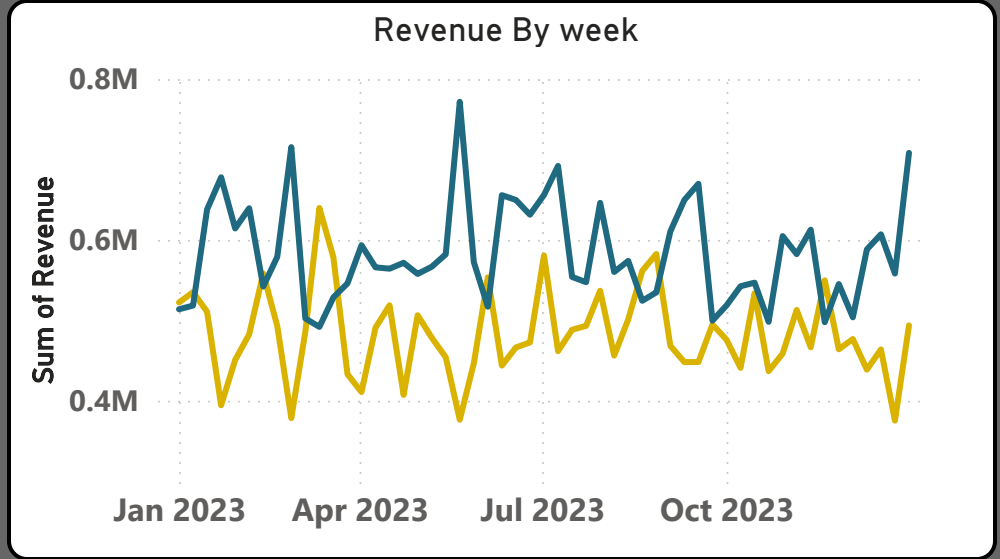
588M

Total Interest

7.98M

CSS

3.19



Q4

Q3

Q2

Q1

week_start_date

All

Low In...

Med

High

Gold

Silver

Blue

Platin...

F

M

customer_job	Sum of Revenue	Sum of total_trans_amt	Sum of income
Businessman	17697472	14538883	190350431
White-collar	10283124	8359688	105618475
Govt	8335534	6701573	90834727
Selfemployeed	8542826	6640301	77659931
Blue-collar	7040606	5602930	73516911
Retirees	4617448	3689646	49619308
Total	56517011	45533021	587599783

