

blinkit

India's last minute app



Filter Panel

Outlet Location Type

All

Outlet Size

All

Item Type

All



\$1.20M

SUM OF SALES



3.9

AVG RATING



8523

NO OF ITEMS



141

AVG SALES



Total Sales

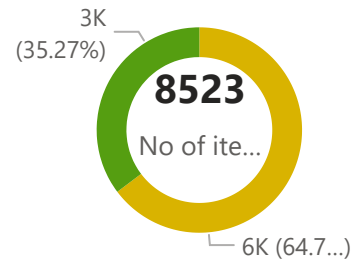
Avg Sales

No of items

Avg Rating

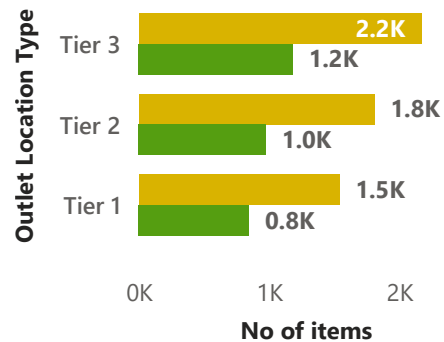
Fat Content

Low Fat Regular

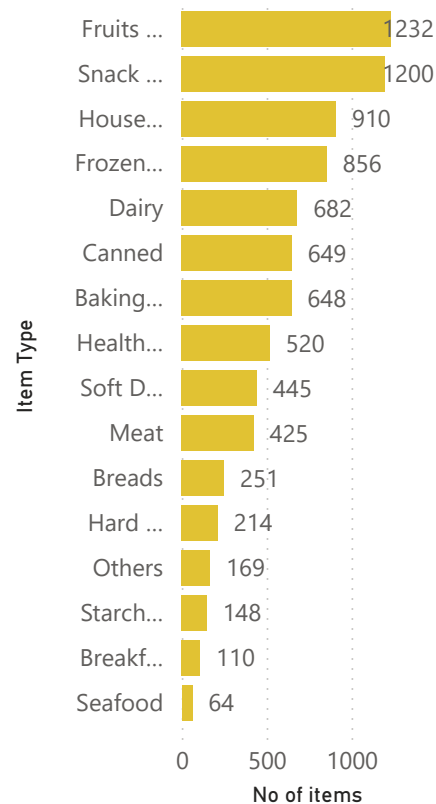


Fat Content by outlier

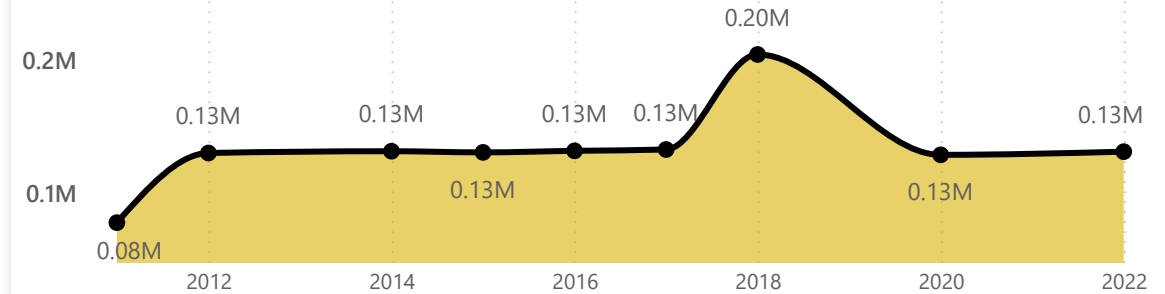
Low Fat Regular



No of items by Item Type

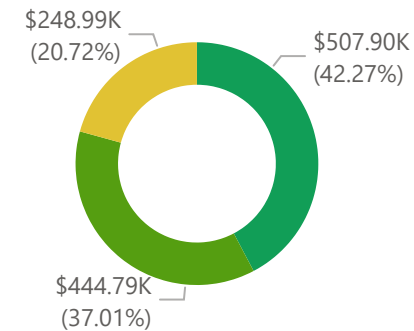


Outlet Establishment

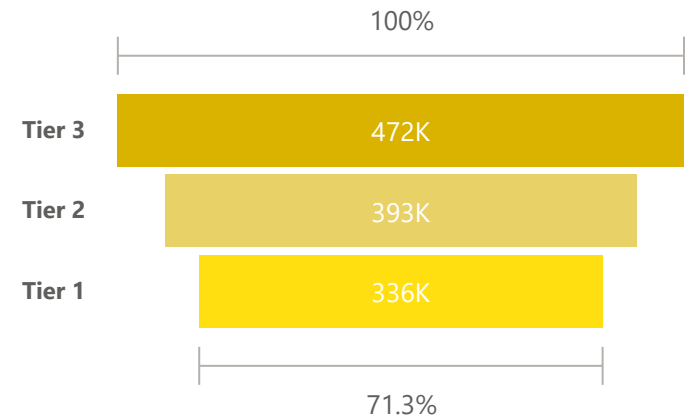


Sum of Sales by Outlet Size

Medium Small High



Total Sales by Outlet Location Type



| Outlet Type | Total Sales | Avg Rating | Avg Sales | No of items | Item Visibility |
|-------------------|-------------|------------|-----------|-------------|-----------------|
| Grocery Store | 151939.1 | 4 | 140 | 1083 | 113.57 |
| Supermarket Type1 | 787549.9 | 4 | 141 | 5577 | 338.65 |
| Supermarket Type2 | 131477.8 | 4 | 142 | 928 | 56.62 |
| Supermarket Type3 | 130714.7 | 4 | 140 | 935 | 54.80 |