

HR Analytics Dashboard

Human Resources

Research & Development

Sales

Male

Female

1024

Count of EmpID

145

Sum of Attrition Count

14.1%

Attrition Rate

37.06

Average of Age


6.30K

Average of MonthlyIncome

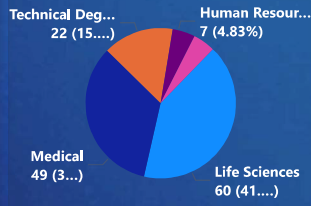
6.88

Average of YearsAtCompany

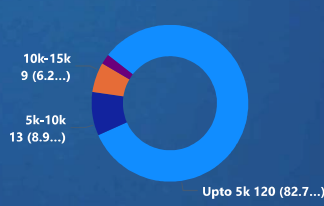
Count of EmpID by MaritalStatus



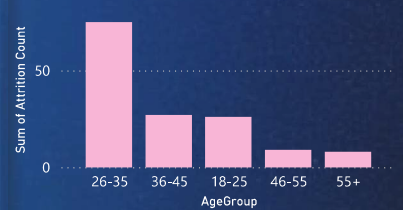
Attrition by Education



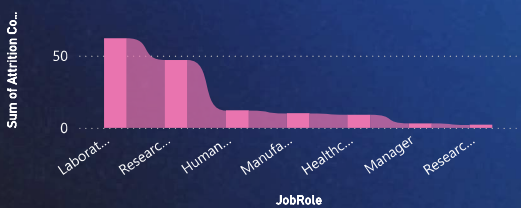
Attrition by Salary Slab



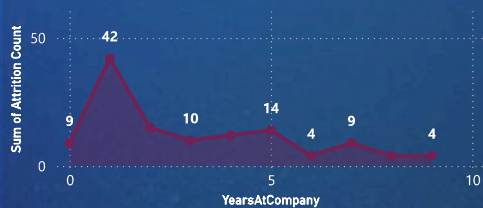
Attrition by Age Group



Attrition by Job Role



Attrition by Years at Company



JobRole	1	2	3	4	Total
Healthcare Representative	2	2	1	4	9
Human Resources	5	2	3	2	12
Laboratory Technician	20	8	21	13	62
Manager	1	1	1	0	3
Manufacturing Director	2	2	4	2	10
Total	43	26	46	30	145