



HOSPITAL EMERGENCY ROOM DASHBOARD

MONTHLY VIEW

Sep 2024

Year

2024

Month Name

Sep

Monthly View

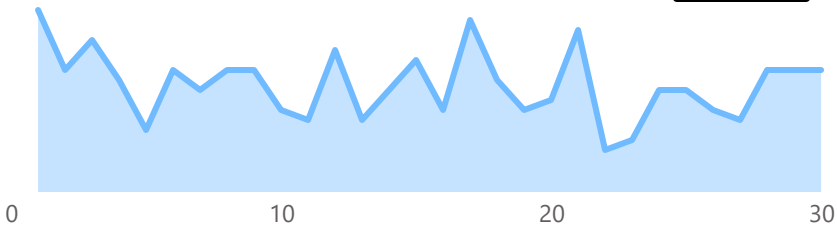

Consolidated view

Patient Details



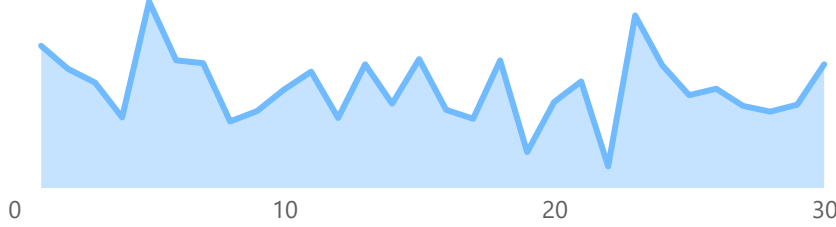
No of Patients

466



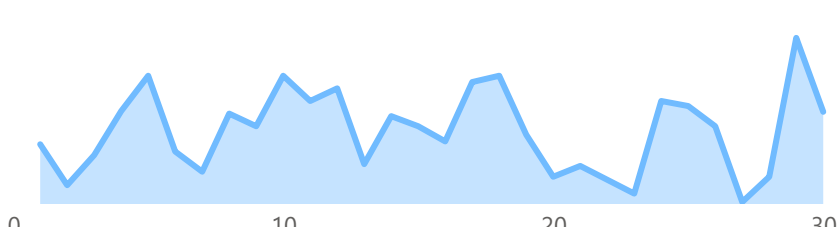
Avg Wait Time

35.1 Min



Patients Satisfaction Score

4.91



No of Patients Referred

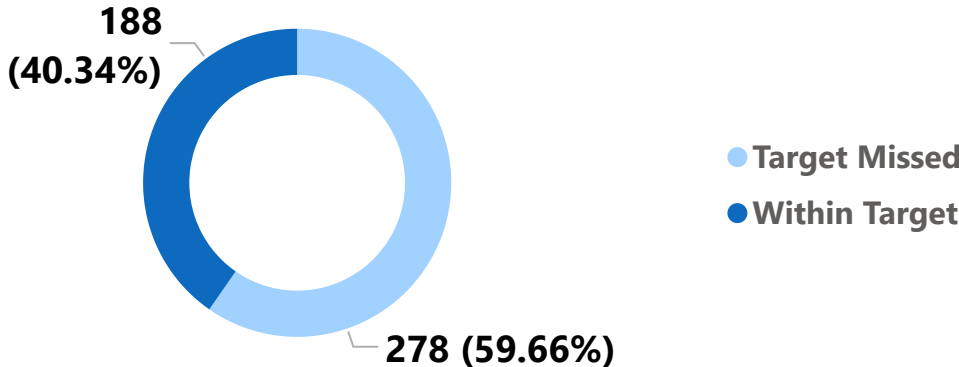
193



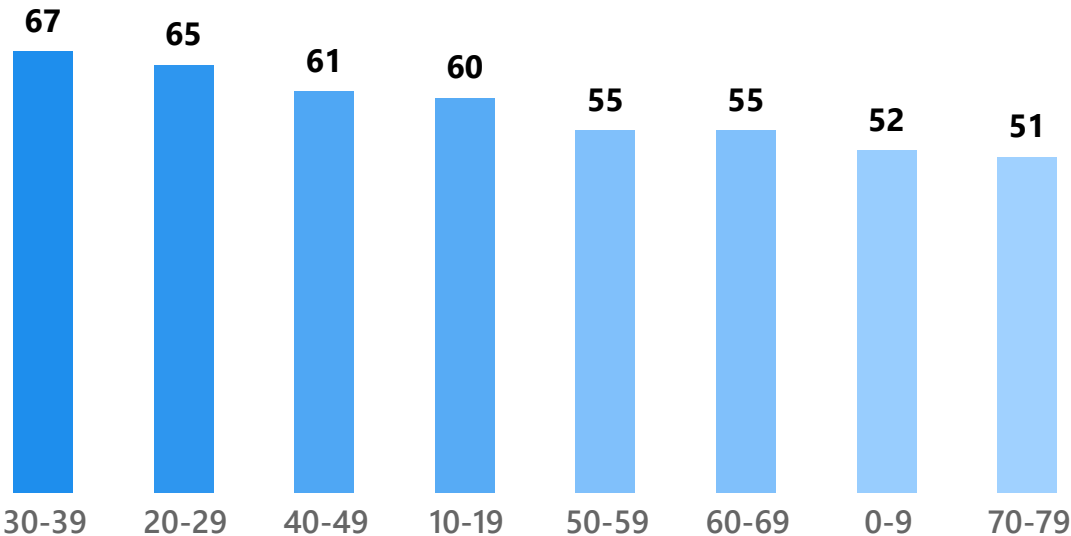
Patient Admission Status

Admission Status	Patients	% of Total	
Admitted	236	50.64%	<div></div>
Not Admitted	230	49.36%	<div></div>

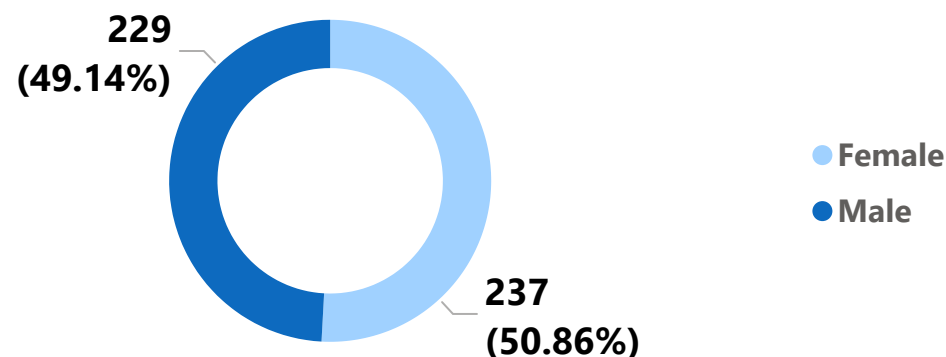
% of Patients Seen Within 30 Min



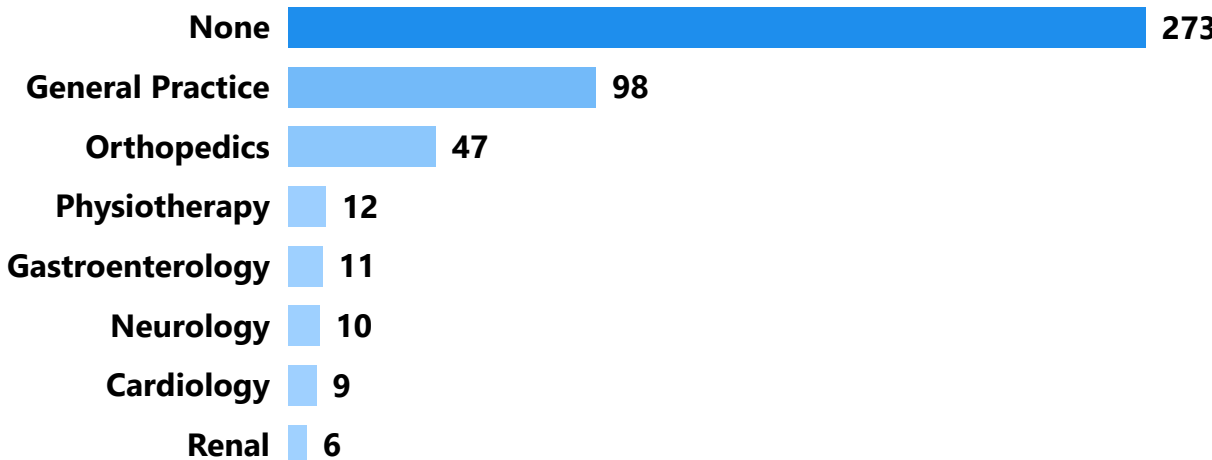
No of Patients by Age Group



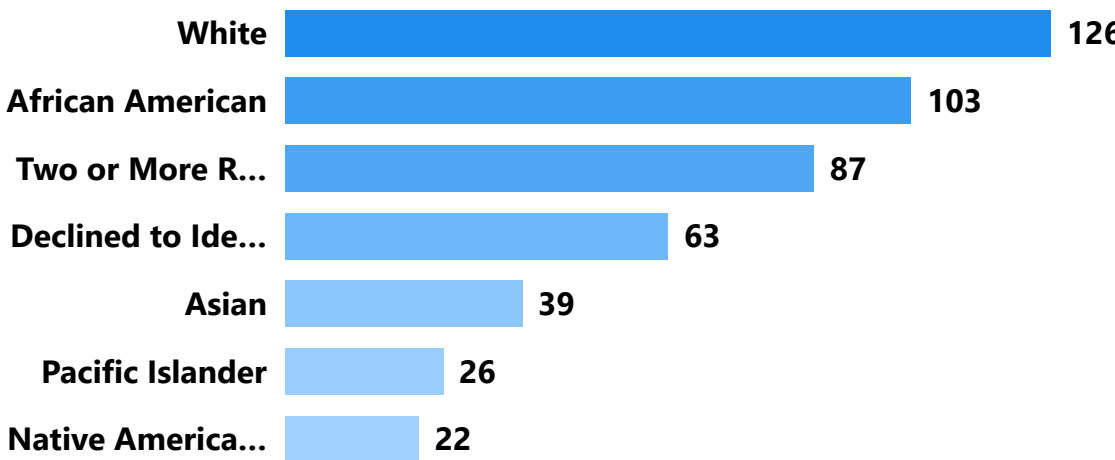
No of Patients by Gender



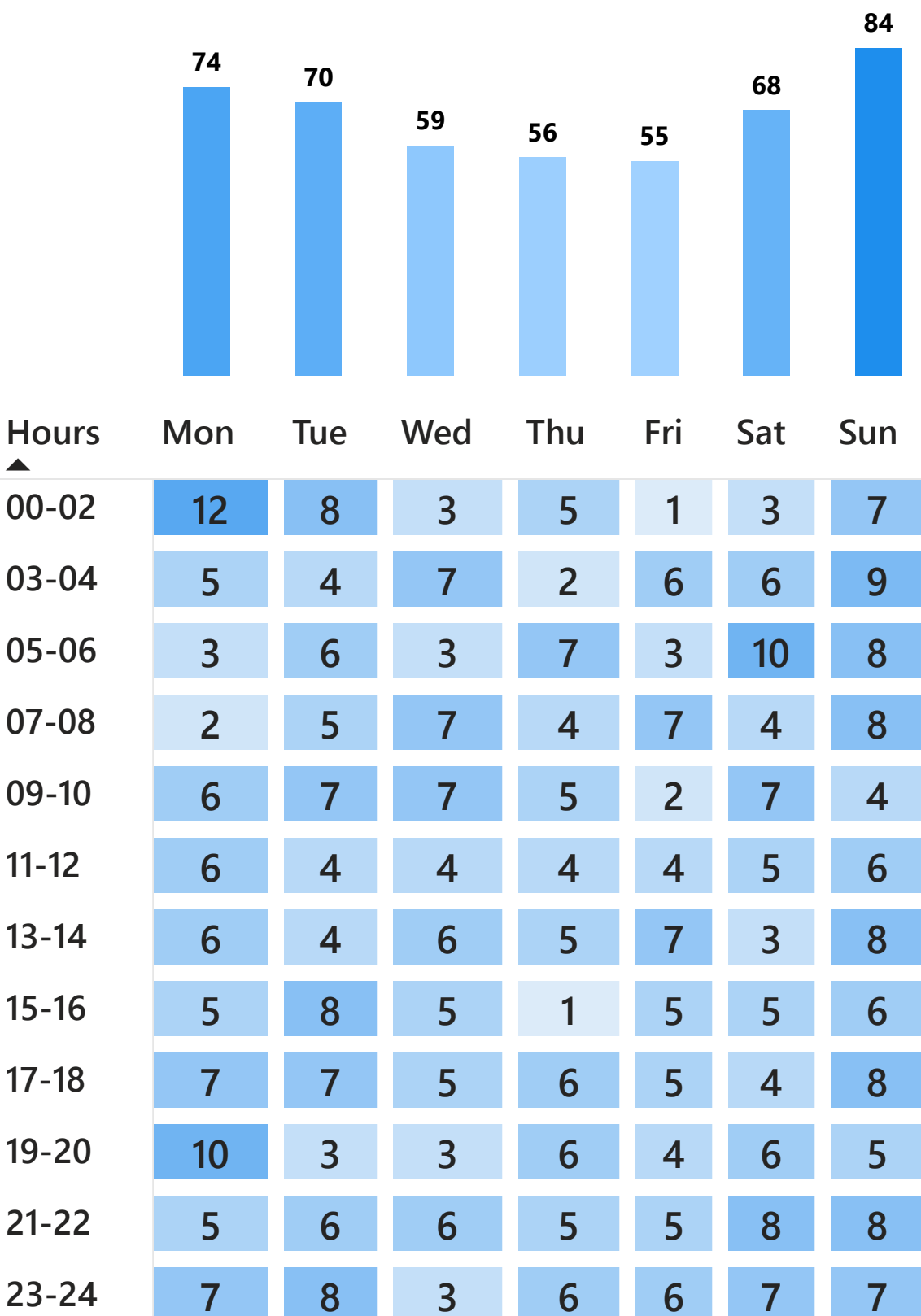
No of Patients by Department Referral



No of Patients by Patient Race



No of Patients by Day and Hour





HOSPITAL EMERGENCY ROOM DASHBOARD

CONSOLIDATED VIEW

01-04-2023

30-10-2024

Monthly View


Consolidated view

Patient Details



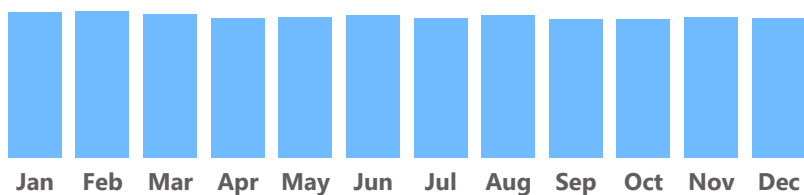
No of Patients

9216



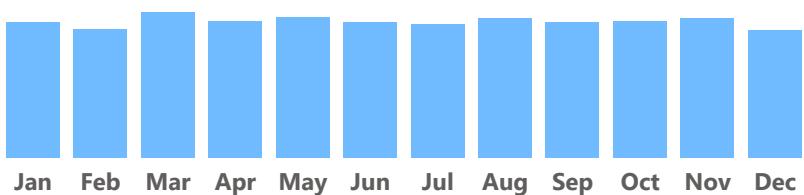
Avg Wait Time

35.3 Min



Patients Satisfaction Score

4.99



No of Patients Referred

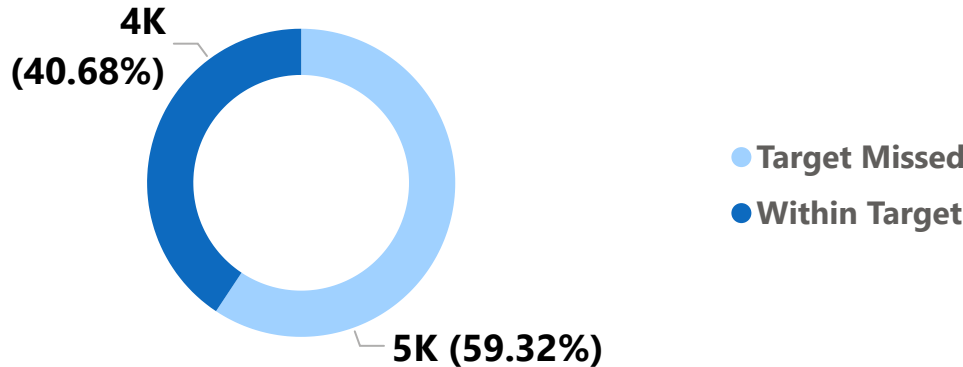
3816



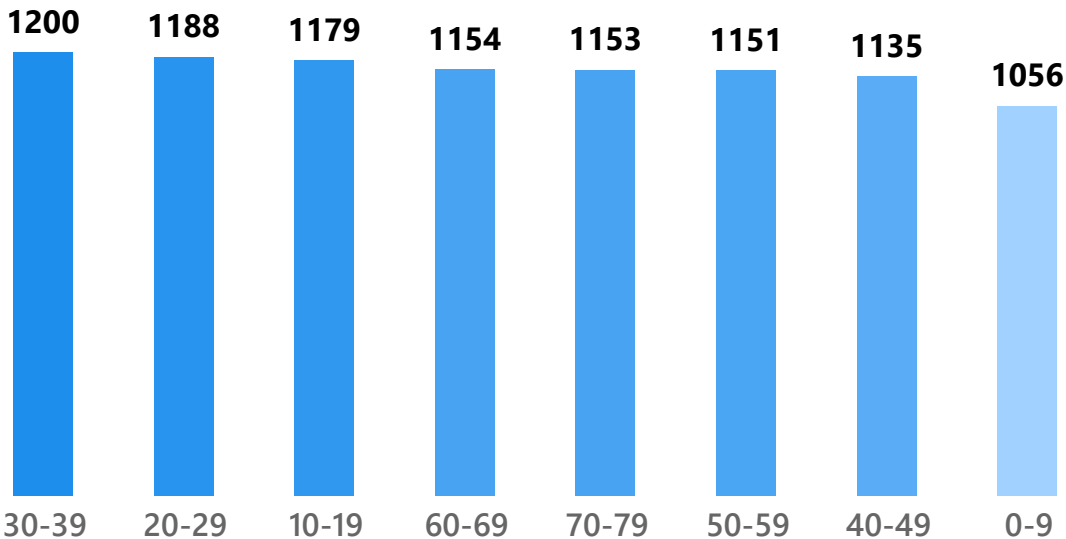
Patient Admission Status

Admission Status	Patients	% of Total	
Admitted	4612	50.04%	<div></div>
Not Admitted	4604	49.96%	<div></div>

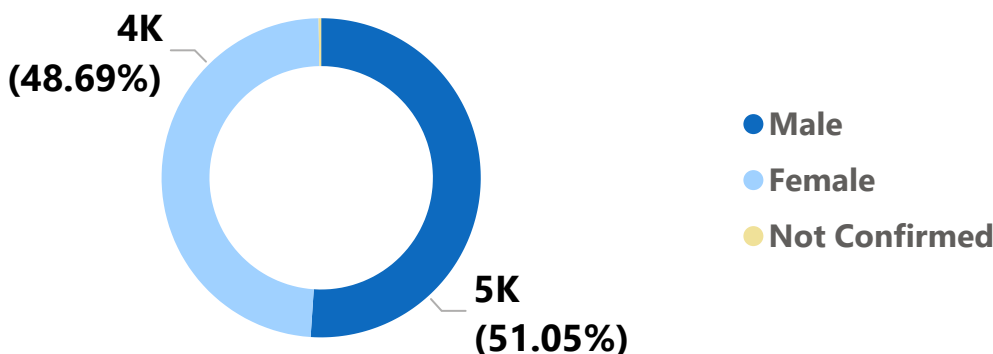
% of Patients Seen Within 30 Min



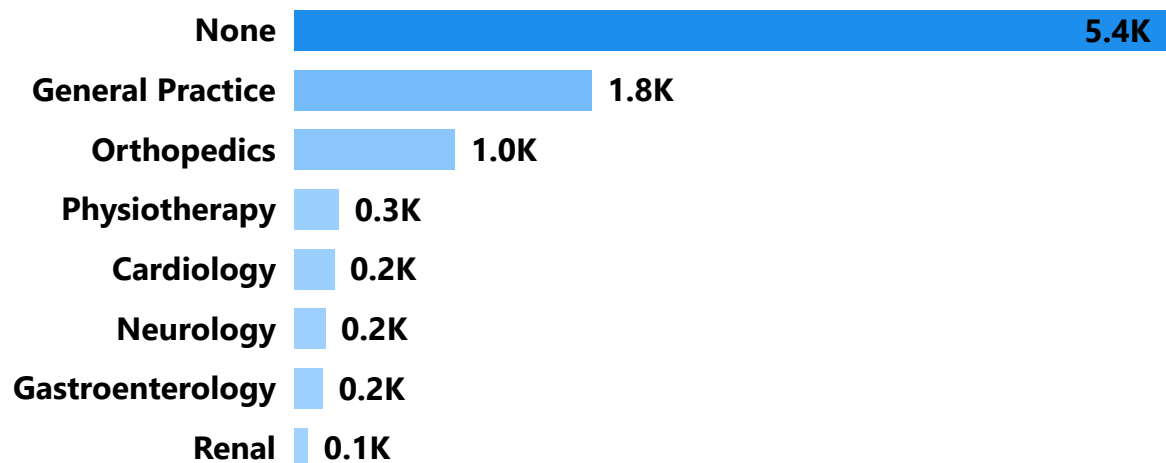
No of Patients by Age Group



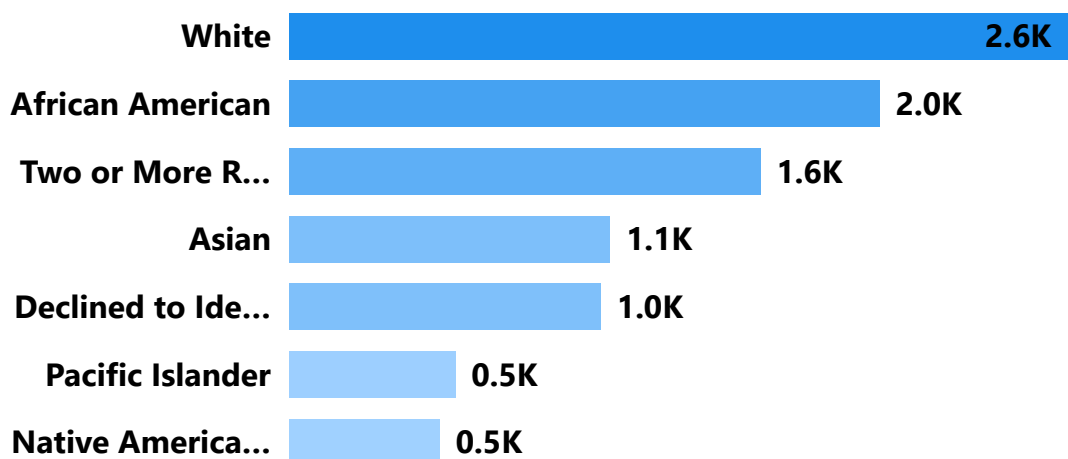
No of Patients by Gender



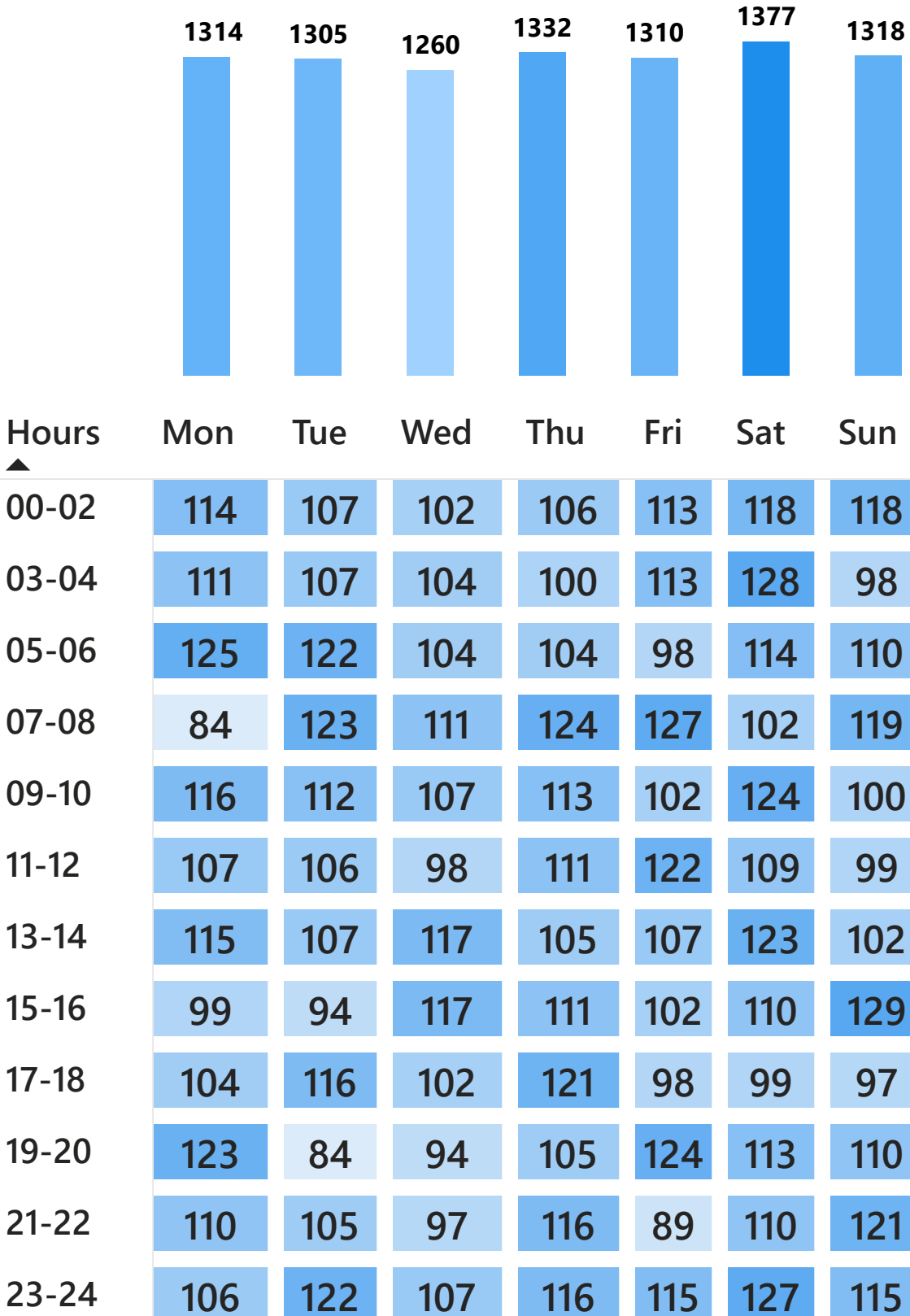
No of Patients by Department Referral



No of Patients by Patient Race



No of Patients by Day and Hour





HOSPITAL EMERGENCY ROOM DASHBOARD

01-04-2023



30-10-2024



PATIENT DETAILS

Monthly View

Consolidated view

Patient Details



Patient Id	Patient Name	Patient Gender	Patient Age	Patient Admin Date	Patient Race	Patient Waittime	Department Referral	Admission Status
100-04-3993	M St Ange	Female	29	04 April 2023	White	16	None	Not Admitted
100-17-5081	V Flicker	Male	67	14 January 2024	African American	60	None	Not Admitted
100-21-9648	W Marran	Female	39	17 January 2024	Pacific Islander	22	None	Admitted
100-34-6753	B Paulus	Male	43	13 May 2024	Pacific Islander	25	General Practice	Admitted
100-34-9587	U Lamburn	Male	20	01 April 2024	Declined to Identify	24	Neurology	Not Admitted
100-40-2709	O Cammack	Male	77	08 May 2024	White	48	None	Not Admitted
100-66-0896	I Prickett	Male	2	26 March 2024	African American	23	Orthopedics	Admitted
100-66-8222	F Mullane	Female	65	23 December 2023	Asian	17	General Practice	Not Admitted
100-67-1276	S Hallbird	Male	55	03 November 2023	White	11	Orthopedics	Admitted
100-70-0071	R Downham	Male	38	14 January 2024	African American	57	None	Not Admitted
100-72-5705	N Dudny	Female	60	19 June 2024	African American	45	None	Admitted
100-74-3943	M Hallard	Female	3	17 September 2023	White	14	None	Admitted
100-74-5636	A Warwicker	Female	47	13 August 2024	Declined to Identify	25	None	Not Admitted
100-79-0109	P Ulyatt	Female	19	27 February 2024	Pacific Islander	36	Neurology	Admitted
100-81-9769	Y Moncaster	Male	28	09 March 2024	White	59	None	Admitted
100-84-7203	K Ybarra	Female	37	13 June 2023	White	55	None	Not Admitted
101-08-8798	L Willeson	Female	72	31 July 2024	Two or More Races	48	None	Admitted
101-13-4808	V Gowdridge	Female	30	25 April 2023	Declined to Identify	30	None	Admitted
101-35-3930	W Andreotti	Female	30	24 January 2024	White	25	None	Admitted
101-35-7039	T Ganter	Male	26	08 February 2024	White	56	General Practice	Admitted
101-38-5868	J Saddington	Male	14	08 October 2024	White	20	None	Admitted
101-50-7359	D Sabey	Female	50	13 October 2023	White	56	None	Admitted
101-56-3319	M Kilduff	Female	44	08 October 2023	Asian	55	None	Admitted
101-60-5189	G Georger	Female	45	04 August 2024	White	43	None	Not Admitted
101-63-3628	P Quest	Male	38	29 July 2023	Two or More Races	53	None	Not Admitted
101-66-4553	R Odd	Female	14	30 March 2024	Two or More Races	57	General Practice	Admitted