

Sales Performance

\$11.57M

Total Sales

\$3.76M

Total Profits

9528

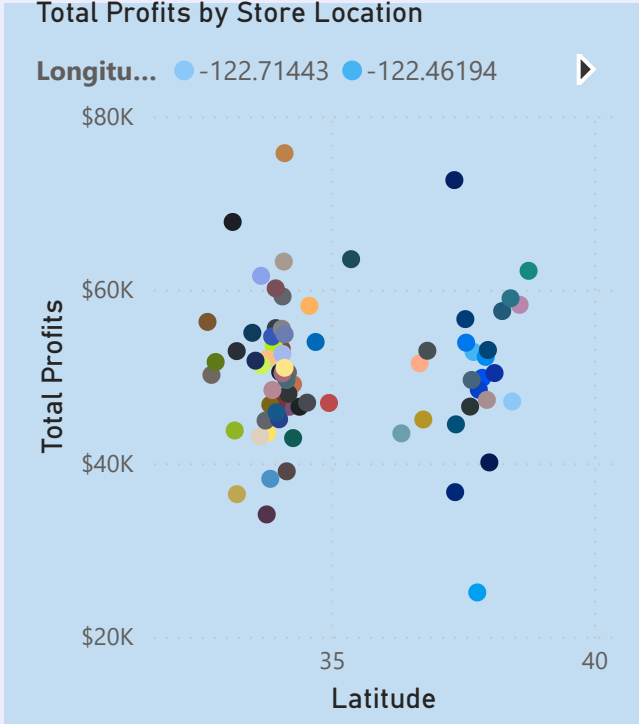
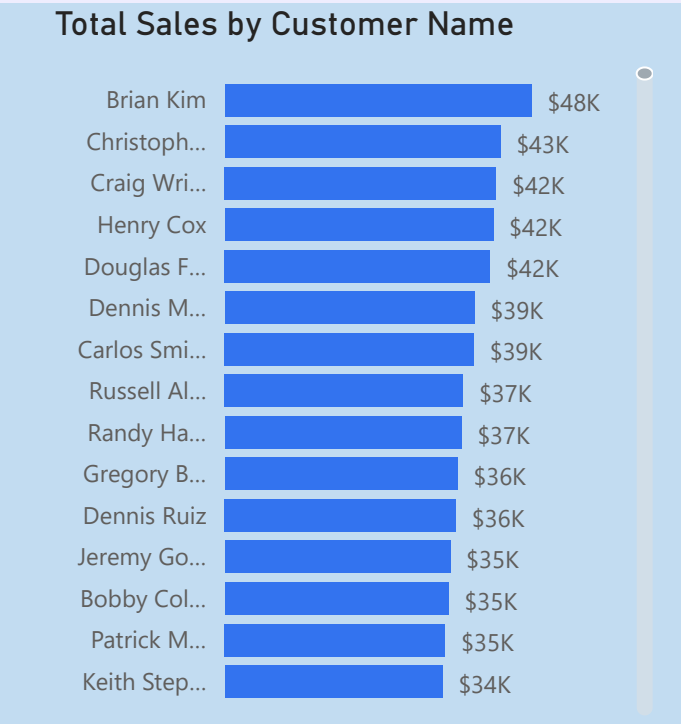
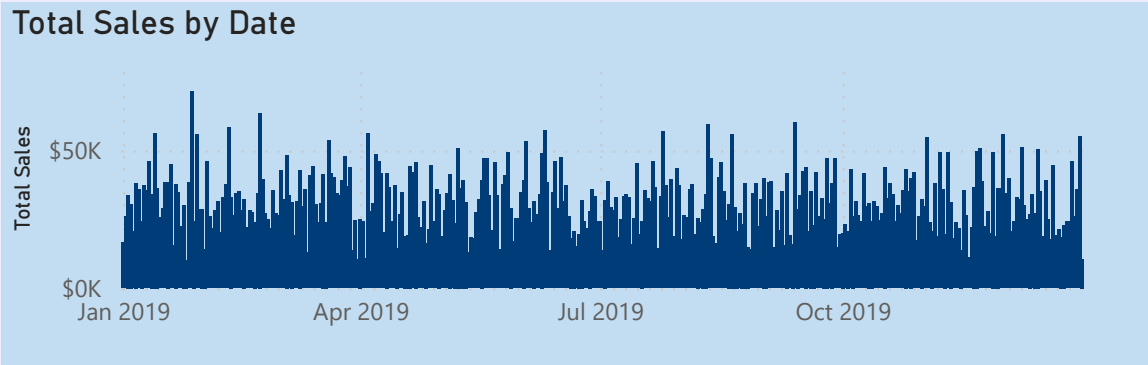
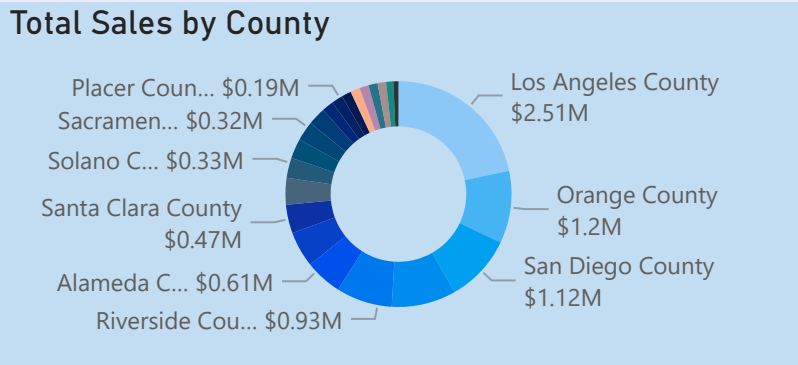
Quantity Sold

4909

Total TRansactions

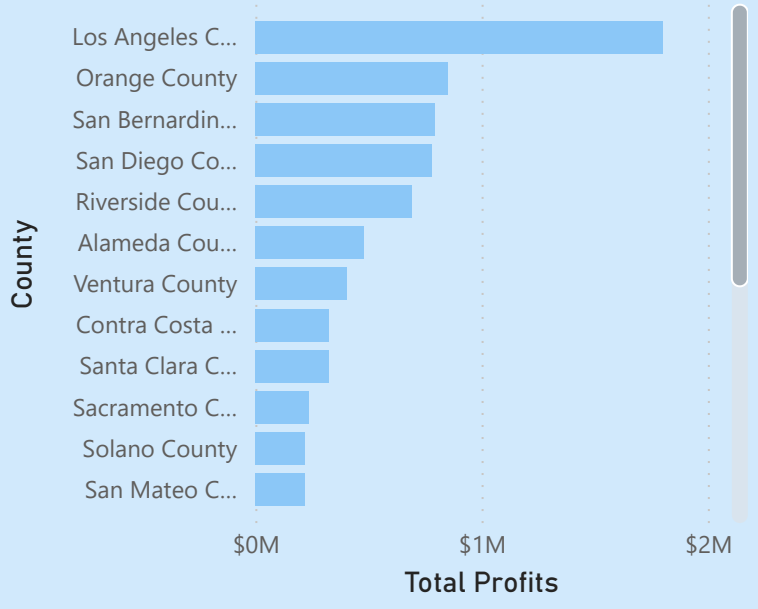
32.48%

Profit Margin



Customer Name	Total Sales	Total Costs	Total Profits	Profit Margin
Martin Berry	\$64,794	\$41,348	\$23,446	36.19%
Steven Owens	\$63,373	\$39,947	\$23,426	36.97%
Nicholas Garcia	\$60,629	\$37,485	\$23,144	38.17%
Brandon Diaz	\$66,242	\$43,445	\$22,797	34.41%
Craig Wright	\$69,689	\$47,059	\$22,630	32.47%
Arthur Reid	\$57,373	\$35,053	\$22,320	38.90%
Douglas Franklin	\$65,202	\$43,658	\$21,544	33.04%
Samuel Fowler	\$60,669	\$39,129	\$21,540	35.50%
Eric Bradley	\$64,261	\$42,987	\$21,274	33.11%
Dennis Ruiz	\$59,575	\$38,546	\$21,029	35.30%
Craig Mills	\$65,506	\$44,717	\$20,789	31.74%
Ronald Bradley	\$67,824	\$47,122	\$20,702	30.52%
Scott Rice	\$59,852	\$39,246	\$20,606	34.43%
Adam Jenkins	\$50,294	\$29,954	\$20,340	40.44%
Henry Cox	\$54,057	\$33,981	\$20,076	37.14%
Fred Perez	\$55,910	\$36,155	\$19,755	35.33%
William Andrews	\$62,571	\$42,849	\$19,722	31.52%
Henry Bishop	\$58,656	\$39,632	\$19,024	32.43%
Shawn Wallace	\$65,193	\$46,189	\$19,004	29.15%
Clarence Greene	\$54,187	\$35,449	\$18,738	34.58%
Russell Alexander	\$58,791	\$40,150	\$18,641	31.71%
Clarence Austin	\$52,282	\$33,672	\$18,610	35.60%
Sean Black	\$48,374	\$29,768	\$18,606	38.46%
Arthur Black	\$48,887	\$30,486	\$18,401	37.64%
Total	\$2,56,61,209	\$1,73,17,316	\$83,43,893	32.52%

Total Profits by County



Profit Margin by County

