

# Credit Card Transaction Report

Revenue  
55M

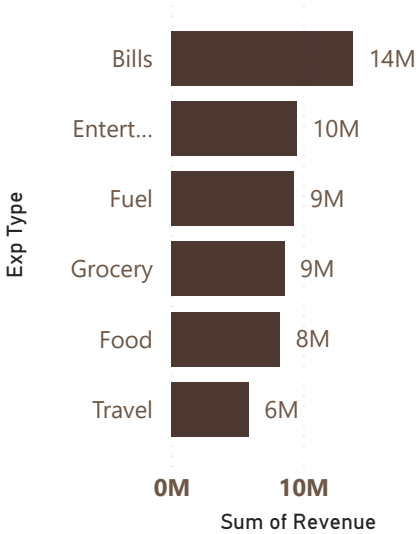
Total Interest  
8M

Amount  
45M

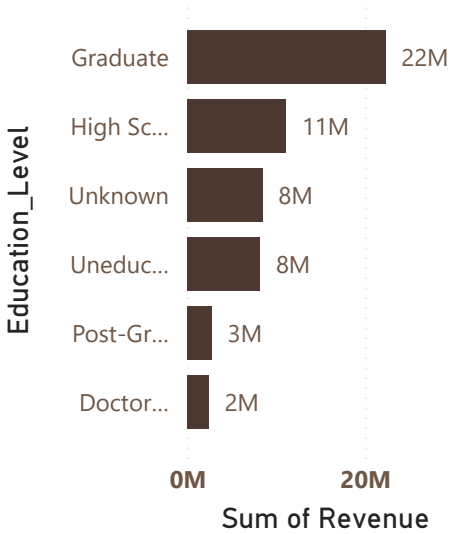
Vol  
656K

Card_Category	Sum of Revenue	Sum of Total_Trans_Amt	Sum of Interest_Earned
Platinum	11,35,608.05	953314	1,61,629.05
Gold	24,54,072.16	2024078	3,73,784.16
Silver	55,86,332.28	4586746	8,12,081.28
Blue	4,61,39,397.74	36957875	64,95,887.74
Total	5,53,15,410.23	44522013	78,43,382.23

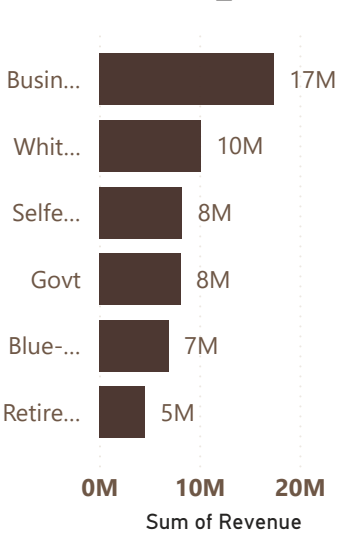
Revenue by Expenditure Type



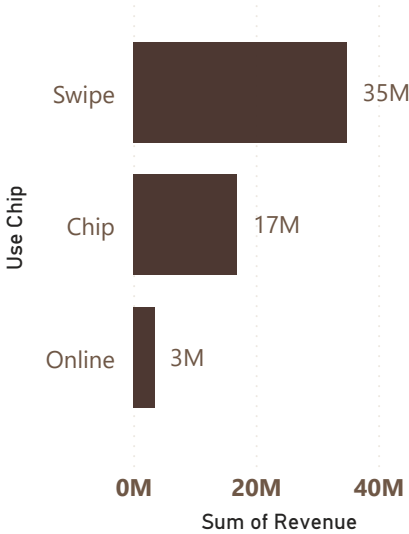
Revenue by Education\_Level



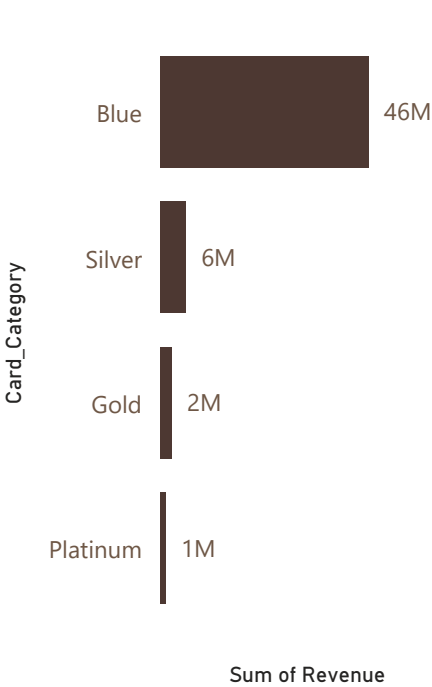
Revenue by Customer\_Job



Revenue by Use Chip



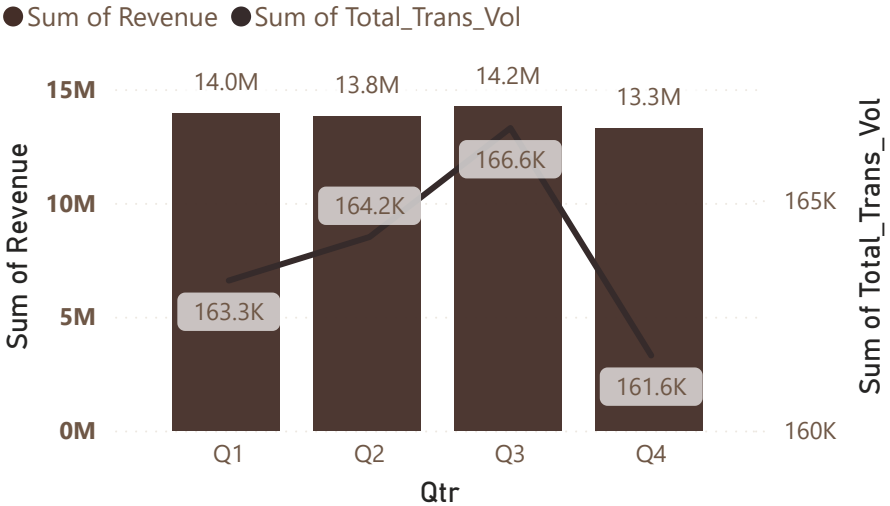
Revenue by Card\_Category



Week\_Start\_Date

All

QTR Revenue and Total\_Trans\_Vol



Count of Client\_Num by Gender

Gender: F M

Count of Client\_Num by Card\_Category

Card\_Category: Blue Silver Gold

Count of Client\_Num by IncomeGroup

# Credit Card Customer Report

Revenue

55M

Total Interest

8M

Income

576M

CSS

3.19

Q4

Q3

Q2

Q1

Week\_Start\_Date

All

Silver

Blue

Gold

Platinum

Swipe

Online

Chip

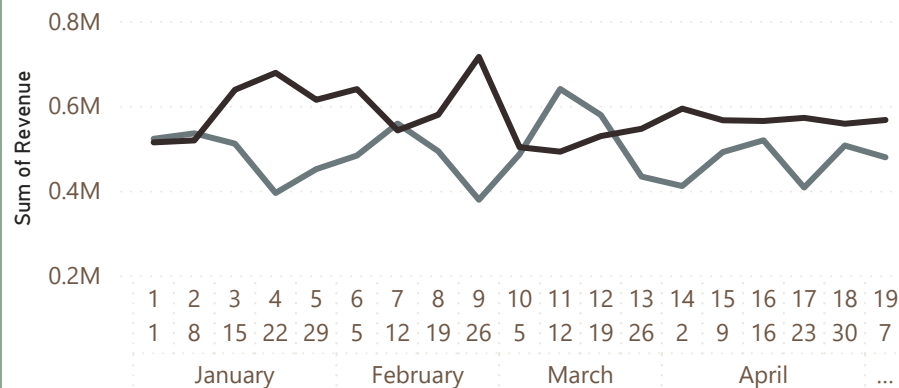
M

30.22M

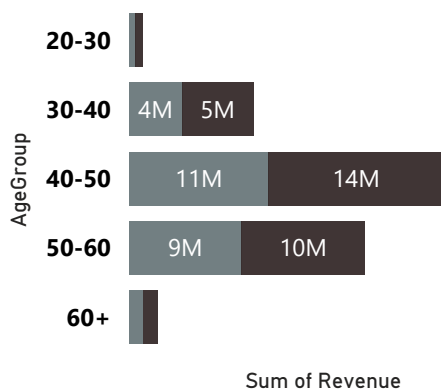
F

25.09M

Revenue by Week

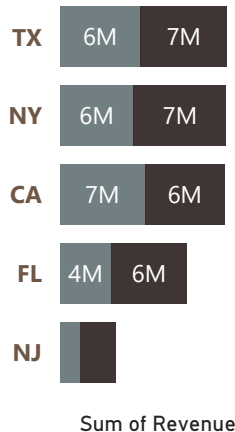


Revenue by Age Group

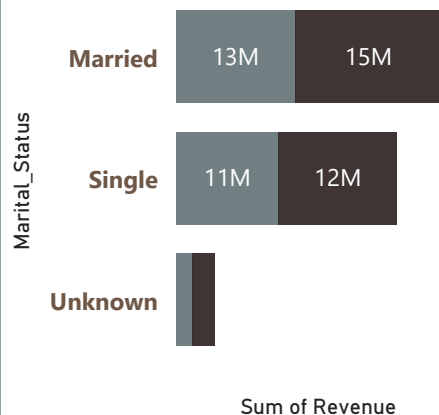


Customer_Job	Sum of Revenue	Sum of Interest_Earned	Sum of Income
White-collar	1,01,14,655.93	14,41,073.93	103930055
Selfemployed	82,61,757.81	11,19,741.81	75313288
Retirees	45,35,184.24	6,30,359.24	48675030
Govt	81,11,701.37	11,60,016.37	88773989
Businessman	1,73,87,832.31	25,39,390.31	186959919
Blue-collar	69,04,278.57	9,52,800.57	72262158
Total	5,53,15,410.23	78,43,382.23	575914439

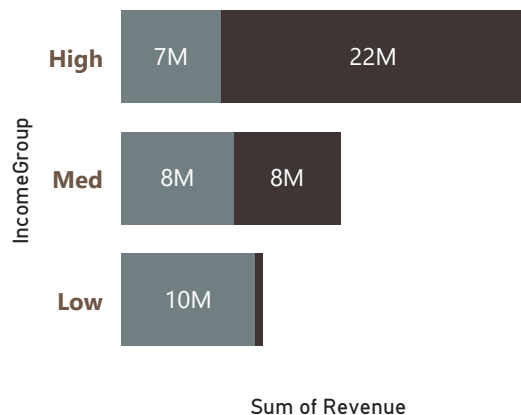
Top 5 States



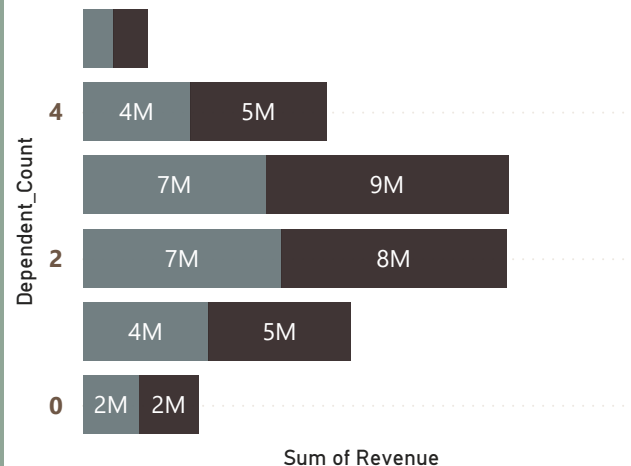
Revenue by Marital Status



Revenue by Income Group



Revenue by Dependent



Revenue by Education

