

COVID - 19 DASHBOARD

 **3,21,01,482** TOTAL CASES
  **3,86,351** ACTIVE CASES
  **3,12,20,981** TOTAL RECOVERIES
  **4,29,179** TOTAL DEATHS
  **57,324** AVG. DAILY CASES
  **97.26%** RECOVERY RATE
  **1.34%** DEATH RATE

FILTERS

State/UnionTerrit...

Andama... Andhra ...
 Arunach... Assam
 Bihar Chandig...

Year

2020
 2021

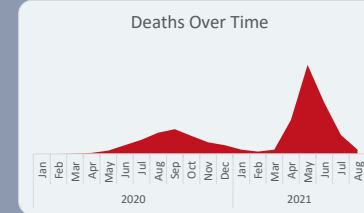
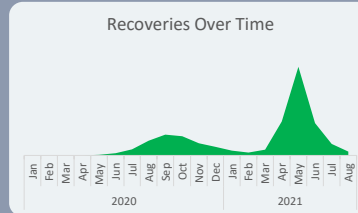
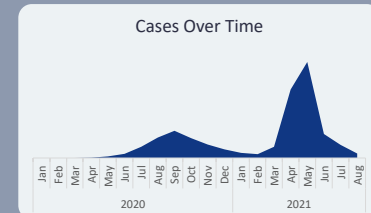
Mo...

Jan
 Feb


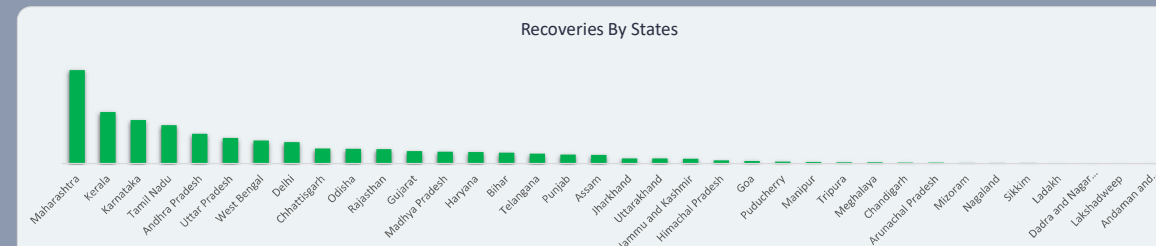
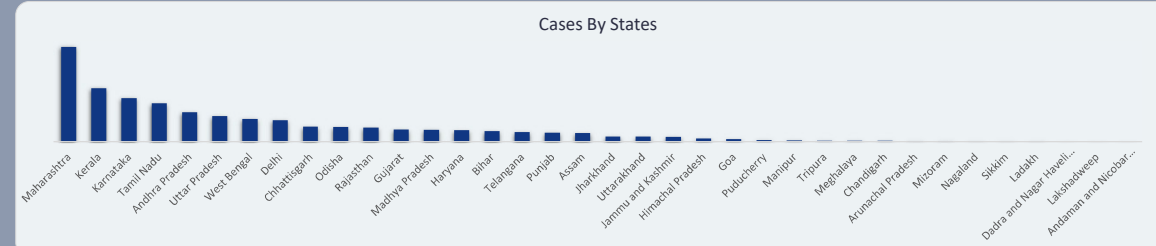
Week

Friday
 Mond...

TREND ANALYSIS



STATE WISE COMPARISON



COVID - 19 DASHBOARD

400150406

TOTAL INDIVIDUAL
VACCINATED

1.34%

CASE FATALITY RATE

FILTERS

State

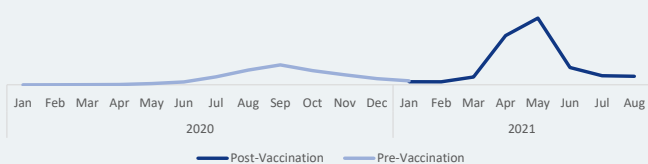
Andaman ...
Andhra Pr...
Arunachal ...

M...

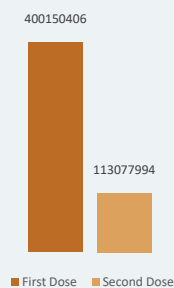
Jan
Feb
Mar

VACCINATION ANALYSIS

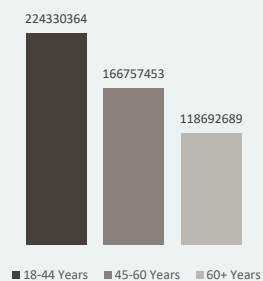
Infection rate pre and post-vaccination



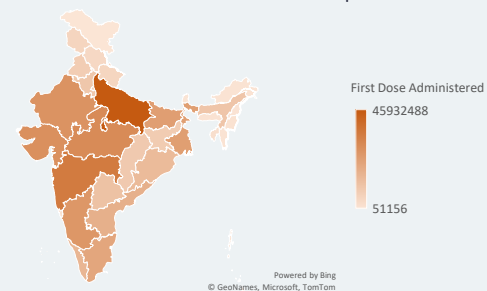
1st Dose vs 2nd Dose



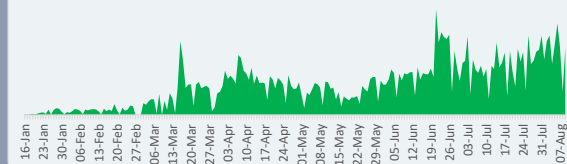
Age Group Wise Doses



Statewise Individual Vaccination Comparison



Vaccine Doses Over Time



COVID - 19 DASHBOARD

524012860

TOTAL TESTS

0.93%

POSITIVE TEST RATE

FILTERS

State

Tamil Nadu

Telangana

Tripura

Uttar Pradesh

Uttarakhand

West Bengal

year

2020

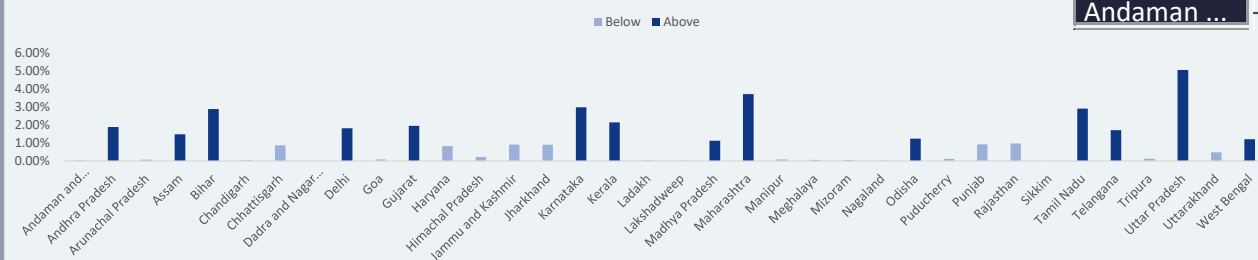
2021

STATE-WISE TESTING ANALYSIS

State-Wise Testing



States with testing rates above or below the National average



States

Andaman ...