

Year of Sales

2011

2012

2013

2014

Sum of Sales

\$725.4...

Sum of Profit

\$108.4...

Average Delivery Days

3.93

Average Quantity of Products Ordered


12K

Category of Products

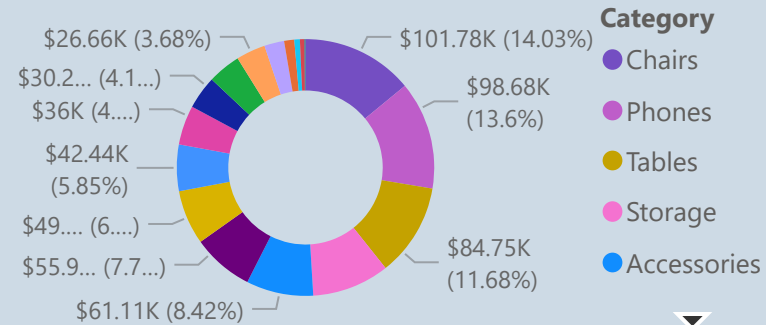
Category

- ☐ Accessories
- ☐ Appliances
- ☐ Art
- ☐ Binders
- ☐ Bookcases

Top 5 Profit making products

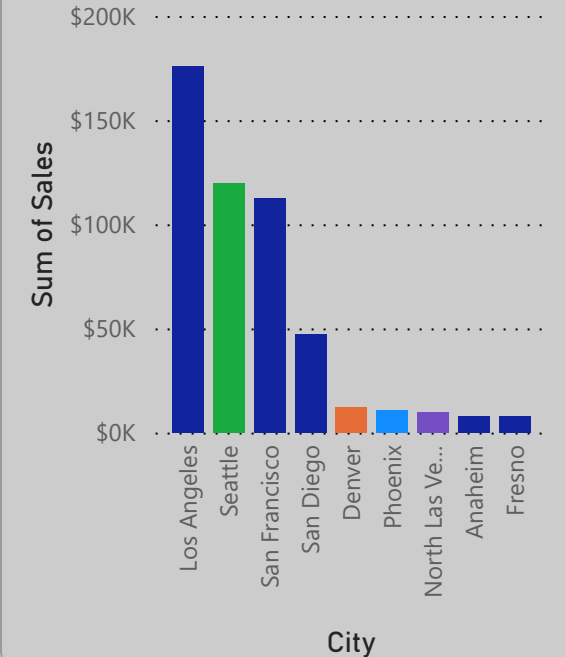


Sum of Sales by Category

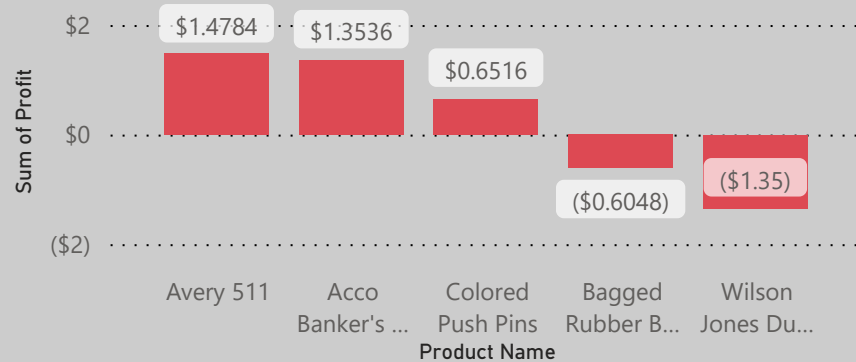


Sum of Sales by City in States of USA

State ● Arizona ● California



Top 5 Least Profit making Products



Profit by Category

