

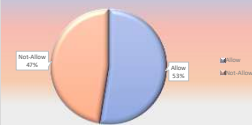
# AquaFizz Employee Compliance and Sales Analysis

TOTAL EMPLOYEE  
DATA 198

COMPLIANCE  
EMPLOYEE 104

NO COMPLIANCE  
EMPLOYEE 94

## COMPLIANCE ANALYSIS



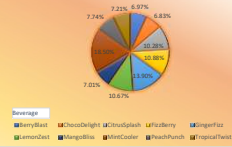
TOTAL CUSTOMER  
2849

AVERAGE SALES  
240.19

AVERAGE PROFIT  
92.70

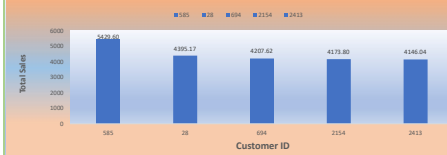
Sum of Profit, Margin

## Profit Margin



Sum of Selling Price

## Top Customers By Sales



Customer\_id

Sum of Profit

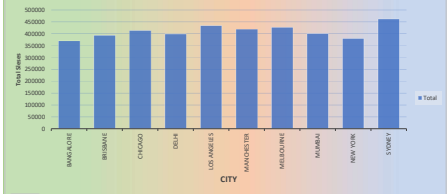
## Total Profit vs Months



Month Profit

Sum of Selling Price

## Top City by sales



City

Count of Beverage

## Top 10 Beverage Purchasers



Customer\_id Beverage