

Home

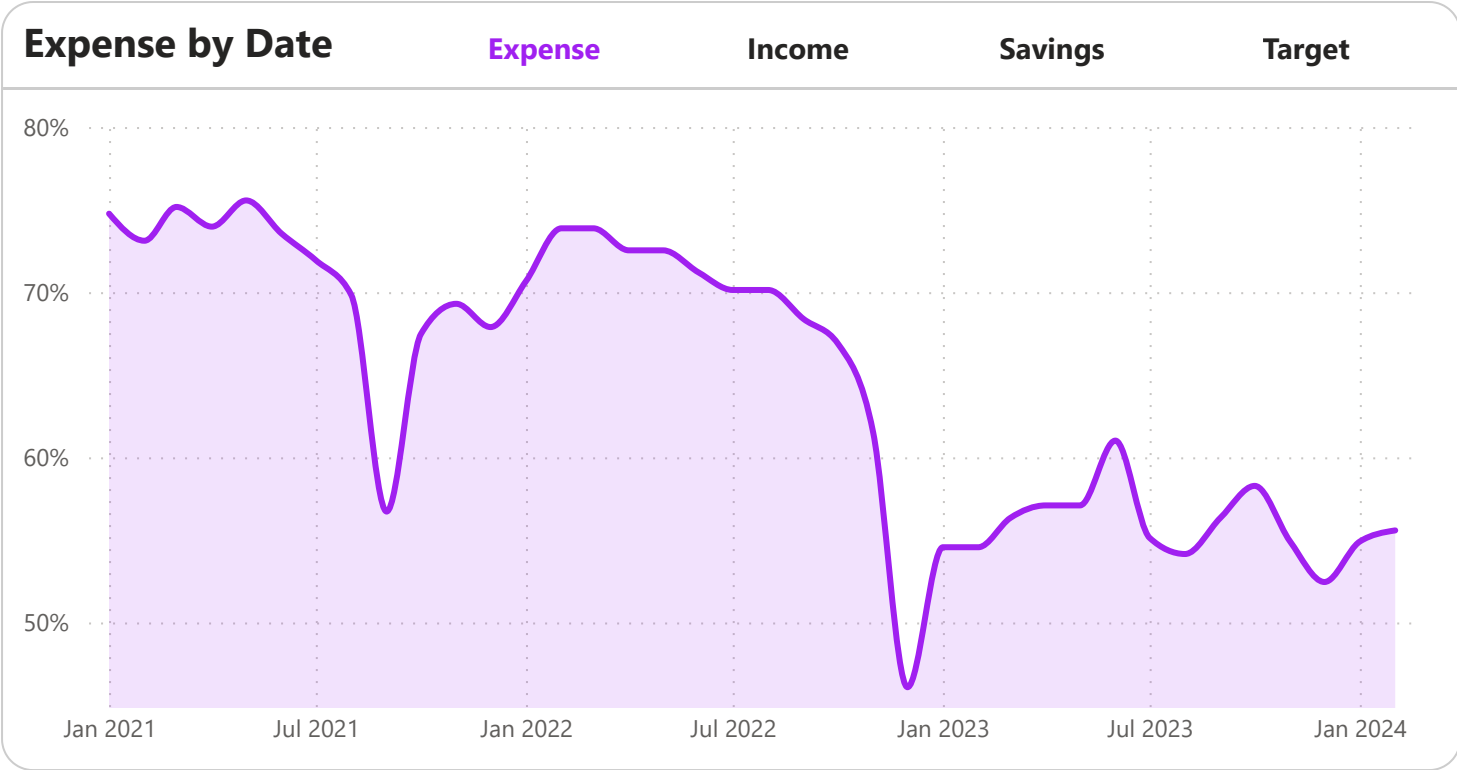
Date

Refresh

FINANCE DASHBOARD

Jun 21

- Select all
- 2021
- 2022
- 2023
- 2024



-1.59%
Monthly

3M
Income

5.12%
Monthly

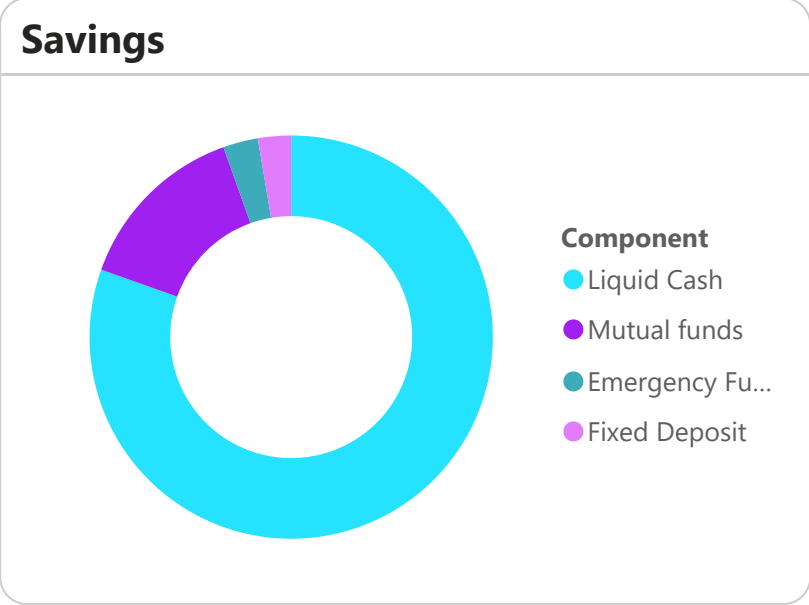
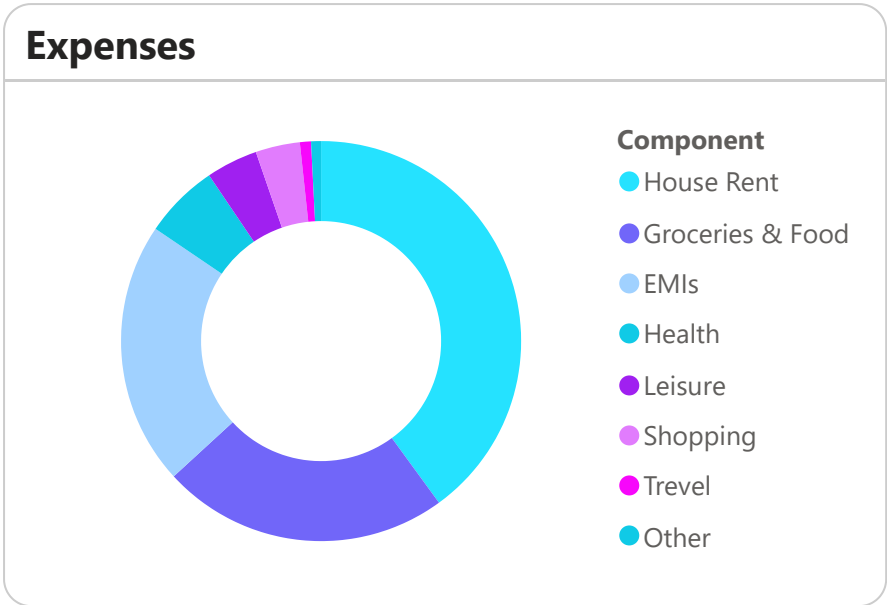
1M
Expense

140.45%
Ex_Vs_Sav

64%
Savings %

-4%
Monthly

2M
Savings



Type	2021	2022	2023
<div>Expense</div>	₹ 303,333.00	₹ 364,318.00	₹ 514,0
EMIs	₹ 44,800.00	₹ 78,000.00	₹ 124,0
Groceries & Food	₹ 74,000.00	₹ 91,000.00	₹ 112,0
Health	₹ 12,000.00	₹ 22,000.00	₹ 37,0
House Rent	₹ 132,000.00	₹ 152,000.00	₹ 192,0
Leisure	₹ 17,600.00	₹ 12,600.00	₹ 19,6
Other	₹ 3,733.00	₹ 2,218.00	₹ 3,5
Shopping	₹ 13,000.00	₹ 5,000.00	₹ 22,6
Trevel	₹ 6,200.00	₹ 1,500.00	₹ 3,3
Total	₹ 1,618,736.00	₹ 1,871,221.60	₹ 2,017,9

