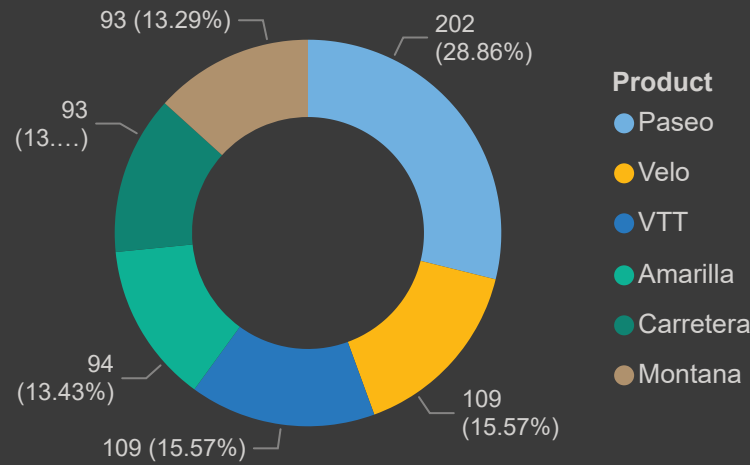




Profit by Product



SALES OVERVIEW

1.1...

127.9...

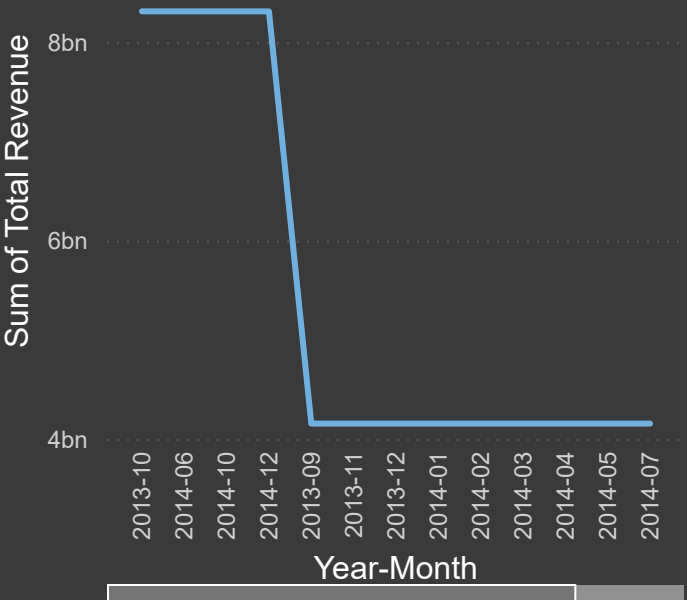
83K

Sum of Units Sold

Sum of Gross Sales

Sum of Sale Price

Total Revenue by Year-Month

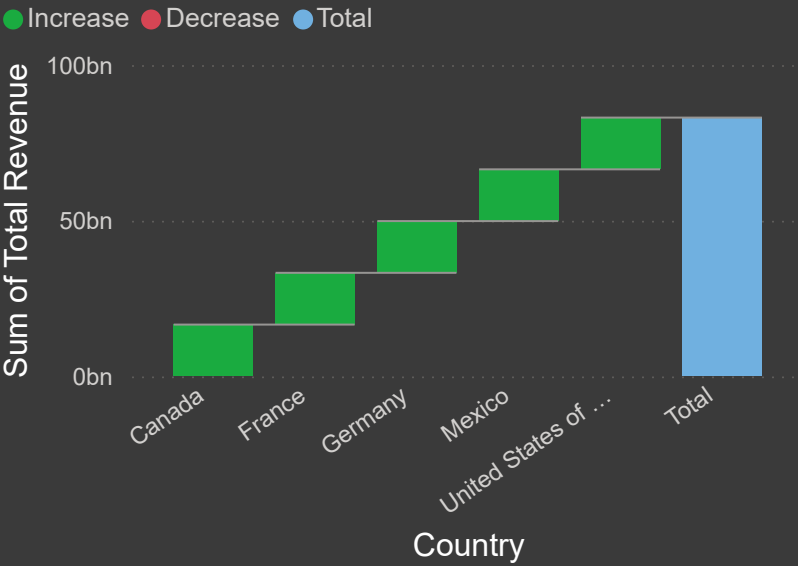


Country and Total Revenue

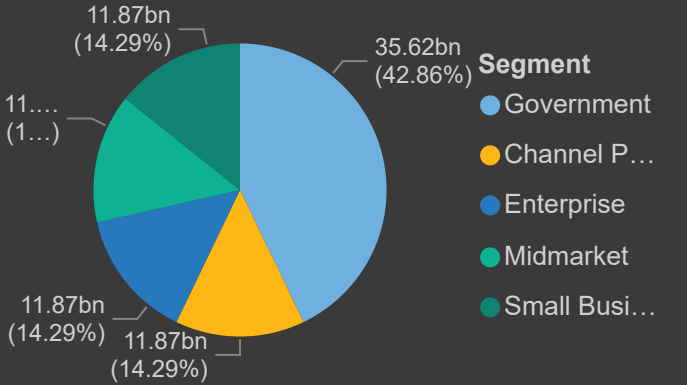
Total Revenue 118726350.29




Total Revenue by Country



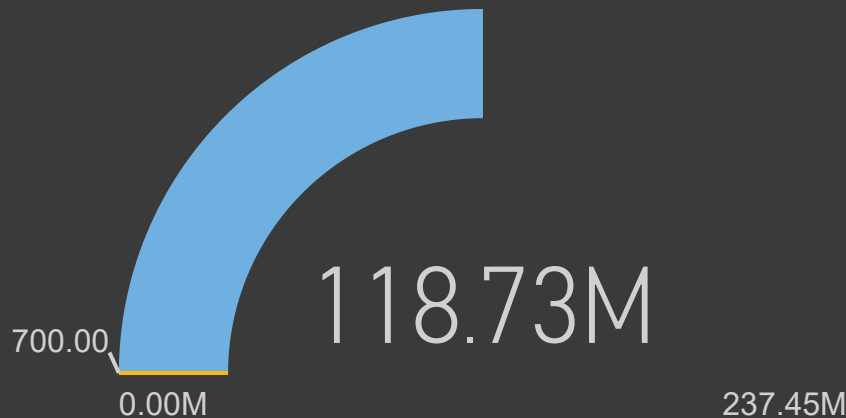
Total Revenue by Segment



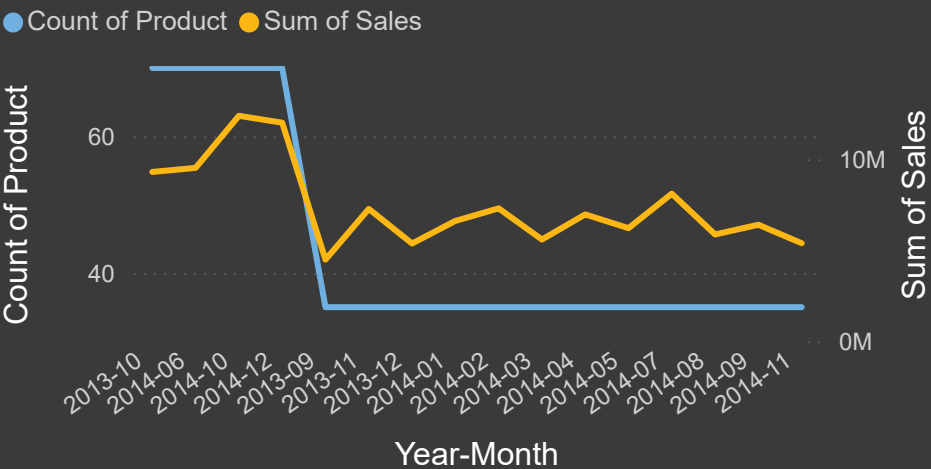


PRODUCT ANALYSIS

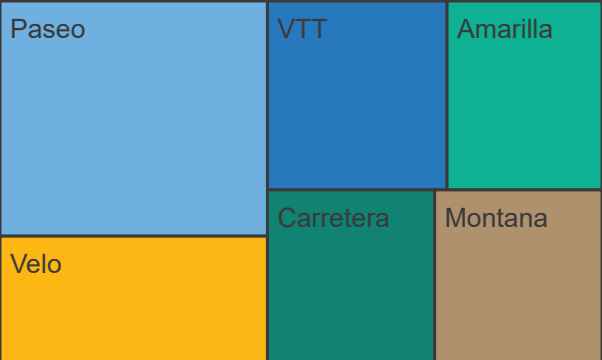
Sales by Product



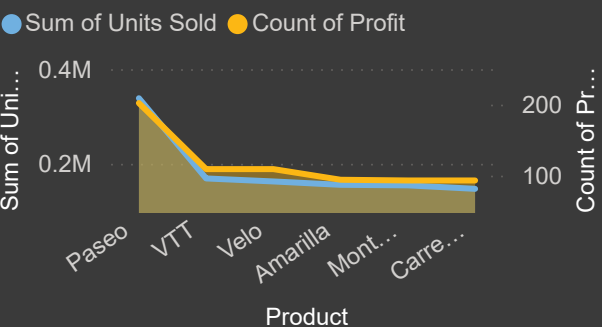
Product and Sum of Sales by Year-Month



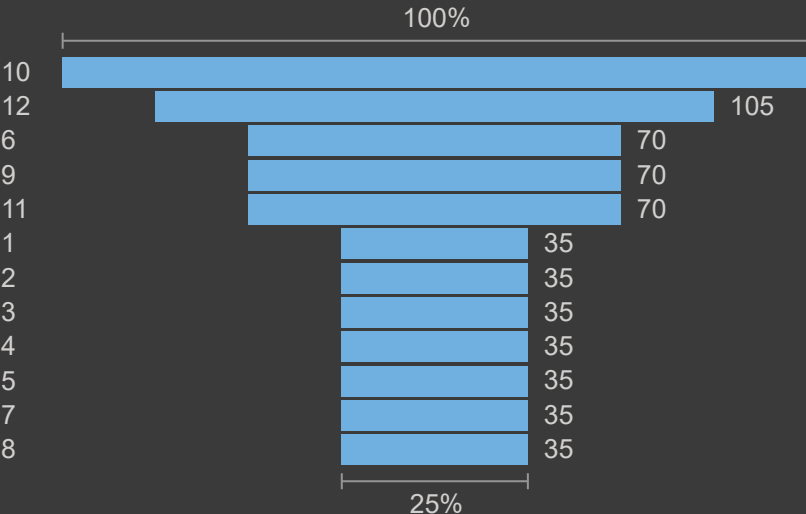
Total Revenue by Product



Units Sold and Count of Profit by Product

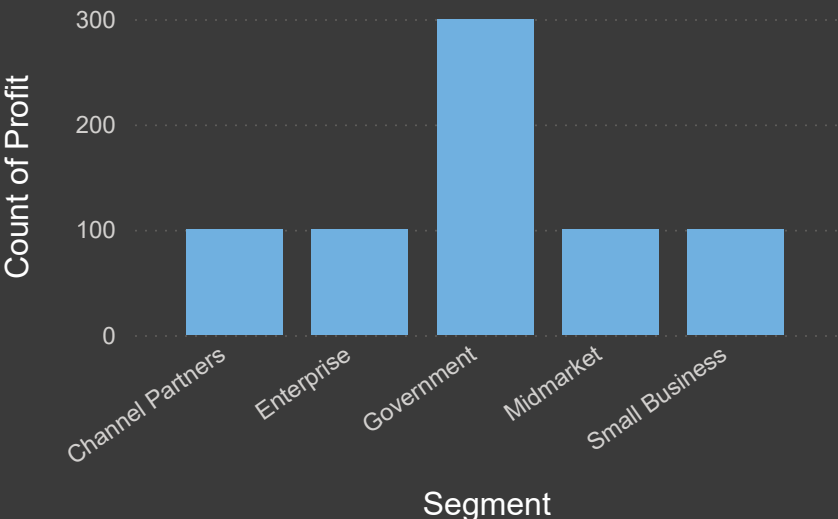


Product by Month Number



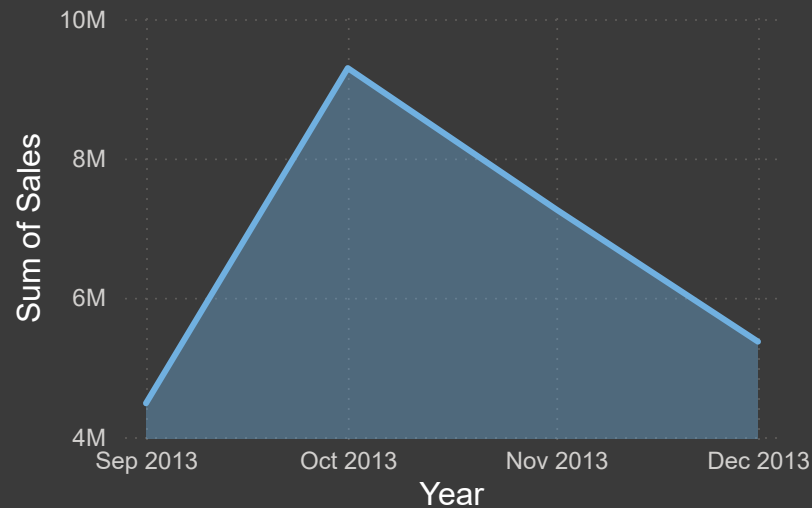
Product	Sum of Units Sold	Sum of Sales	Profit
Paseo	3,450.00	1,159,200.00	262200
Montana	3,802.50	1,038,082.50	87457.5
Velo	3,793.50	1,035,625.50	87250.5
Amarilla	2,966.00	1,017,338.00	246178
Velo	2,966.00	1,017,338.00	246178
Velo	2,877.00	986,811.00	238791
VTT	2,877.00	986,811.00	238791
Carretera	2,852.00	978,236.00	236716
Paseo	2,852.00	978,236.00	236716
Amarilla	2,750.00	962,500.00	247500
Amarilla	2,876.00	936,138.00	188378
Paseo	3,495.00	922,680.00	48930
VTT	2,807.00	884,205.00	154385
Total	1,125,806.00	118,726,350.29	

Profit by Segment



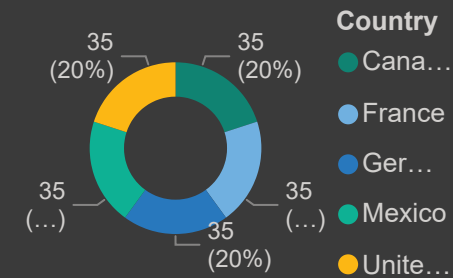


Sales trend based on month

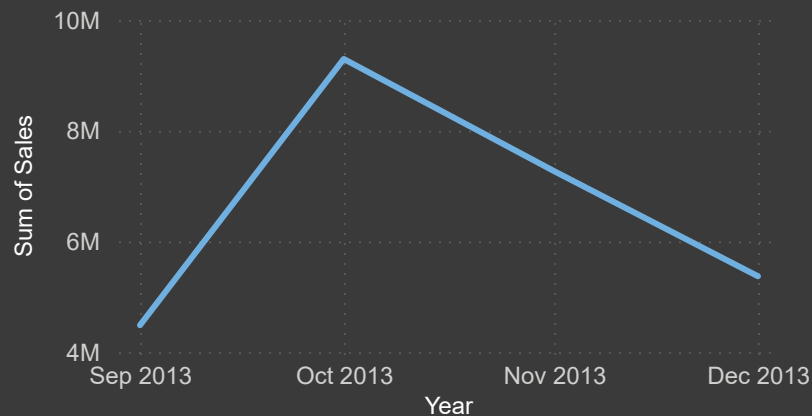


TIME BASED ANALYSIS

Profit by Country



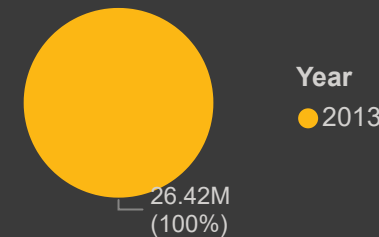
Sum of Sales by Year, Quarter, Month and Day



- Country
- ☐ Canada
 - ☐ France
 - ☐ Germany
 - ☐ Mexico
 - ☐ United States of America

- Year
- ☒ 2013
 - ☐ 2014

Sales by Year



Segment	Channel Partners		Enterprise		Government		Midmarket		Small Business		Total	
Year	Sum of Sales	First Profit	Sum of Sales	First Profit	Sum of Sales	First Profit	Sum of Sales	First Profit	Sum of Sales	First Profit	Sum of Sales	First Profit
2013	398,090.28	11055	4,049,562.50	-11115	13,085,685.28	102850	546,243.45	10760	8,335,674.00	10036	26,415,255.51	10036
Total	398,090.28	11055	4,049,562.50	-11115	13,085,685.28	102850	546,243.45	10760	8,335,674.00	10036	26,415,255.51	10036