

0.09

Avg

10K

Order...

0.12

Profit Margin %

286.35K

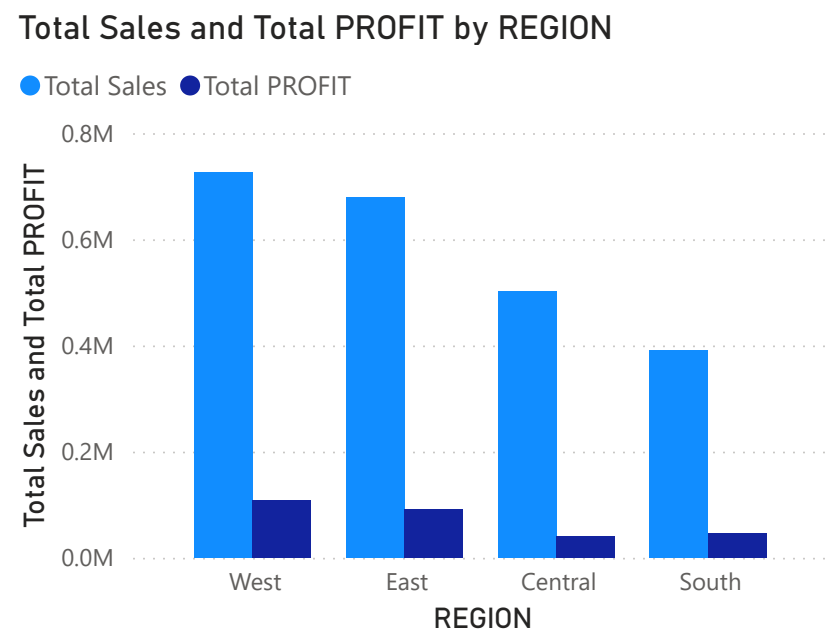
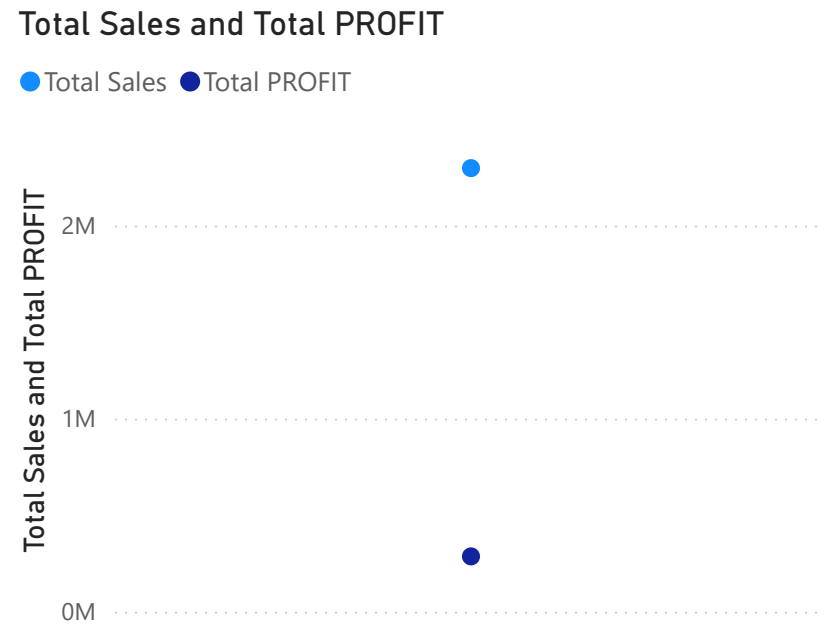
Total PROFIT

37.87K

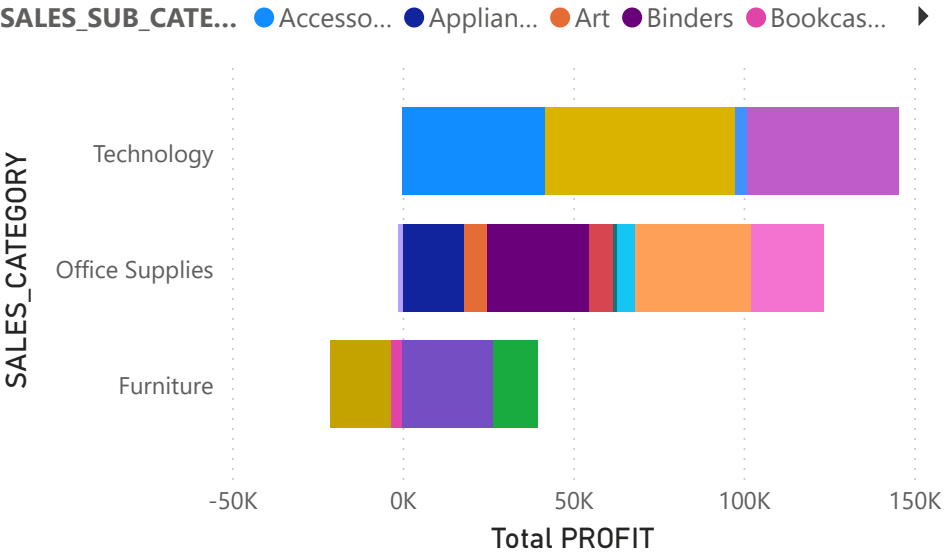
Total QUANTITY

2.30M

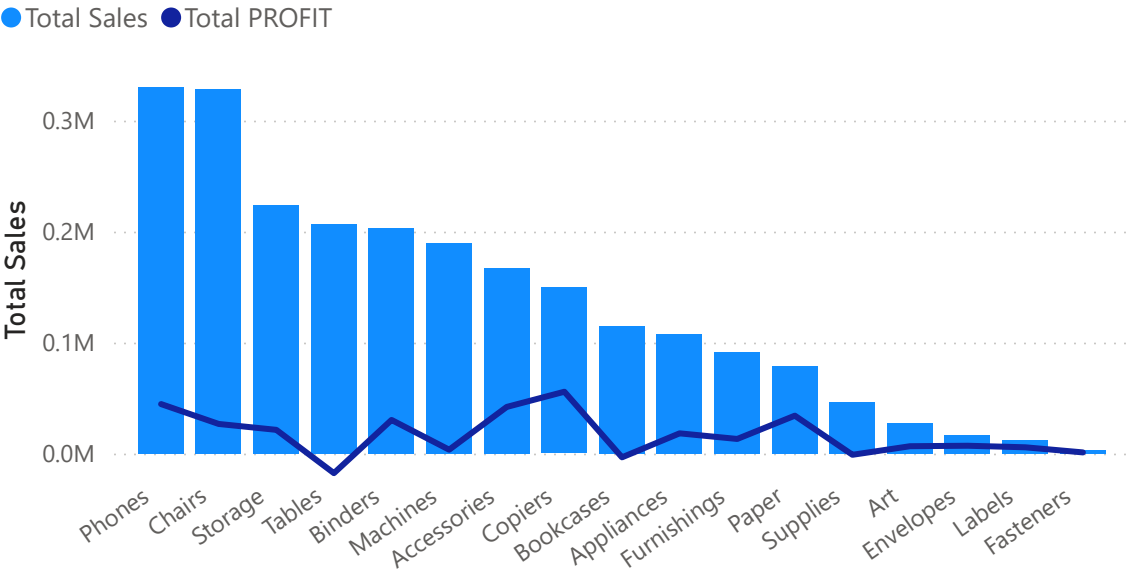
Total Sales



Total PROFIT by SALES_CATEGORY and SALES_SUB_CATEGORY

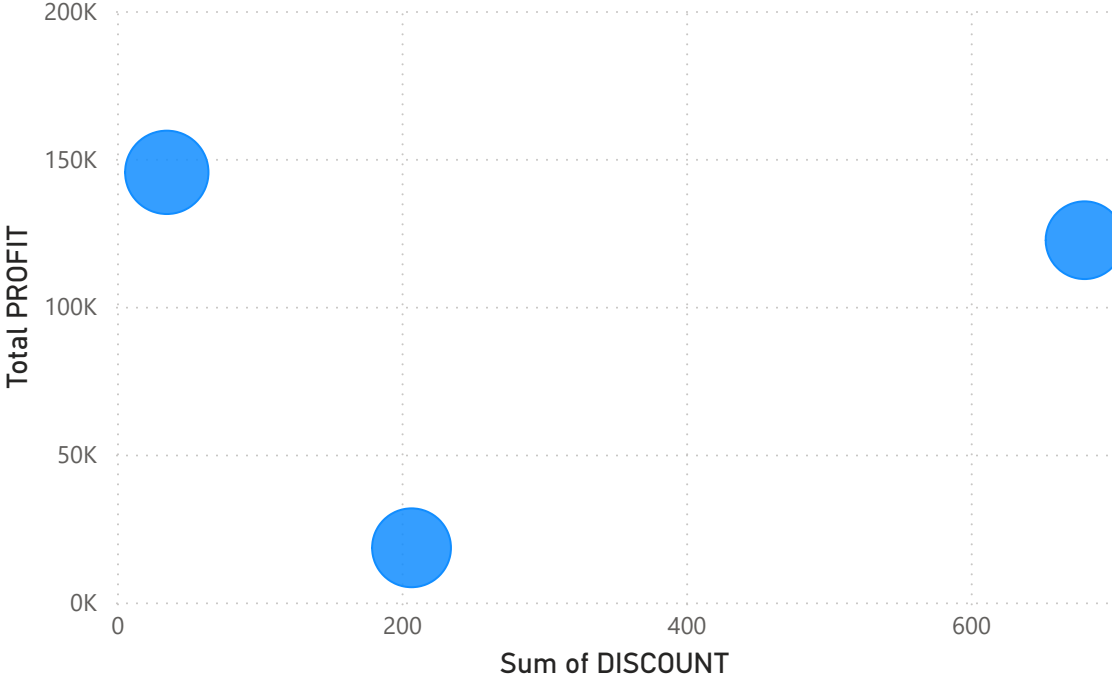


Total Sales and Total PROFIT by SALES_SUB_CATEGORY

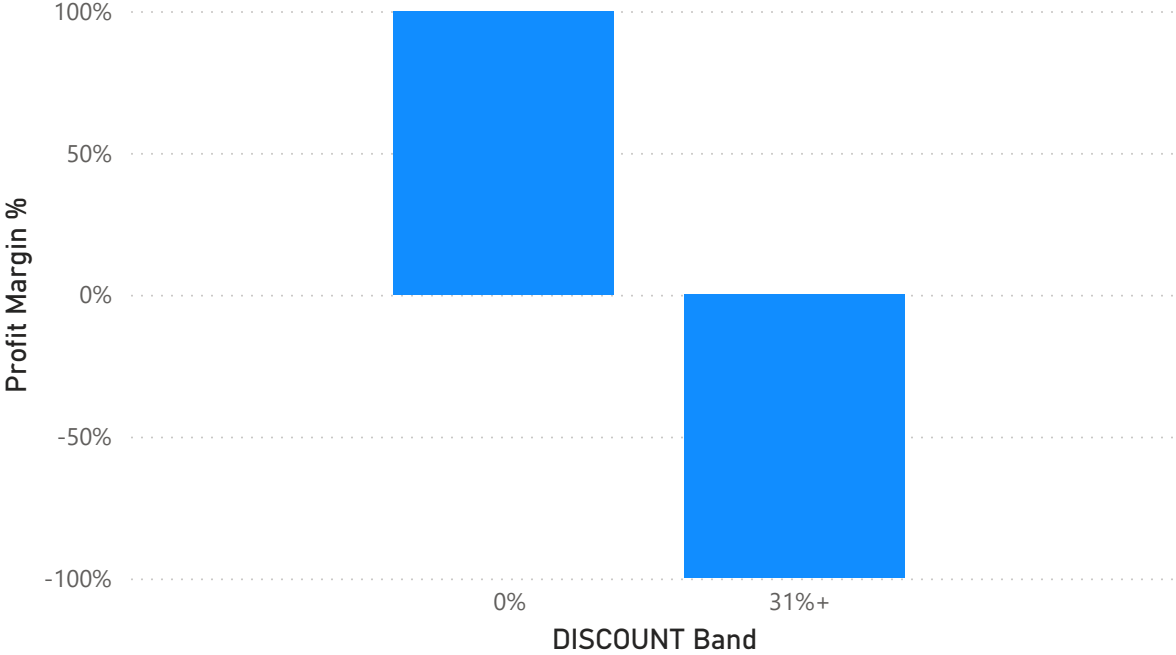


PRODUCT_NAME	Total Sales	Total PROFIT	Profit Margin %
"While you Were Out" Message Book, One Form per Page	25.00	10.00	0.40
#10- 4 1/8" x 9 1/2" Recycled Envelopes	285.00	115.00	0.40
#10- 4 1/8" x 9 1/2" Security-Tint Envelopes	146.00	64.00	0.44
#10 Gummed Flap White Envelopes, 100/Box	42.00	17.00	0.40
#10 Self-Seal White Envelopes	109.00	52.00	0.48
#10 White Business Envelopes,4 1/8 x 9 1/2	489.00	224.00	0.46
#10-4 1/8" x 9 1/2" Premium Diagonal Seam Envelopes	176.00	63.00	0.36
#6 3/4 Gummed Flap White Envelopes	72.00	26.00	0.36
1.7 Cubic Foot Compact "Cube" Office Refrigerators	2,706.00	578.00	0.21
1/4 Fold Party Design Invitations & White Envelopes, 24 8-1/2" X 11" Cards, 25 Env./Pack	50.00	23.00	0.46
12 Colored Short Pencils	18.00	3.00	0.17
12-1/2 Diameter Round Wall Clock	552.00	91.00	0.16
14-7/8 x 11 Blue Bar Computer Printout Paper	422.00	172.00	0.41
2300 Heavy-Duty Transfer File Systems by Perma	345.00	21.00	0.06
24 Capacity Maxi Data Binder Racks Pearl	3,537.00	537.00	0.15
Total	2,297,354.00	286,347.00	0.12

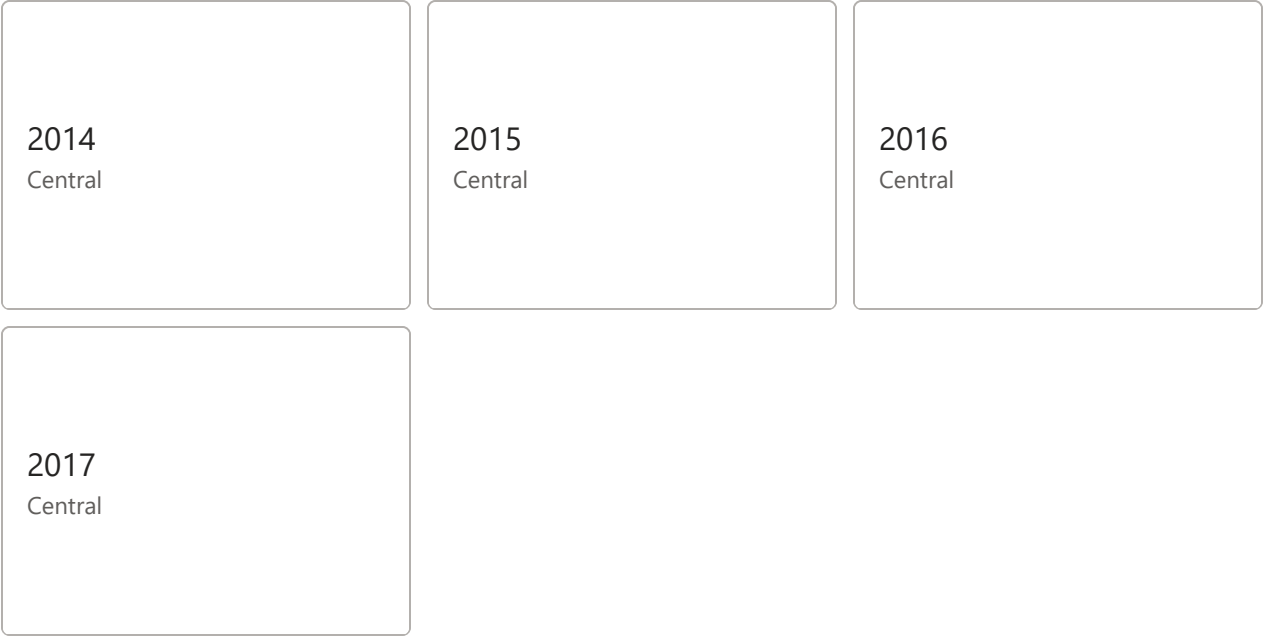
Sum of DISCOUNT, Total PROFIT and Total Sales by SALES_CATEGORY



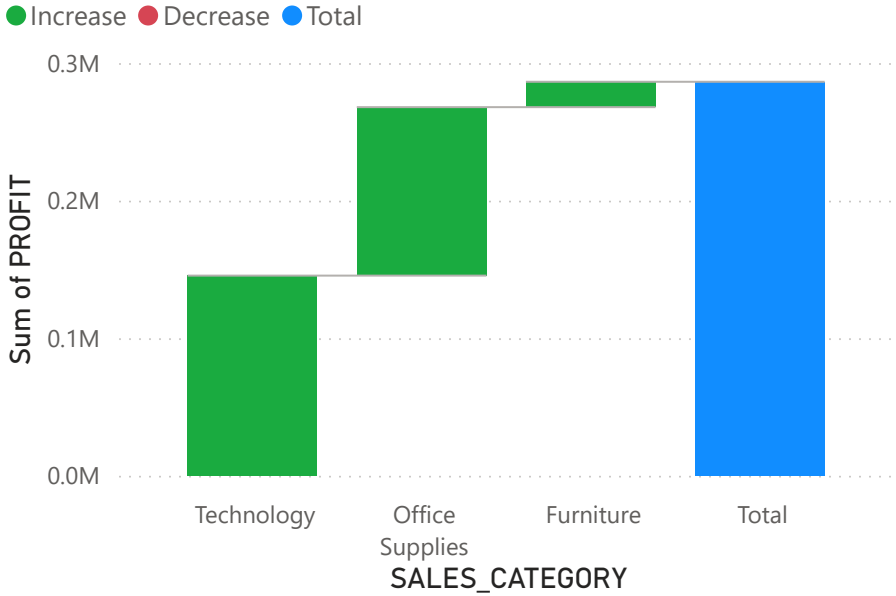
Profit Margin % by DISCOUNT Band



First REGION, First SEGMENT and First SALES_CATEGORY by Year



Sum of PROFIT by SALES_CATEGORY



Sum of PROFIT by SEGMENT

