

# Let's play TicTacToe!



Progetto Vue.js di Anthony Dei Medici

Github repos: <https://github.com/AnthonyDM-Dev/LetsPlayToTicTacToe>

Try it live: <https://trusting-mirzakhani-cfe3ce.netlify.app>

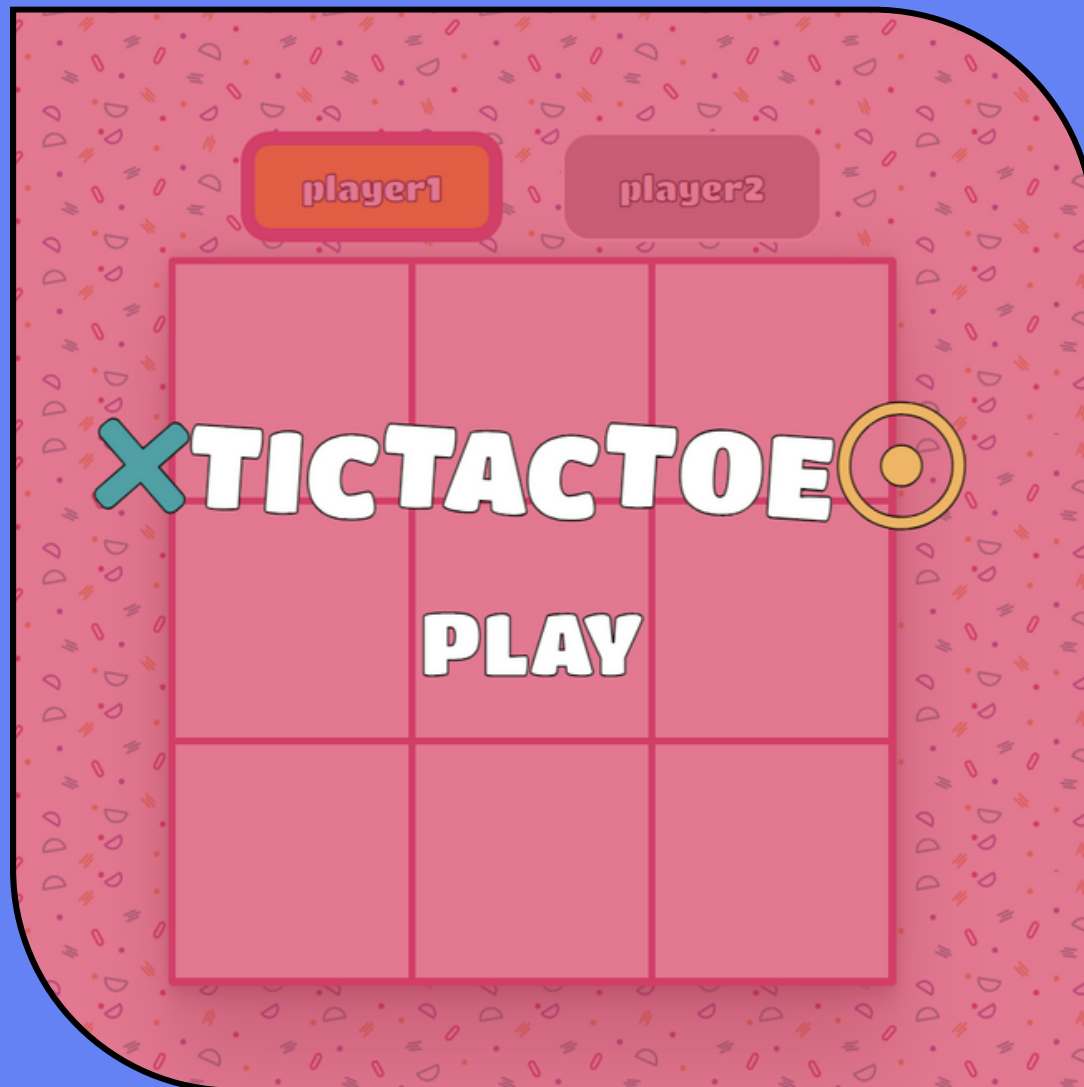
# HOW TO PLAY



- 1 Click “PLAY“ after that beautiful text animation ends!
- 2 Choose the best setup for your match.
- 3 Press START!
- 4 Enjoy playing TICTACTOE! :)
- 5 ..what? You don’t know the rules?
- 6 Oh man, really?!?
- 7 Alright, alright.. watch THIS !

# DIFFERENT PAGES FOR DIFFERENT ACTIONS

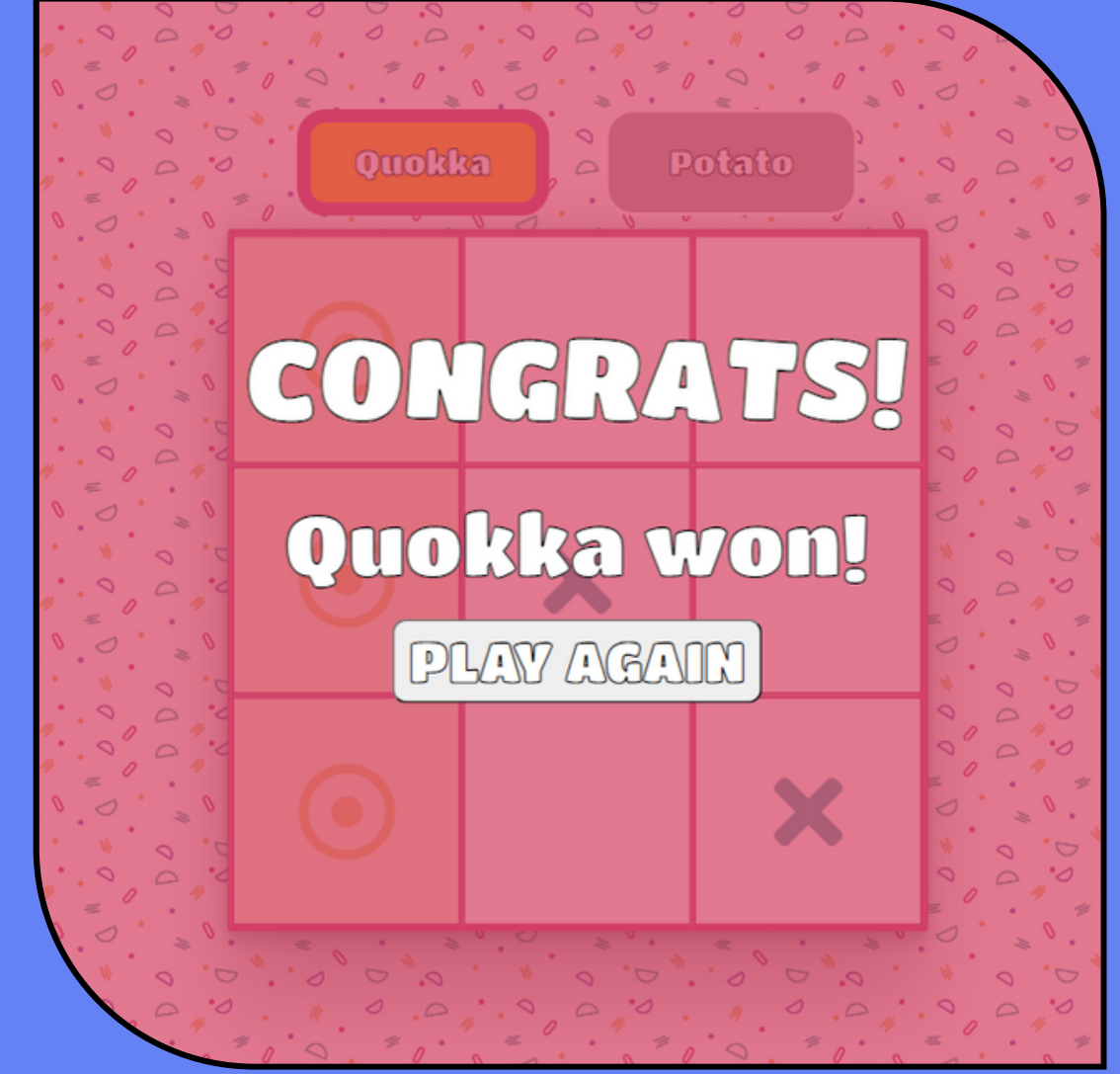
## FRONT PAGE



## SETUP PAGE



## END PAGE



# SETUP

Player 1 name: **Quokka**

Player 2 name: **Potato**

Player 1 vs: ☐ Dumb Bot ☐ Human

Starting player: ☐ Player 1 ☐ Player 2


Grid size: ☐ 3x3 ☐ 4x4

**START**



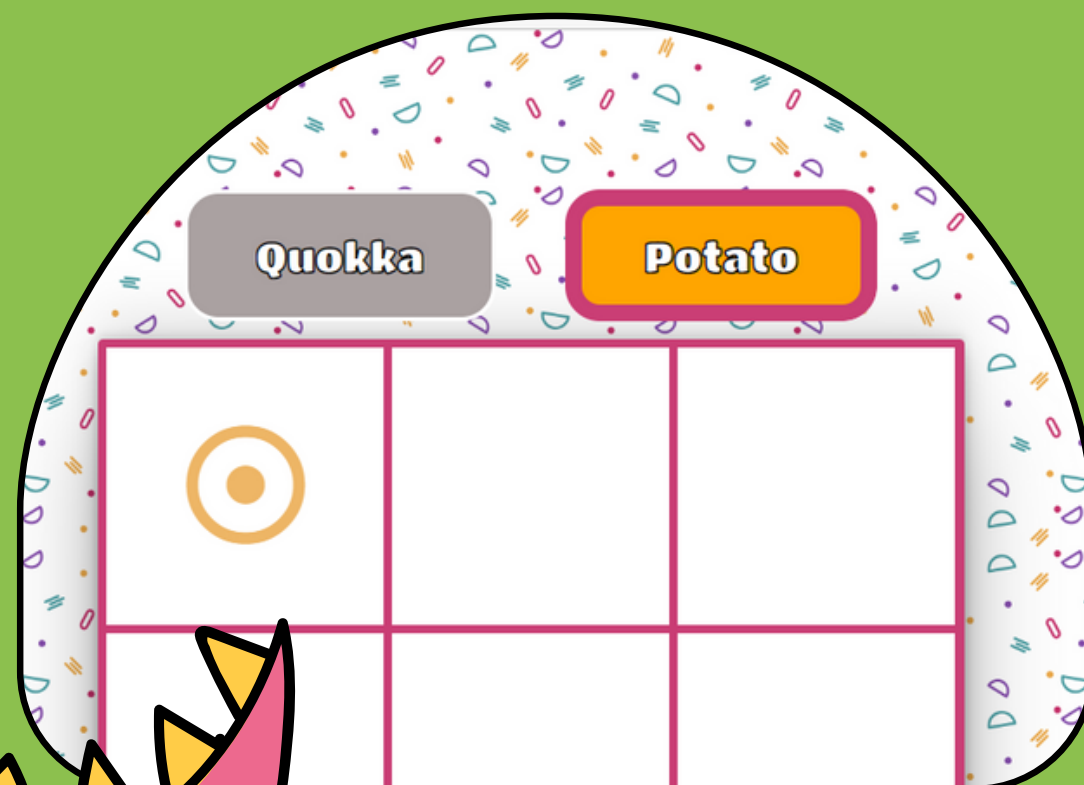
# FEATURES

- Choose players names
- Play with a friend or alone
- Dumb Bot is really dumb (I know that's not a features)
- Choose the starting player
- Select the grid size




It automatically  
highlights the  
winning  
combination!

**SOOO  
CUTE!**



*02*


**SHOWS  
WHO IS  
ACTUALLY  
PLAYING**






# REACTIVE MESSAGES

Depending on  
how the game  
ends



# KEEP IN TOUCH WITH ME!

Liked it? ...no?! Oh...  
Whatever... you can  
check my profile here  
below:





**THANK YOU FOR  
WATCHING!**

Hope to play together soon!

