



**2020-21 BROOKLYN NETS GAME NOTES**  
**Brooklyn Nets (22-12) vs. Dallas Mavericks (15-16)**  
**Game #35 • Home Game #19**  
**February 27, 2021 • 8:30 PM EST • Barclays Center**  
**TV: ABC • Radio: WFAN 101.9 FM / 660 AM**  
**Follow the Nets PR Department on Twitter: @BKN\_NETSPR**



## PROBABLE STARTERS

### [F] BRUCE BROWN

#1 • MIAMI (3rd Season) • 6-4 • 202

2020-21 Averages	Notables	Last Game
7.7 ppg 4.5 rpg 1.2 apg 20.1 mpg	• Acquired by Brooklyn in a three-team trade with Detroit and the L.A. Clippers, arriving from the Pistons on 11/19/20. • Spent his first two NBA seasons in Detroit and improved his ppg, FG %, 3FG %, rpg, apg and spg from his rookie to sophomore seasons.	14 pts, 4 rebs, 3 rebs 26 min 2/25 vs. ORL

### [F] JOE HARRIS

#12 • VIRGINIA (7th Season) • 6-6 • 220

2020-21 Averages	Notables	Last Game
15.1 ppg 3.5 rpg 1.8 apg 31.0 mpg	• Originally signed with the Nets on 7/19/16, re-signed with the team on 7/24/18 and re-signed again on 11/23/20. • Is the only player in Nets history to lead the league in 3FG % (2018-19), win the 3-Point Contest (2019) and appear in multiple 3-Point contests (2020 and 2019).	14 pts, 3 rebs, 2 asts 25 min 2/25 vs. ORL

### [C] DEANDRE JORDAN

#6 • TEXAS A&M (13th Season) • 6-11 • 265

2020-21 Averages	Notables	Last Game
7.5 ppg 7.3 rpg 1.5 apg 22.5 mpg	• Is in his second season with Brooklyn after signing as a free agent with the team on 7/6/19. • Is the NBA's all-time leader in FG % (.672) and is among the top-four active players in rebounds, offensive rebounds and blocked shots.	8 pts, 11 rebs, 2 asts 26 min 2/25 vs. ORL

### [G] KYRIE IRVING

#11 • DUKE (10th Season) • 6-2 • 199

2020-21 Averages	Notables	Last Game
27.4 ppg 4.7 rpg 5.9 apg 35.3 mpg	• Signed as a free agent with the Nets on 7/7/19. • Is a six-time All-Star (2013-15, 2017-19), two-time All-NBA honoree (second team in 2019 and third team in 2015), All-Star Game MVP (2014), Rookie of the Year (2012) and an NBA champion (2016).	27 pts, 5 rebs, 9 asts 30 min 2/25 vs. ORL

### [G] JAMES HARDEN

#13 • ARIZONA STATE (12th Season) • 6-5 • 220

2020-21 Averages	Notables	Last Game
24.9 ppg 7.5 rpg 11.1 apg 37.7 mpg	• Acquired from Houston in a four-team trade on 1/14/21. • Is a six-time All-NBA First Team honoree, eight-time NBA All-Star, the league's Most Valuable Player in 2018, three-time scoring champion (2018-20) and led the league in assists in 2017.	20 pts, 9 rebs, 7 asts 33 min 2/25 vs. ORL

## 2020-21 BROOKLYN NETS RECORDS

	RECORD	HOME	ROAD	OVERTIME
OVERALL	22-12	13-5	9-7	1-2
DIVISION	3-2	1-1	2-1	--
WESTERN CONF.	11-3	5-2	6-1	0-1
EASTERN CONF.	11-9	8-3	3-6	1-1

## 2020-21 SCHEDULE

Date	Opponent	Time/Result	Date	Opponent	Time/Result
12/22	vs. GSW	125-99 (W)	3/11	vs. BOS	7:30 PM
12/25	@ BOS	123-95 (W)	3/13	vs. DET	7:00 PM
12/27	@ CHA	106-104 (L)	3/15	vs. NYK	8:00 PM
12/28	vs. MEM	116-111 (L/OT)	3/17	@ IND	7:00 PM
12/30	vs. ATL	145-141 (W)	3/19	@ ORL	8:00 PM
1/1	vs. ATL	114-96 (L)	3/21	vs. WAS	7:00 PM
1/3	vs. WAS	123-122 (L)	3/23	@ POR	10:00 PM
1/5	vs. UTA	130-96 (W)	3/24	@ UTA	10:00 PM
1/7	vs. PHI	122-109 (W)	3/26	@ DET	7:00 PM
1/8	@ MEM	115-110 (L)	3/29	vs. MIN	7:30 PM
1/10	vs. OKC	129-116 (L)	3/31	vs. HOU	7:30 PM
1/12	vs. DEN	122-116 (W)	4/1	vs. CHA	7:30 PM
1/13	@ NYK	116-109 (W)	4/4	@ CHI	2:00 PM
1/16	vs. ORL	122-115 (W)	4/5	vs. NYK	7:00 PM
1/18	vs. MIL	125-123 (W)	4/7	vs. NOP	7:30 PM
1/20	@ CLE	147-135 (L/OT)	4/10	vs. LAL	8:30 PM
1/22	@ CLE	125-113 (L)	4/12	@ MIN	8:00 PM
1/23	vs. MIA	128-124 (W)	4/14	@ PHI	7:00 PM
1/25	vs. MIA	98-85 (W)	4/16	vs. CHA	7:30 PM
1/27	@ ATL	132-128 (W/OT)	4/18	@ MIA	3:30 PM
1/29	@ OKC	147-125 (W)	4/20	@ NOP	7:30 PM
1/31	@ WAS	149-146 (L)	4/21	@ TOR	7:00 PM
2/2	vs. LAC	124-120 (W)	4/23	vs. BOS	7:30 PM
2/5	vs. TOR	123-117 (L)	4/25	vs. PHX	3:30 PM
2/6	@ PHI	124-108 (L)	4/27	@ TOR	7:30 PM
2/9	@ DET	122-111 (L)	4/29	@ IND	7:00 PM
2/10	vs. IND	104-94 (W)	4/30	vs. POR	8:00 PM
2/13	@ GSW	134-117 (W)	5/2	@ MIL	3:30 PM
2/15	@ SAC	136-125 (W)	5/4	@ MIL	7:30 PM
2/16	@ PHX	128-124 (W)	5/6	@ DAL	7:30 PM
2/18	@ LAL	109-98 (W)	5/8	@ DEN	10:00 PM
2/21	@ LAC	112-108 (W)	5/11	@ CHI	8:00 PM
2/23	vs. SAC	127-118 (W)	5/12	vs. SAS	8:00 PM
2/25	vs. ORL	129-92 (W)	5/15	vs. CHI	TBD
2/27	vs. DAL	8:30 PM	5/16	vs. CLE	TBD
3/1	@ SAS	8:30 PM			
3/3	@ HOU	7:30 PM			

[all times Eastern]

**PRONUNCIATION GUIDE:** Barclays Center (BARK-lees), **Chris Chiozza** (Chee-OH-zuh), **Timothé Luwawu-Cabarrot** (TEAM-oh-tay loo-WA-woo cab-uh-RO), **Andre Roberson** (ROB-er-sun), **Landry Shamet** (Sham-it), **Iman Shumpert** (ee-MON), **Jacque Vaughn** (Jock), **Mike D'Antoni** (dan-TONE-ee), **Ime Udoka** (ee-MAY you-DOH-ka), **Royal Ivey** (roy-AL), **Amar'e Stoudemire** (ah-mahr-AY)

**LAST GAME INACTIVES:** Dinwiddie, Durant, Perry

**LAST GAME STARTERS:** Harden, Irving, Brown, Harris, Jordan

**STATUS UPDATES:** **Jeff Green** (right shoulder contusion) is **QUESTIONABLE**. **Kevin Durant** (left hamstring strain), **Reggie Perry** (G League – two-way) and **Spencer Dinwiddie** (partially torn ACL, right knee) are **OUT**.

## TABLE OF CONTENTS:

Section	Page(s)	Section	Page(s)
Nets Roster	2	Games Missed	16
Quick Hits	3-9	Team Highs & Lows	17
Cume Stats	10-11	Individual Highs & Lows	18
Current Opponent	12	Last Time...	19
Next Opponent	13	Records	20
Starting Lineups	14	Back-to-Backs	21
Records by Month and Week	14	Transactions	22
Win/Loss Margins	15	How the Nets Were Built	22
Box Score Breakdown	15	Coaching Staff	23
Inactives Counter	15	Players	24-29

# NETS ROSTER

#	NAME	POS	HT	WT	DOB	COLLEGE/COUNTRY	YRS
1	Bruce Brown	G	6-4	202	08/15/96	Miami/USA	2
4	Chris Chiozza*	G	5-11	176	11/21/95	Florida/USA	2
33	Nicolas Claxton	F/C	6-11	226	04/17/99	Georgia/USA	1
2	Tyler Cook^	F	6-8	255	09/23/97	Iowa/USA	1
26	Spencer Dinwiddie	G	6-5	218	04/06/93	Colorado/USA	6
7	Kevin Durant	F	6-10	225	09/29/88	Texas/USA	13
8	Jeff Green	F	6-8	240	08/28/86	Georgetown/USA	12
12	Joe Harris	G/F	6-6	220	09/06/91	Virginia/USA	6
13	James Harden	G	6-5	220	08/26/89	Arizona State/USA	11
11	Kyrie Irving	G	6-2	199	03/23/92	Duke/USA	9
10	Tyler Johnson	G	6-3	194	05/07/92	Fresno State/USA	6
6	DeAndre Jordan	C	6-11	265	07/21/88	Texas A&M/USA	12
9	Timoth� Luwawu-Cabarrot	G/F	6-7	210	05/09/95	France	4
0	Reggie Perry*	F	6-8	250	03/21/00	Mississippi State/USA	R
22	Andre Roberson^	G/F	6-7	200	12/04/91	Colorado/USA	6
20	Landry Shamet	G	6-4	195	03/13/97	Wichita State/USA	2
21	Iman Shumpert^	G	6-5	215	06/26/90	Georgia Tech/USA	9

\*Signed to a two-way contract

^Signed to a 10-day contract

Head Coach  
 Assistant Coach  
 Assistant Coach  
 Assistant Coach  
 Assistant Coach/Director of Player Development  
 Assistant Coach  
 Assistant Coach/Player Development  
 Assistant Coach  
 Assistant Coach  
 Player Development Assistant  
 Director of Sports Medicine  
 Director of Sport Science  
 Head Athletic Trainer/Physical Therapist  
 Director of Performance Rehabilitation  
 Physiotherapist  
 Head Strength and Conditioning Coach  
 Physical Performance Coach

Steve Nash (Santa Clara)  
 Jacque Vaughn (Kansas)  
 Mike D'Antoni (Marshall)  
 Ime Udoka (Portland State)  
 Adam Harrington (Auburn)  
 Jordan Ott (Penn State)  
 Tiago Splitter (Brazil)  
 Royal Ivey (Texas)  
 Ryan Forehan-Kelly (California)  
 Amar'e Stoudemire (Cypress Creek HS)  
 Les Gelis (La Trobe)  
 Dan Meehan (Australian Catholic)  
 Sebastien Poirier (Salem State)  
 Stefania Rizzo (British Columbia)  
 Andy Barr (Salford)  
 Dan Liburd (Boston University)  
 Daniel Jones (Ballarat)

## PRONUNCIATION GUIDE

Chris Chiozza (chee-OH-zah)  
 Timoth� Luwawu-Cabarrot (TEAM-oh-tay loo-WA-woo cab-uh-RO)  
 Andre Roberson (ROB-er-sun)  
 Landry Shamet (Sham-it)  
 Iman Shumpert (ee-MON)  
 Jacque Vaughn (Jock)  
 Mike D'Antoni (dan-TONE-ee)  
 Ime Udoka (ee-MAY you-DOH-ka)  
 Royal Ivey (roy-AL)  
 Amar'e Stoudemire (ah-mahr-AY)

0	Reggie Perry	8	Jeff Green	20	Landry Shamet
1	Bruce Brown	9	Timoth� Luwawu-Cabarrot	21	Iman Shumpert
2	Tyler Cook	10	Tyler Johnson	22	Andre Roberson
4	Chris Chiozza	11	Kyrie Irving	26	Spencer Dinwiddie
6	DeAndre Jordan	12	Joe Harris	33	Nicolas Claxton
7	Kevin Durant	13	James Harden		

# NETS QUICK HITS

## IF THE NETS WIN

- It would extend Brooklyn's **season-best** win streak to nine.
  - See the chart for a look at the longest winning streaks in the franchise's NBA history. -- >
  - **The Nets' eight-game win streak is the longest active streak in the league, and Brooklyn's longest since a franchise-record-tying 14 straight in 2005-06.**
- It would mark the Nets' 10th win in their last 11 home games (dating back to 1/12 vs. Denver).
- It would be a franchise-record 10th straight win over Western Conference teams.
  - See the chart for the Nets' longest-ever win streaks vs. West teams (*via Elias*). ----- >
  - This is the longest win streak for an East team vs. West teams within a single season since Cleveland (10 straight) and Atlanta (12 straight) in the 2014-15 season (*via Elias*).
- It would be the Nets' third straight home win vs. Dallas, which would mark the Nets' longest home win streak over the Mavs since a series-best nine straight home wins vs. Dallas (1/14/92 – 1/22/00).
  - The two teams met once last season, a 123-111 Mavs victory on 1/2/20 at Dallas.
  - The last time the two teams met in Brooklyn was on 3/4/19, a 127-88 Nets win.

WINS	DATES	SEASON
14	3/12 – 4/6/06	2005-06
14	1/25 – 2/24/04	2003-04
11	12/23/82 – 1/12/83	1982-83
10	12/16/05 – 1/8/06	2005-06
10	12/19/02 – 1/6/03	2002-03
8	2/10 – 2/25/21	2020-21

#	DATES	SEASON(S)
9	1/12 – 2/23/21	2020-21
9	3/12/06 – 11/8/06	2005-06, 2006-07
7	12/12/91 – 1/22/92	1991-92
7	11/19 – 12/20/85	1985-86

## NETS WIN EIGHT STRAIGHT, INCLUDING FIVE STRAIGHT ON WEST COAST

- **GO WEST:** The Nets went **5-0** on their West Coast trip, marking the longest undefeated road trip in franchise history. Brooklyn also became the first East team to win five games in a single road trip, all vs. West teams, since Chicago did from 1/22 – 1/29/10 (*via Elias*).
- **KEY STATS:** See the chart for key stats and league ranks from Brooklyn's eight-game win streak (**LEFT**) and stats and league ranks from prior to this eight-game win streak (**RIGHT**).
- **THREES:** The Nets buried a **franchise-record** 27-of-47 (.574) from distance on 2/15 at Sacramento, tied for the fourth-most 3FGM in NBA history. Brooklyn has made 20+ 3-pointers three times during their winning streak. The franchise-record for games in a season with 20+ 3-pointers made is four (done last season).
- **RECORDS:** Brooklyn is **17-3** when scoring 120+ points, **14-3** when shooting .500 FG % and **14-4** when holding their opponent under 120 points (**7-0** under 100).
  - The Nets are also **17-1** when tied or leading through three quarters.
- **BIG LEADS:** See the chart for a look at the biggest leads held by the Nets and their opponents during the team's current eight-game winning streak. ----- >
  - Five of the eight wins have been decided by double digits, with the average margin of victory in this eight-game streak at 12.9 ppg.

STAT	#	RANK	#	RANK
PPG	122.4	2nd	121.1	2nd
FG %	.514	2nd	.498	1st
3FG %	.433	2nd	.399	4th
3FGM	17.3	1st	14.7	6th
3FGA	39.9	5th	36.7	10th
TOV	11.5	2nd	15.4	26th
OPP PPG	109.5	12th	118.4	29th
OFF. RATING	123.1	3rd	116.7	3rd
DEF. RATING	110.6	11th	114.2	27th
NET RATING	12.5	2nd	2.5	8th

DATE/OPP	NETS LEAD	OPP LEAD	FINAL
2/10 vs. IND	+36	+2	104-94 (W)
2/13 at GSW	+28	+3	134-117 (W)
2/15 at SAC	+28	+4	136-125 (W)
2/16 at PHX	+4	+24	128-124 (W)
2/18 at LAL	+25	+6	109-98 (W)
2/21 at LAC	+15	+6	112-108 (W)
2/23 vs. SAC	+14	+1	127-118 (W)
2/25 vs. ORL	+40	+10	129-92 (W)

## KEY STATS

- See the chart for a look at key stats and league ranks for Brooklyn this season.
- **FOUR FACTORS:** The Nets are first in effective FG % (.589), 10th in FTA rate (.258), 17th in turnover % (.141) and 23rd in offensive rebound % (.241).
- **OPP. FOUR FACTORS:** Brooklyn is 14th in opponent effective FG % (.535), eighth in opponent FTA rate (.225), 28th in opponent turnover % (.125) and 21st in opponent offensive rebound % (.274).
- **ISO:** Brooklyn **leads the league** in points per isolation possession (1.15) and isolation ppg (12.2), while running the **second-most** iso plays/game (10.6). As far back as iso stats have been tracked (2015-16), the highest points per iso possession in a season was 1.12 for Houston in the 2017-18 season.
- **VS. THE WEST:** **The Nets are 11-3 vs. Western Conference teams (8-0 vs. West teams in playoff position).** Only three other East teams are above .500 vs. West teams: **8-6** Bucks, **8-6** Heat and **7-5** Wizards.
  - The Nets finished above .500 vs. Western Conference teams once in the last 14 seasons/since the 2006-07 season (**18-12** in the 2013-14 season).
- **THE BIG THREE:** The Nets are **5-1** in full games KD, Harden and Irving have played together (excluding KD's 19-minute effort on 2/5 vs. Toronto), **7-2** with Harden and Irving but no KD, **3-4** with KD and Irving but no Harden and **2-0** with KD and Harden but no Irving. Brooklyn is also **15-5** in games Harden has appeared in.
- **STARTS:** The Nets have used a **league-high** 19 starting lineups, with 13 Nets drawing at least one start.
- **SCORING:** The Nets tallied 130+ points in a single-season franchise-record eight games this season and their 20 games with 120+ points are tied for the single-season franchise-record, previously set in the 2018-19 season.
  - The Nets have already tied a franchise-record with 10 40-point quarters (previously done in 2016-17).
- **.500 & ABOVE:** See the chart for the teams with the best records vs. teams .500 and above this season. ----- >
  - Brooklyn is **8-2** vs. teams in the top-four in both conferences and 1/2 game out of first in the East.

STAT	#	RANK
PPG	121.4	1st
FG %	.502	1st
3FGM/GAME	15.3	4th
3FGA/GAME	37.5	8th
3FG %	.407	2nd
FTM/GAME	18.3	4th
FTA/GAME	22.6	9th
FT %	.809	6th
APG	27.0	3rd
BPG	5.4	8th
OFF. RATING	118.2	1st
DEF. RATING	113.4	24th
NET RATING	4.8	6th

TEAM	RECORD	%
Nets	10-2	.833
Jazz	10-4	.714
Suns	7-4	.636
Wizards	7-6	.538
Spurs	6-5	.545

## LATE TIPOFF

- Going back 30 years (as far back as Elias has game time records), this will be the first time the Nets have tipped off a home game at 8:30 p.m. or later.

# NETS QUICK HITS

## LEAGUE LEADERS

- **Kevin Durant** is fifth in ppg (29.0 ppg), seventh in FTM/game (6.6), eighth in FTA/game (7.6) and fourth in offensive rating (120.8).
- **Kyrie Irving** is ninth in ppg (27.4), 10th in FT % (.899) and **leads the league** in offensive rating (121.8).
- **James Harden leads the league** in apg (11.1) and mpg (37.7), is third in assist % (42.9%), 10th in FTM/game (6.0), 10th in FTA (6.9), fourth in triple-doubles (six) and tied for sixth in double-doubles (22).
- **DeAndre Jordan leads the league** in effective FG % (.779). **Joe Harris** is third (.699).
- **Joe Harris leads the league** in 3FG % (.509), is tied for fourth in the NBA in 3-pointers (116) and is sixth in offensive rating (119.6).
  - Harris **leads the league** in catch-and-shoot 3FGM (105-of-185) and catch-and-shoot 3FG % (.568) – *min. 50 catch-and-shoot 3FGA.*
- **James Harden** (7.9), **Kyrie Irving** (4.7) and **Kevin Durant** (4.2) are first, fifth and ninth in isolation ppg.

## TRIO OF ALL STARS IN BROOKLYN

- **Kevin Durant** and **Kyrie Irving** have been selected as All-Star starters. Durant has been named an All-Star for the 11th time (each of the last 11 seasons he's played in, dating back to 2010), and has been selected as a starter for the ninth time. Irving has been selected for the seventh time (fifth time as a starter). Durant (left hamstring strain) will be sidelined for the game.
  - See the chart for a look at players who were selected as All-Star starters in the franchise's NBA history (note: the players listed were selected as starters; not included are players who were later named starters as injury replacements). ----- >
- See the chart for a look at the only duos (since 2000) that have been named All-Stars in their first seasons playing with a new team. ----- >
  - Harden earned his ninth straight All-Star selection (2013-21), representing the second-longest active streak of All-Star selections in the league, trailing only **LeBron James'** 17 straight selections.
- KD, Harden and Irving are the first Eastern Conference trio to be selected as All-Stars in the same season since **LeBron James**, Irving and **Kevin Love** with Cleveland in 2017.

PLAYER	YEAR	LOCATION
<b>Kevin Durant</b>	<b>2021</b>	<b>Atlanta</b>
<b>Kyrie Irving</b>	<b>2021</b>	<b>Atlanta</b>
Jason Kidd	2008	New Orleans
Vince Carter	2005	Denver
Kenny Anderson	1994	Minnesota
Derrick Coleman	1994	Minnesota

PLAYER 1	PLAYER 2	TEAM	SEASON
<b>Kevin Durant</b>	<b>James Harden</b>	<b>Nets</b>	<b>2020-21</b>
LeBron James	Chris Bosh	Heat	2010-11
Kevin Garnett	Ray Allen	Celtics	2007-08
Tracy McGrady	Grant Hill	Magic	2000-01

## KYRIE IRVING

- **2020-21:** **Kyrie Irving** has tallied 25+ points in 18 of the 24 games he's appeared in this season, including seven games with 30+ points.
  - Irving is averaging 27.4 ppg (.521 FG, .398 3FG, .899 FT), 4.7 rpg, 5.9 apg and 1.2 spg in 35.3 mpg in 24 games.
  - Irving has an offensive rating of **121.8**, defensive rating of **111.9** and net rating of **9.9**. He's **+185** this season.
- **2/15 at SAC:** Irving tallied a season-high 40 points (15-of-22 FG, 9-of-11 3FG) in 31 minutes.
  - The 3FGM were the second-most in a game in his career (high: 11 on 1/28/15 with Cleveland vs. Portland), and tied for the third-most in a game in Nets history, trailing **Deron Williams** (11 on 3/8/13 vs. Washington) and **Joe Johnson** (10 on 12/16/13 vs. Philadelphia).
  - Irving has notched four 40-point games as a Net. The only players in franchise history with more 40-point games are **Vince Carter** (17), **John Williamson** (eight) and **Bernard King** (five).
- **2/10 vs. IND:** Irving posted 35 points (8-of-17 FG, 17-of-17 FT), four boards and eight assists in 35 minutes. The FTM and FTA both represented **career-highs**. See the chart for the most free throws made without a miss by a player in franchise history. ----- >
- **50/40/90:** See the chart for a look at the only players in NBA history to average 25.0 ppg on 50/40/90 shooting over a full season. ----- >
- **PACING AHEAD:** Irving is currently averaging **career-highs** in ppg, FG %, offensive rating, net rating and effective FG % (.589).
- **HOT SHOOTING:** Irving is shooting .536 (52-of-97) from midrange this season, which **leads the league** among all players in midrange FG % (min. 50 attempts), and .568 (63-of-111) in the paint (non-restricted area), good for fourth-best (min. 50 FGA and **first among guards**).
- **PULL-UP:** Irving is averaging 10.5 pull-up ppg (fourth in the league), while shooting .493 FG % on pull-up jumpers, **representing the second-highest FG % on pull-up jumpers** among 59 players who are attempting five or more pull-up jumpers/game, trailing only **DeMar DeRozan** (.500).
- **50:** Irving posted two 50-point games last season. He's responsible for two of the nine 50-point games in Nets history, and is the only Net with two.

PLAYER	FT	OPP	DATE
Deron Williams	21-of-21	at CHA	3/4/12
<b>Kyrie Irving</b>	<b>17-of-17</b>	<b>vs. IND</b>	<b>2/10/21</b>
Devin Harris	17-of-17	at PHX	11/30/08

PLAYER	TEAM	PPG	SHOOTING	SEASON
Stephen Curry	GSW	30.1	.504, .454, .908	2015-16
Larry Bird	BOS	29.9	.527, .414, .916	1987-88
Kevin Durant	OKC	28.1	.510, .416, .905	2012-13
Larry Bird	BOS	28.1	.525, .400, .910	1986-87

## WRAPPING UP THE MONTH – FEBRUARY

- **RANKS:** See the chart for the highest apg for a Net in a month all-time (min. 10 games played), the highest 3FG % for a Net in a month all-time (min. 50 3FGA) and the highest ppg for the Nets in a month all-time (min. 10 games played).

PLAYER	APG	MONTH/YR	PLAYER	3FG %	MONTH/YR	PPG	MONTH/YR
Kenny Anderson	12.1	Dec. 1994	Joe Harris	.565	Dec. 2018	<b>122.4</b>	<b>Jan. 2021</b>
<b>James Harden</b>	<b>11.1</b>	<b>Feb. 2021</b>	<b>Joe Harris</b>	<b>.545</b>	<b>Feb. 2021</b>	<b>119.9</b>	<b>Feb. 2021</b>
Jason Kidd	10.9	Dec. 2001	Joe Harris	.526	Jan. 2018	117.3	Feb. 1980
Jason Kidd	10.7	Dec. 2007	Deron Williams	.490	Feb. 2013	115.0	Jan. 2019
Lester Conner	10.7	Feb. 1989	Kerry Kittles	.490	Mar. 2000	113.5	Jan. 1987

# NETS QUICK HITS

## HARDEN IN BROOKLYN

- **AS A NET:** James Harden has averaged 24.9 ppg (.492 FG, .422 3FG, .858 FT), 8.5 rpg, 11.4 apg and 1.2 spg in 38.3 mpg in 20 games.
  - The Nets are **15-5** in games Harden has appeared in (**8-1** at home).
  - **Examining Harden's stats since he joined the Nets, he'd be on pace to set new career highs in FG %, 3FG %, effective FG % (.593), rpg, apg, offensive rating (120.9) and assist-to-turnover ratio (2.73).**
  - **Harden's usage rate as a Net (26.4%) would be his lowest since the 2011-12 season with Oklahoma City (21.3%).**
  - There have been just two instances of a Net averaging 10.0+ apg in a season all-time: **Kevin Porter** (10.8 apg in 1977-78) and **Jason Kidd** (10.4 apg in 2007-08).
- **FIRST 20:** See the chart for the only players to average 20.0+ ppg and 10.0+ apg in their first 20 games with a new team in NBA history.
  - See the chart for the highest apg posted by a player in their first 20 games with a new team all-time. ----- >
  - **Harden is the first player in franchise history to average 20.0+ ppg and 10.0+ apg in any 20-game stretch.**
- **FEB:** Harden enters tonight's game vs. Dallas averaging 25.3 ppg and 11.1 apg in Feb. There has been one instance in franchise history of a player averaging 20.0+ ppg and 10.0+ apg in a month (min. 10 games): **Kenny Anderson** averaged 20.5 ppg and 10.6 apg in 13 games in Dec. 1993.
- **POW:** Harden earned the 26th Player of the Week honor of his career, and his second as a Net, for games played from 2/15 – 2/21. He's now the first Net to earn two Player of the Week honors in the same season since **Brook Lopez** did so in the 2014-15 campaign.
- **STREAK:** Harden had a double-double in 13 straight games (1/27 – 2/23), setting a franchise record for consecutive games with a double-double.
- **LAST EIGHT:** Harden has averaged 26.8 ppg (.493 FG, .479 3FG, .816 FT), 9.4 rpg, 10.6 apg and 1.3 spg in 36.8 mpg, with six double-doubles (two triple-doubles). Harden is a team-high **+105** in 295 minutes during Brooklyn's eight-game winning streak.
- **2/23 vs. SAC:** Harden recorded his sixth triple-double as a Net with 29 points, 11 boards and 14 assists in 41 minutes.
  - **Jason Kidd** recorded five or more triple-doubles in six seasons as a Net. Harden is now the only other player in franchise history to register five or more double-doubles in a single season.
  - Harden is eighth in NBA history in triple-doubles with 52. **Larry Bird** is seventh with 59.
  - See the chart for a look at the leaders in triple-doubles in Nets history. ----- >
- **2/16 at PHX:** Harden totaled his Nets high of 38 points (14-of-22 FG, 5-of-11 3FG, 5-of-5 FT), seven boards and 11 assists in 37 minutes.
  - Harden buried a clutch 27-foot 3-pointer from the top of the arc to give Brooklyn the lead with 31.4 seconds to go, then iced the game with a pair of free throws, sealing a thrilling 24-point comeback victory.
  - Harden has posted 30+ points and 10+ assists in a game 89 times in his career, tied for the second-most such games in NBA history with **LeBron James**, trailing only **Oscar Robertson** (224).
  - Harden's four games with 30+ points and 10+ assists are the most in a season for a Net since **Devin Harris** in the 2008-09 season (four). The franchise record for games with 30+ points and 10+ assists in a season is five (**Kenny Anderson**, 1993-94).
- **2/13 at GSW:** Harden totaled 19 points, eight boards and a Nets season-high 16 assists in 35 minutes.
  - Harden has recorded 20 points/assists double-doubles this season (16 in 20 games as a Net). No other player has more than 15 points/assists double-doubles this season (**Trae Young**).
  - The 16 points/assists double-doubles for Brooklyn are the most in a season for a Net since **Deron Williams** (21 – 2012-13 season).
  - The 16 assists were the most posted by a Net since D-Will handed out 20 assists on 3/30/12 at Golden State.
- **DYNAMIC DUO:** KD and Harden have tallied 30+ points in the same game three times this season: 1/16 vs. Orlando (Harden's Nets debut), 1/18 vs. Milwaukee and 1/27 at Atlanta.
  - **KD and Harden have tallied 30+ points in the same game three times. That's already a franchise record for 30-point games recorded by the same duo in a single season in Nets history. See the chart for the only instances in Nets history of two players scoring 30+ points in the same game multiple times in a season.**
- **1/16 vs. ORL:** **Harden became the first player in NBA history with a 30-point triple-double in a player's debut with a new team**, notching 32 points, 12 boards, 14 assists and four steals in 40 minutes. His 14 assists set a record for assists in a Nets debut.
  - The only Nets with multiple 30-point triple-doubles all-time are **Jason Kidd** (three) and **Derrick Coleman** (two).

PLAYER	TEAM	PPG	APG	SEASON	DATES
James Harden	Nets	24.9	11.4	2020-21	1/16 – 2/25/21
Guy Rodgers	Bulls	21.1	12.3	1966-67	10/15 – 11/18/66

PLAYER	TEAM	APG	SEASON	DATES
Guy Rodgers	Bulls	12.3	1966-67	10/15 – 11/18/66
James Harden	Nets	11.4	2020-21	1/16 – 2/25/21
Norm Nixon	Clippers	10.9	1983-84	10/28 – 12/4/83
John Lucas	Warriors	10.8	1978-79	10/14 – 11/23/78
Mark Jackson	Nuggets	10.7	1996-97	11/1 – 12/10/96

PLAYER	#
Jason Kidd	61
James Harden	6
Shawn Bradley	5
Kenny Anderson	5

PLAYER 1	PLAYER 2	#	SEASON
Kevin Durant	James Harden	3	2020-21
Vince Carter	Devin Harris	2	2008-09
Stephon Marbury	Keith Van Horn	2	1999-00
Buck Williams	Orlando Woolridge	2	1986-87
Bernard King	John Williamson	2	1978-79
Bernard King	John Williamson	2	1977-78

## CLOSING TIME

- **Kevin Durant** (7.9), **James Harden** (6.8) and **Kyrie Irving** (6.7) are first, seventh and eighth in the league in fourth-quarter scoring this season.
  - Since quarter stats were first tracked (1996-97), the highest fourth-quarter ppg a Net has ever posted was 7.3 fourth-quarter ppg for **Vince Carter** in the 2005-06 season.
- See the chart for the Nets' fourth quarter stats & league ranks this season vs. last season. ----- >

STAT	20-21	RANK	19-20	RANK
PTS/4Q	29.8	1st	26.0	28th
FG %	.503	1st	.427	29th
3FG %	.416	1st	.299	30th
FT %	.840	2nd	.731	25th
MARGIN	+50	4th	-96	29th

# NETS QUICK HITS

## ELITE TRIO

- **Kevin Durant, James Harden and Kyrie Irving** have combined for 27 All-Star appearances, 18 All-NBA selections, seven scoring titles, three championships and two MVP awards.
- **VS. THE WEST:** In nine games vs. Western Conference opponents this season, Irving has averaged 27.4 ppg (.556 FG, .492 3FG), 5.0 rpg, 5.0 apg and 1.4 spg in 33.3 mpg (+132), scoring 25+ points seven times and leading Brooklyn to a perfect **9-0** record.
  - In eight games vs. Western Conference opponents as a Net this season, **Harden has averaged a near triple-double** - 27.9 ppg (.528 FG, .478 3FG, .837 FT), 9.6 rpg, 12.3 apg and 1.3 spg in 37.7 mpg (+112), with eight double-doubles and four triple-doubles, leading Brooklyn to a perfect **8-0** record.
  - In five games vs. Western Conference opponents this season, Durant has averaged 28.0 ppg (.563 FG, .391 3FG, .868 FT), 7.8 rpg and 5.2 apg in 34.0 mpg (+55), leading Brooklyn to a **4-1** record.

## KD'S PROLIFIC START

- **Kevin Durant** is averaging 29.0 ppg (.524 FG, .434 3FG, .869 FT), 7.3 rpg, 5.3 apg and 1.4 bpg in 35.8 mpg in 19 games (+159), with an offensive rating of **120.8**, defensive rating of **110.6** and net rating of **10.2**. He's also registered six double-doubles this season.
  - KD has missed each of the last six games (left hamstring strain) and will be sidelined through the All-Star break.
- **ALL-TIME:** *Durant is just the second player in NBA history to average 30.0+ ppg through his first 15 games with a new team, joining Wilt Chamberlain, who averaged 36.9 ppg in the first 15 games of his career with the Philadelphia Warriors in the 1959-60 season.*
- **20-PT STREAK:** Durant tallied 20+ points in each of his first 17 games of the season, **marking the most consecutive 20-point games KD recorded to start a season in his career**, and the most consecutive 20-point games to begin a season in Nets history. He's tallied 20+ points in 18 of 19 games.
- **30-PT GAMES:** KD's nine 30-point games this season are already more than any Net posted all of last season (seven, Dinwiddie and Irving).
- **PACING AHEAD:** KD is posting **career-best** numbers in 3FG % (.434), 3FGM/game (2.6) and offensive rating (120.8), while posting the second-best FG % (.524) and effective FG % (.592) and third-best ppg (29.0) and bpg (1.4) of any season in his career.
  - KD's 7.6 FTA/game are his highest in a season since the 2013-14 season (9.9).
  - His usage rate (30.2%) is his highest since the 2013-14 season with OKC (32.2%).
- **NBA HISTORY:** See the chart for a look at his ascent on the NBA's all-time scoring list. ----- >
  - KD is third among active players in points, trailing **LeBron James** and **Carmelo Anthony**.
- **3FGM:** Durant is 27th on the NBA's all-time 3FGM list (1,619). Next up: **Paul George** (1,678).
- **ALL-NBA:** KD has earned nine All-NBA selections in his career. In Nets NBA history, five players have earned a total of eight All-NBA nods: **Jason Kidd** (three), **Derrick Coleman** (two) and **Stephon Marbury, Drazen Petrovic and Buck Williams** (one apiece).
- **POW:** KD earned his first Player of the Week honor as a Net (for games played from 1/11 – 1/17). The honor was the 27th of his career. Only **LeBron James** (64) and **Kobe Bryant** (33) have more Player of the Week honors than KD (the award was introduced ahead of the 1979-80 season).
- **HIGH-SCORING:** Durant has averaged at least 25.0 ppg in each of the last 11 seasons he's played in (every season of his NBA career except for his rookie campaign, when he averaged 20.3 ppg en route to Rookie of the Year honors, and the 2019-20 campaign, which he missed due to injury).
  - See the chart for the highest ppg posted by a player in NBA history. ----- >
- **POINTS:** See the chart for the only players to win a scoring title and play for the Nets.
  - The only players in NBA history with more scoring titles than Durant's four are **Michael Jordan** (10) and **Wilt Chamberlain** (seven). **George Gervin** and **Allen Iverson** also won four scoring titles apiece.
- **RARE SHOOTING LINE:** KD holds a career shooting line of .493 FG %, .382 3FG % and .882 FT %. One other player in NBA history shot .490+ FG %, .380+ 3FG % and .880+ FT %: Nets head coach, **Steve Nash**, who shot .490 FG %, .428 3FG % and .904 FT %.
- **MVPs:** See the chart for MVPs who have played for the Nets all-time.
- **FINALS MVPs:** KD won back-to-back Finals MVPs in 2017 and 2018, while helping lead the Warriors to back to back titles. He's one of 11 players in NBA history to win multiple Finals MVPs, and one of only six to win back-to-back Finals MVPs: **LeBron James** (2012-13), **Kobe Bryant** (2009-10), **Shaquille O'Neal** (2000-02), **Michael Jordan** (1991-93 and 1996-98) and **Hakeem Olajuwon** (1994 and 1995).
- **THRU 10:** See the charts for the players to score the most points in their first 10 games with a new team in NBA history (**left**), the players with the most points in their first 10 games of a season in Nets history (**center**) and players with the most points in their first 10 games as a Net in the franchise's history (**right**).

RANK	PLAYER	PTS
25	Allen Iverson	24,368
26	Charles Barkley	23,757
27	Kevin Durant	23,491

PLAYER	PPG
Michael Jordan	30.1
Wilt Chamberlain	30.1
Elgin Baylor	27.4
Kevin Durant	27.1
LeBron James	27.0
Jerry West	27.0

PLAYER	PTS TITLE	TEAM	NET
James Harden	2018-20	Rockets	2021-present
Kevin Durant	2010-12, 2014	Thunder	2019-present
Bernard King	1985	Knicks	1977-79, 1992-93
Bob McAdoo	1974-76	Braves	1980-81
Nate Archibald	1973	Kings	1976-77
Rick Barry	1967	Warriors	1970-72 (ABA)

PLAYER	MVP	TEAM	NET
James Harden	2017-18	HOU	2021-present
Kevin Durant	2013-14	OKC	2019-present
Kevin Garnett	2003-04	MIN	2013-15
Julius Erving	1980-81	PHI	1973-76 (ABA)
Bob McAdoo	1974-75	BUF	1980-81

PLAYER	TEAM	PTS	DATES	PLAYER	PTS	SEASON	PLAYER	PTS	DATES
Wilt Chamberlain	PHI Warriors	371	10/24 – 11/15/59	Kevin Durant	307	2020-21	Kevin Durant	307	12/22/20 – 1/16/21
Kevin Durant	Nets	307	12/22/20 – 1/16/21	Kyrie Irving	297	2019-20	Kyrie Irving	297	10/23 – 11/12/19
Dominique Wilkins	Clippers	304	2/27 – 3/17/94	Stephon Marbury	282	2000-01	Bernard King	263	10/18 – 11/11/77

# NETS QUICK HITS

## REUNITED IN BROOKLYN

- The trade that brought **James Harden** to Brooklyn reunites Harden with **Kevin Durant**. The two played together for three seasons (2009-12) in Oklahoma City (the first three seasons of Harden's career), making a Finals appearance (2012) and two Western Conference Finals trips (2011-12).
  - Harden also made a pair of Western Conference Finals with Houston (2015 and 2018).
- **SCORING**: KD and Harden have combined for seven of the last 11 scoring titles, dating back to the 2009-10 season. KD has won four (2010-12 and 2014), while Harden has won each of the last three (2018-20). **They are the last two players to win three straight scoring titles**. The only other players to win three straight scoring titles since the merger (1976-77) are **Michael Jordan** (two times) and **George Gervin**.
  - **They are two of nine players in NBA history to win three or more scoring titles and are the first teammates in NBA history who had each previously won three scoring titles.**
  - Since Harden joined Houston (2012-13), he has the highest ppg in the NBA (29.4). KD is second (27.7).
- **TEAMMATES**: See the chart for the only pairs of teammates in NBA history each with previous multiple scoring titles (via Elias). ----- >
- **MVPs**: Both players are former MVPs: Harden (2018) & KD (2014).
  - **Harden is the only player to rank in the top-three in MVP voting in each of the last four seasons** (see the chart for his MVP finish in the last four seasons).

PLAYER 1	PLAYER 2	TEAM	SEASON(S)
Kevin Durant	James Harden	Nets	2020-21
James Harden	Russell Westbrook	Rockets	2019-20
Kareem Abdul-Jabbar	Bob McAdoo	Lakers	1981-85
Wilt Chamberlain	Paul Arizin	Warriors	1959-62
Paul Arizin	Neil Johnston	Warriors	1951-52, '54-59

SEASON	RANK
2016-17	2nd
2017-18	1st
2018-19	2nd
2019-20	3rd

## HARDEN ARRIVES

- **ALL-NBA**: Harden has earned All-NBA First Team honors six times, tied with KD for the second-most among active players, trailing only **LeBron James'** NBA-record 13 first-team selections.
  - KD and Harden are the first teammates who were each six-time All-NBA First Team selections since **Kareem Abdul-Jabbar** (10) and **Magic Johnson** (six) with the Lakers in the 1988-89 season (via Elias).
- **ASSIST KING**: Harden was the league leader in assists in 2017, and is one of just six players in NBA history to win scoring and assist titles, joining, **Nate Archibald**, **LeBron James**, **Oscar Robertson**, **Jerry West** and **Russell Westbrook**.
- **SIXTH MAN**: Harden won the Sixth Man of the Year award in his final season in OKC (2011-12) and earned MVP honors in 2017-18. He's one of just two players in NBA history to win both awards, joining **Bill Walton** (MVP in 1977-78 with Portland & Sixth MOY in 1985-86 with Boston).
- **DURABLE**: Harden entered the league in 2009-10, and has played in 861 of a possible 906 regular season games in his career.
  - No one has appeared in more regular season games since the 2009-10 season than Harden, and only **LeBron James** has appeared in more regular season and postseason games combined in that timeframe.
- **RANKS**: See the chart for a look at where Harden ranks all-time in 3-pointers made, free throws attempted, points and assists:
  - Harden is 13th in NBA history in FTM, trailing only **LeBron James** among active players.
  - He's fourth among active players in points, trailing James, **Carmelo Anthony** and **Kevin Durant**.
  - Harden is sixth among active players in assists, trailing **Chris Paul**, James, **Russell Westbrook**, **Rajon Rondo** and **Kyle Lowry**.

RANK	PLAYER	3FGM	RANK	PLAYER	FTA	RANK	PLAYER	PTS	RANK	PLAYER	ASTS
1	Ray Allen	2,973	23	Hakeem Olajuwon	7,621	31	Elgin Baylor	23,149	45	Chauncey Billups	5,636
2	Stephen Curry	2,657	24	Carmelo Anthony	7,534	32	Clyde Drexler	22,195	46	Michael Jordan	5,633
3	Reggie Miller	2,560	25	<b>James Harden</b>	<b>7,530</b>	33	Gary Payton	21,813	47	Allen Iverson	5,624
4	Kyle Korver	2,450	26	Dwyane Wade	7,463	34	Larry Bird	21,791	48	<b>James Harden</b>	<b>5,565</b>
5	<b>James Harden</b>	<b>2,414</b>	27	Dominique Wilkins	7,438	35	<b>James Harden</b>	<b>21,658</b>	49	Mike Bibby	5,517

- **HIGH-SCORING**: Entering this season, Harden averaged at least 30.0 ppg in each of the previous three seasons (2017-20). He's the first player to average 30.0+ ppg in three straight seasons since **Michael Jordan** did it in seven straight seasons from 1986-93.
- **2020-21**: Harden and **Tracy McGrady** are the only players in the last 45 seasons (since the merger in 1976-77) to win a scoring title and change teams the next season. McGrady won the 2003-04 scoring title with Orlando and was traded to Houston the following offseason.

## BRUCE BROWN ON THE INSIDE

- See the chart for Brown's FG % in the restricted area, and from 2-point range, this season, as compared to his first two NBA seasons in Detroit.
- **LAST THREE**: Brown has scored in double figures in a **season-high** three straight games, averaging 18.7 ppg (.719 FG, .889 FT), 5.3 rpg, 2.3 apg and 1.7 spg in 28.4 mpg (+37).
- **2/23 vs. SAC**: Brown tallied a **career-high** 29 points (11-of-13 FG, 2-of-3 3FG and 5-5 FT) in 25 minutes. This marked his third-career 20-point game.
- **RECORDS**: The Nets are **8-1** this season when Brown scores in double digits, and **13-4** when he starts.
- **STARTER**: In 17 starts, Brown is averaging 10.4 ppg (.598 FG), 5.4 rpg and 1.7 apg in 24.8 mpg.

STAT	'20-21	'18-20
RESTRICTED AREA FG %	<b>.739</b> (68-of-92)	<b>.541</b> (199-of-368)
2-POINT FG %	<b>.645</b> (91-of-141)	<b>.465</b> (266-of-572)

## LANDRY SHAMET CONTRIBUTES

- **BY MONTH**: See the chart for **Landry Shamet's** key stats by month this season. ----- >
- **2/25 vs. ORL**: Shamet tallied 19 points (his second-highest total of the season) in 29 minutes. He tied a season-high by making 5-of-9 from 3-point range, grabbed a **career-high** nine boards and was a **season-best +30**.

MONTH	PPG	FG %	3FGM-3FGA	3FG %
Feb.	10.7	.426	30-of-72	.417
Jan.	6.0	.346	16-of-49	.327
Dec.	5.5	.344	5-of-20	.250



# NETS QUICK HITS

## HARRIS STAYS SOLID

- **SINCE 2017:** See the chart for a look at the players with the highest 3FG % in the league since the start of the 2017-18 season, with a minimum of 1,000 3FGA. ----- >
- **STREAKING:** Joe Harris has made at least one 3-pointer in a *franchise-record* 58 straight home games, dating back to 2/25/19 vs. San Antonio. *He's also the only Net to appear in every game this season.*
- **LIGHTS OUT:** Harris is currently shooting .534 FG % and .509 3FG % while attempting 6.7 3FG/game. *No player in NBA history has shot .500 3FG % while attempting five or more 3-pointers in a full season.*
- **FASTEST TO 100:** Harris buried his 100th 3-pointer of the season in his 31st game on 2/18 at L.A. Lakers, *marking the fastest a Net has reached 100 threes in a season in franchise history.* The previous record was 41 games, done by Harris (2019-20), Taurean Prince (2019-20), D'Angelo Russell (2018-19) and Allen Crabbe (2017-18).
  - See the chart for how many games it took Harris to reach 100 3-pointers by season since joining the Nets.
- **LAST EIGHT:** During Brooklyn's eight-game win streak, Harris has averaged 16.3 ppg (.592 FG, .556 3FG, .833 FT), 3.4 rpg and 1.1 apg in 29.0 mpg (+84).
  - He's made six or more threes five times this season. He did so six times in his first six seasons combined.
- **LOCATIONS:** See the chart for Harris' 3FG % from above-the-break, the corners, on 'wide open' attempts (defined as the closest defender being six or more feet away) and on catch-and-shoot threes in his five seasons in Brooklyn.

PLAYER	3FG %
Joe Harris	.451
Stephen Curry	.423
Klay Thompson	.420
Joe Ingles	.416
J.J. Redick	.414

SEASON	GAMES
2020-21	31
2019-20	41
2018-19	42
2017-18	54
2016-17	N/A

STAT	2020-21	2019-20	2018-19	2017-18	2016-17
ABOVE-THE-BREAK	.506 (86-of-170)	.402 (134-of-333)	.466 (151-of-324)	.447 (123-of-275)	.360 (59-of-164)
CORNERS	.517 (30-of-58)	.521 (38-of-73)	.516 (32-of-62)	.325 (27-of-83)	.456 (26-of-57)
WIDE OPEN	.600 (45-of-75)	.539 (62-of-115)	.486 (90-of-185)	.462 (66-of-143)	.379 (39-of-103)
CATCH-AND-SHOOT	.568 (105-of-185)	.446 (139-of-312)	.481 (155-of-322)	.417 (123-of-295)	.394 (71-of-180)

- *Harris leads the NBA in all four categories (min. 50 attempts in all four categories).*
- **ELITE:** Harris *led the league* in 3FG % (.474) in 2018-19, becoming the first Net to lead the league in 3FG %. He broke the Nets single-season record for 3FG %, previously held by **Drazen Petrovic** (.449 in 1992-93). Harris won the 3-Point Contest at All-Star weekend, becoming the third player to lead the league in 3FG % & win the 3-Point Contest in the same season (**Jason Kapono** in 2008 & 2007 & **Tim Legler** in 1996).
  - Harris, **Seth Curry** & **Davis Bertans** are the only players to finish in the NBA's top 10 in 3FG % in each of the last two seasons – 2018-20 (Harris ranked seventh last season, shooting .424 3FG%).
- **NETS HISTORY:** Harris finished seventh in the league in 3FG % in 2019-20 (.424), becoming just the second player in Nets history to finish in the league's top-10 in 3FG % in multiple seasons (Petrovic finished second and third respectively in 1992 and 1993).
  - See the chart for a look at single-season 3FGM leaders in Nets history. ----- >
- **NBA HISTORY:** Harris is second among active players (fourth among all players) in 3FG % (.437), trailing only **Steve Kerr**, **Seth Curry**, and **Hubert Davis**, *and Harris' 3FG % is the best in Nets history (.442), ahead of Petrovic (.437).*
- **LEAD:** See the chart for a look at Harris' season-by-season improvements as a Net.
- **150 3FGM:** Harris is the only player in Nets history to make 150+ 3-pointers in consecutive seasons (2017-20) and is the only player in franchise history to make 150+ 3-pointers in three different seasons (he made 172 last season).
  - The only players to make 150+ 3FG and shoot .400+ 3FG% in each of the last three seasons (2017-20) are Harris and **Bojan Bogdanovic**.

RANK	PLAYER	SEASON	3FGM
1	D'Angelo Russell	2018-19	234
2	Allen Crabbe	2017-18	201
3	Joe Harris	2018-19	183
4	Joe Harris	2019-20	172
5	Deron Williams	2012-13	169

STAT	20-21	19-20	18-19	17-18	16-17
PPG	15.1	14.5	13.7	10.8	8.2
FG %	.534	.486	.500	.491	.425
3FG %	.509	.424	.474	.419	.385
3FGM	3.4	2.5	2.4	1.9	1.6
3FGA	6.7	5.9	5.1	4.6	4.3
OFF. RATING	119.6	110.8	109.6	105.1	97.9
DEF RATING	111.0	109.9	111.2	108.4	109.1
NET RATING	8.6	0.9	-1.6	-3.3	-11.2
+/-	+214	+86	-78	-120	-284
MPG	31.0	30.8	30.2	25.3	21.9

## UNCLE JEFF CHECKS IN

- **LAST 19:** Jeff Green has averaged 11.7 ppg (.481 FG, .412 3FG, .842 FT), 4.3 rpg and 1.6 apg in 30.4 mpg since 1/16 vs. Orlando (**James Harden's** first game as a Net).
  - Green has scored in double digits in 15 of his last 19 games after doing so twice in his first 13 games of the season. He missed his first two games of the season (right shoulder contusion) from 2/23 – 2/25.
- **SHOOTING:** Green is 47-of-103 (.456) on catch-and-shoot threes this season (.354 on such shots last season), and has made 34-of-70 (.486) of his 'wide open' threes (defined as the closest defender being six or more feet away). He shot 36-of-105 (.343) on wide open threes last season.
- **2020-21:** Green boasts career-best marks for FG % (.500), 3FG % (.422), effective FG % (.613) and offensive rating (118.2).

## DEANDRE ON THE GLASS & IN THE PAINT

- **DeAndre Jordan** is the NBA's all-time leader in FG %, shooting .672 FG %. He led the league in FG % in five consecutive seasons (2012-17).
- **LAST THREE:** Jordan has averaged 10.3 ppg (.700 FG), 10.0 rpg and 2.7 bpg in 30.6 mpg. He tipped in a missed **Kyrie Irving** 3-pointer that proved to be the game-winner on 2/21 at L.A. Clippers.
- **TOTAL BOARDS:** Jordan is 43rd in NBA history (*second among active players*) in rebounds (9,685). Next up: **Sam Lacey** (9,687).
- **OFF. BOARDS:** Jordan is ranked 34th in NBA history (*third among active players*) in offensive boards (2,857). Next up: **Vlade Divac** (2,881).
- **BLOCKS:** Jordan is 42nd in NBA history (*fourth among active players*) in blocks (1,449). Next up: **Hot Rod Williams** (1,456).



# NETS QUICK HITS

## FRANCHISE LEADERBOARD

- See the chart for a look at the Nets' all-time 3-pointers made list. ----- >

RANK	PLAYER	#
1	Jason Kidd	813
2	Joe Harris	706
3	Kerry Kittles	687

## STEVE NASH AT THE HELM

- **Steve Nash**, winner of the league's MVP award in 2005 and 2006 with the Phoenix Suns, is just the fifth former player to win multiple MVP awards

PLAYER	TEAM	MVPS	YEARS	COACH	YEARS
Steve Nash	Suns	2	2005-06	Nets	2020-present
Larry Bird	Celtics	3	1984-86	Pacers	1997-2000
Magic Johnson	Lakers	3	1987, 1989-90	Lakers	1994 (16 games)
Bill Russell	Celtics	5	1958, 1961-63, 1965	Celtics/Sonics/Kings	1966-69, 1973-77, 1987-88
Bob Pettit	St. Louis Hawks	2	1956, 1959	St. Louis Hawks	1962 (6 games)

and become a head coach ([see chart](#)).

- **CANADA'S OWN**: Nash is the second Canadian to ever become an NBA head coach, joining **Jay Triano**, who served as head coach of the Raptors (2008-11) and Suns (2017-18).
- **THE STAFF**: Nash's staff features two former head coaches, **Jacque Vaughn** (fifth season in Brooklyn) and **Mike D'Antoni** (first season), along with **Ime Udoka** (first season), **Adam Harrington** (fifth season), **Jordan Ott** (fifth season), **Tiago Splitter** (third season/second as an assistant coach), **Royal Ivey** (first season), **Ryan Forehan-Kelly** (fifth season/first as an assistant coach) & **Amar'e Stoudemire** (first season).
  - Vaughn, D'Antoni, Udoka, Harrington, Splitter, Ivey and Stoudemire all played in the NBA. Forehan-Kelly played overseas and in the NBA G League.

## NOTABLES IN THE DRAFT

LOTTERY	1 <sup>ST</sup> RD NON-LOTTERY	2 <sup>ND</sup> RD	UNDRAFTED
Irving (#1) – 2011	Shumpert (#17) – 2011	Claxton (#31) – 2019	Cook – 2019
Durant (#2) – 2007	Luwawu-Cabarrot (#24) – 2016	Harris (#33) – 2014	Chiozza – 2018
Harden (#3) – 2009	Roberson (#26) – 2013	Jordan (#35) – 2008	Johnson – 2014
Green (#5) – 2007	Shamet (#26) – 2018	Dinwiddie (#38) – 2014	
		Brown (#42) – 2018	
		Perry (#57) – 2020	

## TENURE TRACK

- See the chart for a look at the number of seasons each Net has played in the NBA, and each returning player's number of seasons in Brooklyn.
- **NOTE**: **Joe Harris** is the longest-tenured Net (he was acquired in the summer of 2016). **Spencer Dinwiddie** joined the Nets on 12/8/16 from the Windy City Bulls, making him the second-longest-tenured Net.

PLAYER	NBA YRS	NETS YRS	PLAYER	NBA YRS	NETS YRS
Joe Harris	7th	5th	Nicolas Claxton	2nd	2nd
Spencer Dinwiddie	7th	5th	Jeff Green	13th	1st
Kevin Durant	14th	2nd	James Harden	12th	1st
DeAndre Jordan	13th	2nd	Andre Roberson	8th	1st
Kyrie Irving	10th	2nd	Landry Shamet	3rd	1st
Tyler Johnson	7th	2nd	Bruce Brown	3rd	1st
Timothe Luwawu-Cabarrot	5th	2nd	Tyler Cook	2nd	1st
Chris Chiozza*	3rd	2nd	Reggie Perry	1st	1st
Iman Shumpert	10th	2nd			

## 2019-20 SEASON REVIEW

- The Nets finished the 2019-20 season with a **35-37** record, good for seventh in the Eastern Conference.
  - Brooklyn earned a playoff berth for the second straight season, marking the Nets' first consecutive postseason appearances since the first three seasons in Brooklyn (2012-15).
- The Nets were **28-34** prior to the suspension of the season, then posted a **5-3** record in the seeding games in Orlando before being swept, **4-0**, in their first round playoff series against the Toronto Raptors.
- **RANKS**: See the chart for a look at key stats and league ranks for the Nets. ----- >
- **FOUR FACTORS**: The Nets were 23rd in effective FG % (.520), ninth in offensive rebound % (.280), 11th in FTA rate (.267) and 21st in turnover % (.148).
- **OPP FOUR FACTORS**: The Nets were sixth in opponent effective FG % (.511), 12th in opponent offensive rebound % (.264), ninth in opponent FTA rate (.243) & 28th in opponent turnover % (.124).
- **DRIVES**: See the chart for a look (by season) at where the Nets rank in drives and drive ppg. ----- >
- **LINEUPS**: The Nets had 24 players appear in a game last season, including four players who were signed as replacement players for Orlando, and a fifth (**Tyler Johnson**) who signed in June.
  - The 24 players marked a new single-season franchise record (previous record: 23 players in the 1996-97 and 1998-99 seasons).

STAT	#	RANK
3FGM/GAME	13.1	9th
3FGA/GAME	38.1	5th
RPG	47.9	2nd
REB %	.511	9th
PITP/GAME	49.6	6th
PACE	101.70	10th
2ND PTS	13.6	8th

YR	DRIVES	DRIVE PPG
2019-20	53.7 (3rd)	29.4 (5th)
2018-19	53.2 (3rd)	30.9 (1st)
2017-18	49.9 (3rd)	23.9 (3rd)
2016-17	46.3 (4th)	23.5 (2nd)

## CUMULATIVE STATS – 2020-21 REGULAR SEASON

Brooklyn Nets		Record (W-L) : 22-12		Home (W-L) : (13-5)		Away : (9-7)												
3-POINT								----- REBOUNDS -----										
NO	PLAYER	GP-GS	MIN	FGM-FGA	FG%	FGM-FGA	FG%	FTM-FTA	FT%	OFF	DEF	TOT/AVG	AST	PF-DQ	STL	TO	BLK	PTS/AVG
7	Durant, K	19-18	679:31	188 - 359	52.4%	49-113	43.4%	126 - 145	86.9%	7	132	139/7.3	100	43-0	14	67	27	551/29.0
11	Irving, K	24-24	847:11	251 - 482	52.1%	66-166	39.8%	89 - 99	89.9%	29	84	113/4.7	142	70-0	28	57	15	657/27.4
13	Harden, J	20-20	765:35	159 - 323	49.2%	65-154	42.2%	115 - 134	85.8%	16	154	170/8.5	227	49-0	24	83	13	498/24.9
22	LeVert, C	12-4	333:40	87 - 200	43.5%	22-63	34.9%	26 - 34	76.5%	10	42	52/4.3	72	20-0	13	26	6	222/18.5
12	Harris, J	34-30	1052:28	188 - 352	53.4%	116-228	50.9%	20 - 29	69.0%	18	101	119/3.5	62	78-1	18	27	7	512/15.1
31	Allen, J	12-5	319:30	44 - 65	67.7%	0-0	0.0%	46 - 61	75.4%	38	87	125/10.4	20	21-0	7	22	19	134/11.2
8	Green, J	32-15	847:53	108 - 216	50.0%	49-116	42.2%	37 - 45	82.2%	15	101	116/3.6	44	61-1	23	26	8	302/9.4
2	Prince, T	12-4	217:46	30 - 74	40.5%	13-37	35.1%	24 - 27	88.9%	2	32	34/2.8	7	21-0	8	11	8	97/8.1
1	Brown, B	30-17	603:16	97 - 167	58.1%	6-27	22.2%	31 - 43	72.1%	42	92	134/4.5	35	59-0	23	23	10	231/7.7
20	Shamet, L	30-0	571:21	74 - 191	38.7%	51-141	36.2%	31 - 35	88.6%	5	47	52/1.7	35	36-0	14	24	4	230/7.7
33	Claxton, N	2-0	28:54	5 - 9	55.6%	0-0	0.0%	5 - 7	71.4%	0	4	4/2.0	2	1-0	4	1	3	15/7.5
6	Jordan, D	32-24	721:17	106 - 136	77.9%	0-1	0.0%	27 - 54	50.0%	56	178	234/7.3	57	71-0	11	53	47	239/7.5
9	Luwawu-Cabarrot, T	33-5	644:24	84 - 209	40.2%	51-137	37.2%	20 - 26	76.9%	18	61	79/2.4	43	59-1	23	23	5	239/7.2
26	Dinwiddie, S	3-3	64:20	6 - 16	37.5%	2-7	28.6%	6 - 6	100%	0	13	13/4.3	9	4-0	2	5	1	20/6.7
10	Johnson, T	16-1	209:30	26 - 64	40.6%	19-45	42.2%	4 - 4	100%	2	21	23/1.4	15	10-0	6	4	0	75/4.7
0	Perry, R	14-0	147:13	21 - 51	41.2%	2-12	16.7%	6 - 9	66.7%	17	34	51/3.6	12	27-0	2	11	5	50/3.6
4	Chiozza, C	13-0	118:21	14 - 43	32.6%	7-20	35.0%	9 - 11	81.8%	3	9	12/0.9	32	9-0	4	8	3	44/3.4
14	Pelle, N	3-0	27:45	3 - 7	42.9%	0-0	0.0%	0 - 0	0.0%	3	4	7/2.3	0	9-1	0	3	3	6/2.0
21	Shumpert, I	1-0	05:31	1 - 2	50.0%	0-1	0.0%	0 - 0	0.0%	1	0	1/1.0	0	0-0	0	0	0	2/2.0
00	Kurucs, R	5-0	15:48	1 - 3	33.3%	1-2	50.0%	0 - 0	0.0%	0	3	3/0.6	2	1-0	0	0	0	3/0.6
21	Roberson, A	2-0	21:41	0 - 3	0.0%	0-2	0.0%	0 - 0	0.0%	1	4	5/2.5	2	1-0	1	1	1	0/0.0
24	Vonleh, N	4-0	10:46	0 - 3	0.0%	0-2	0.0%	0 - 0	0.0%	0	1	1/0.3	1	2-0	0	2	0	0/0.0
2	Cook, T	1-0	06:22	0 - 0	0.0%	0-0	0.0%	0 - 0	0.0%	0	0	0/0.0	0	2-0	0	1	0	0/0.0
TEAM		GP-GS	MIN	FGM-FGA	FG%	FGM-FGA	FG%	FTM-FTA	FT%	OFF	DEF	TOT/AVG	AST	PF-DQ	STL	TO	BLK	PTS/AVG
Brooklyn Nets		34-170	8260:00	1493 - 2975	50.2%	519-1274	40.7%	622 - 769	80.9%	283	1204	1731/50.9	919	654-4	225	492	185	4127/121.4
TEAM		GP-GS	MIN	FGM-FGA	FG%	FGM-FGA	FG%	FTM-FTA	FT%	OFF	DEF	TOT/AVG	AST	PF-DQ	STL	TO	BLK	PTS/AVG
OPPONENTS		34-170	8260:00	1481 - 3169	46.7%	429-1183	36.3%	563 - 714	78.9%	347	1103	1737/51.1	842	638-5	263	436	146	3954/116.3

### CUMULATIVE STATS – LAST THREE GAMES

Brooklyn Nets	Record (W-L) : 3-0	Home (W-L) : (2-0)	Away : (1-0)																			
3-POINT																			----- REBOUNDS -----			
NO	PLAYER	GP-GS	MIN	FGM-FGA	FG%	FGM-FGA	FG%	FTM-FTA	FT%	OFF	DEF	TOT/AVG	AST	PF-DQ	STL	TO	BLK	PTS/AVG				
13	Harden, J	3-3	114:35	29 - 63	46.0%	14-29	48.3%	14 - 22	63.6%	3	28	31/10.3	28	7-0	4	13	0	86/28.7				
11	Irving, K	3-3	106:38	31 - 66	47.0%	5-23	21.7%	9 - 10	90.0%	8	6	14/4.7	24	8-0	6	4	0	76/25.3				
1	Brown, B	3-3	85:20	23 - 32	71.9%	2-4	50.0%	8 - 9	88.9%	6	10	16/5.3	7	9-0	5	1	0	56/18.7				
12	Harris, J	3-3	93:47	15 - 28	53.6%	12-23	52.2%	3 - 4	75.0%	0	9	9/3.0	5	5-0	1	0	0	45/15.0				
6	Jordan, D	3-2	91:39	14 - 20	70.0%	0-1	0.0%	3 - 8	37.5%	6	24	30/10.0	4	10-0	2	4	8	31/10.3				
20	Shamet, L	3-0	58:31	10 - 23	43.5%	8-20	40.0%	0 - 0	0.0%	0	10	10/3.3	0	2-0	1	2	0	28/9.3				
33	Claixton, N	2-0	28:54	5 - 9	55.6%	0-0	0.0%	5 - 7	71.4%	0	4	4/2.0	2	1-0	4	1	3	15/7.5				
10	Johnson, T	2-0	42:08	4 - 12	33.3%	3-9	33.3%	2 - 2	100%	0	6	6/3.0	3	0-0	2	0	0	13/6.5				
4	Chiozza, C	1-0	07:17	2 - 2	100%	2-2	100%	0 - 0	0.0%	0	1	1/1.0	4	1-0	0	0	0	6/6.0				
8	Green, J	1-1	34:17	2 - 6	33.3%	1-3	33.3%	0 - 0	0.0%	0	1	1/1.0	0	2-0	1	1	0	5/5.0				
9	Luwawu-Cabarrot, T	2-0	27:41	1 - 7	14.3%	1-6	16.7%	2 - 2	100%	1	4	5/2.5	2	5-0	2	0	0	5/2.5				
21	Shumpert, I	1-0	05:31	1 - 2	50.0%	0-1	0.0%	0 - 0	0.0%	1	0	1/1.0	0	0-0	0	0	0	2/2.0				
21	Roberson, A	1-0	17:20	0 - 3	0.0%	0-2	0.0%	0 - 0	0.0%	1	3	4/4.0	2	1-0	1	0	0	0/0.0				
2	Cook, T	1-0	06:22	0 - 0	0.0%	0-0	0.0%	0 - 0	0.0%	0	0	0/0.0	0	2-0	0	1	0	0/0.0				
24	Vonleh, N	0-0	0	0 - 0	0.0%	0-0	0.0%	0 - 0	0.0%	0	0	0/0.0	0	0-0	0	0	0	0/0.0				
TEAM		GP-GS	MIN	FGM-FGA	FG%	FGM-FGA	FG%	FTM-FTA	FT%	OFF	DEF	TOT/AVG	AST	PF-DQ	STL	TO	BLK	PTS/AVG				
Brooklyn Nets		3-15	720:00	137 - 273	50.2%	48-123	39.0%	46 - 64	71.9%	26	106	154/51.3	81	53-0	29	27	11	368/122.7				
TEAM		GP-GS	MIN	FGM-FGA	FG%	FGM-FGA	FG%	FTM-FTA	FT%	OFF	DEF	TOT/AVG	AST	PF-DQ	STL	TO	BLK	PTS/AVG				
OPPONENTS		3-15	720:00	120 - 261	46.0%	39-102	38.2%	39 - 52	75.0%	25	100	154/51.3	68	44-1	17	50	12	318/110.0				

# CUMULATIVE STATS – LAST FIVE GAMES

Brooklyn Nets	Record (W-L) : 5-0	Home (W-L) : (2-0)	Away : (3-0)																				
3-POINT																			----- REBOUNDS -----				
NO	PLAYER	GP-GS	MIN	FGM-FGA	FG%	FGM-FGA	FG%	FTM-FTA	FT%	OFF	DEF	TOT/AVG	AST	PF-DQ	STL	TO	BLK	PTS/AVG					
13	Harden, J	5-5	189:02	50 - 100	50.0%	22-47	46.8%	25 - 34	73.5%	3	40	43/8.6	50	10-0	7	16	1	147/29.4					
11	Irving, K	4-4	140:26	38 - 83	45.8%	5-28	17.9%	11 - 14	78.6%	11	10	21/5.3	29	11-0	7	9	0	92/23.0					
12	Harris, J	5-5	155:03	30 - 51	58.8%	22-39	56.4%	6 - 8	75.0%	0	18	18/3.6	7	8-0	3	4	0	88/17.6					
1	Brown, B	5-5	131:02	27 - 44	61.4%	2-5	40.0%	11 - 14	78.6%	9	13	22/4.4	11	12-0	7	1	1	67/13.4					
20	Shamet, L	5-0	105:21	18 - 38	47.4%	13-29	44.8%	2 - 2	100%	0	14	14/2.8	2	3-0	2	5	1	51/10.2					
6	Jordan, D	5-3	143:21	21 - 27	77.8%	0-1	0.0%	5 - 13	38.5%	10	34	44/8.8	7	14-0	2	7	10	47/9.4					
8	Green, J	3-2	92:34	11 - 24	45.8%	4-10	40.0%	2 - 3	66.7%	2	10	12/4.0	4	2-0	3	2	1	28/9.3					
10	Johnson, T	4-1	82:24	10 - 27	37.0%	9-21	42.9%	4 - 4	100%	0	13	13/3.3	4	4-0	2	0	0	33/8.3					
33	Claxton, N	2-0	28:54	5 - 9	55.6%	0-0	0.0%	5 - 7	71.4%	0	4	4/2.0	2	1-0	4	1	3	15/7.5					
9	Luwawu-Cabarrot, T	4-0	76:57	9 - 20	45.0%	7-15	46.7%	4 - 4	100%	1	8	9/2.3	7	12-1	4	3	0	29/7.3					
4	Chiozza, C	2-0	18:14	2 - 3	66.7%	2-3	66.7%	0 - 0	0.0%	0	2	2/1.0	7	2-0	0	0	0	6/3.0					
21	Shumpert, I	1-0	05:31	1 - 2	50.0%	0-1	0.0%	0 - 0	0.0%	1	0	1/1.0	0	0-0	0	0	0	2/2.0					
21	Roberson, A	2-0	21:41	0 - 3	0.0%	0-2	0.0%	0 - 0	0.0%	1	4	5/2.5	2	1-0	1	1	1	0/0.0					
2	Cook, T	1-0	06:22	0 - 0	0.0%	0-0	0.0%	0 - 0	0.0%	0	0	0/0.0	0	2-0	0	1	0	0/0.0					
24	Vonleh, N	1-0	03:08	0 - 1	0.0%	0-1	0.0%	0 - 0	0.0%	0	0	0/0.0	0	0-0	0	0	0	0/0.0					
TEAM		GP-GS	MIN	FGM-FGA	FG%	FGM-FGA	FG%	FTM-FTA	FT%	OFF	DEF	TOT/AVG	AST	PF-DQ	STL	TO	BLK	PTS/AVG					
Brooklyn Nets		5-25	1200:00	222 - 432	51.4%	86-202	42.6%	75 - 103	72.8%	38	170	245/49	132	82-1	42	51	18	605/121					
TEAM		GP-GS	MIN	FGM-FGA	FG%	FGM-FGA	FG%	FTM-FTA	FT%	OFF	DEF	TOT/AVG	AST	PF-DQ	STL	TO	BLK	PTS/AVG					
OPPONENTS		5-25	1200:00	208 - 432	48.1%	63-169	37.3%	61 - 78	78.2%	39	159	234/46.8	117	75-1	31	72	19	540/108					

# CUMULATIVE STATS – LAST 10 GAMES

Brooklyn Nets		Record (W-L) : 8-2		Home (W-L) : (3-0)		Away : (5-2)												
3-POINT								----- REBOUNDS -----										
NO	PLAYER	GP-GS	MIN	FGM-FGA	FG%	FGM-FGA	FG%	FTM-FTA	FT%	OFF	DEF	TOT/AVG	AST	PF-DQ	STL	TO	BLK	PTS/AVG
11	Irving, K	8-8	275:36	83 - 167	49.7%	20-59	33.9%	31 - 37	83.8%	16	20	36/4.5	51	24-0	13	16	2	217/27.1
13	Harden, J	10-10	363:08	88 - 176	50.0%	38-83	45.8%	50 - 60	83.3%	9	80	89/8.9	107	21-0	12	42	8	264/26.4
7	Durant, K	1-1	33:17	8 - 19	42.1%	1-6	16.7%	3 - 4	75.0%	0	5	5/5.0	6	0-0	0	4	2	20/20.0
12	Harris, J	10-10	287:38	53 - 91	58.2%	34-62	54.8%	10 - 14	71.4%	1	28	29/2.9	11	19-0	5	7	1	150/15.0
20	Shamet, L	10-0	222:10	38 - 87	43.7%	26-61	42.6%	10 - 10	100%	1	23	24/2.4	13	13-0	3	9	1	112/11.2
1	Brown, B	10-8	244:17	42 - 73	57.5%	3-9	33.3%	18 - 25	72.0%	19	29	48/4.8	15	21-0	14	5	2	105/10.5
8	Green, J	8-5	227:14	31 - 69	44.9%	12-32	37.5%	8 - 9	88.9%	4	21	25/3.1	12	10-0	6	4	2	82/10.3
6	Jordan, D	9-6	257:05	37 - 52	71.2%	0-1	0.0%	10 - 21	47.6%	19	61	80/8.9	18	20-0	4	15	15	84/9.3
33	Claxton, N	2-0	28:54	5 - 9	55.6%	0-0	0.0%	5 - 7	71.4%	0	4	4/2.0	2	1-0	4	1	3	15/7.5
10	Johnson, T	9-1	166:04	23 - 54	42.6%	16-38	42.1%	4 - 4	100%	1	17	18/2.0	7	8-0	3	2	0	66/7.3
9	Luwawu-Cabarrot, T	9-1	194:09	22 - 48	45.8%	12-31	38.7%	7 - 8	87.5%	5	21	26/2.9	12	18-1	9	8	1	63/7.0
4	Chiozza, C	5-0	28:24	3 - 4	75.0%	2-3	66.7%	4 - 4	100%	0	4	4/0.8	12	4-0	0	2	0	12/2.4
14	Pelle, N	3-0	27:45	3 - 7	42.9%	0-0	0.0%	0 - 0	0.0%	3	4	7/2.3	0	9-1	0	3	3	6/2.0
21	Shumpert, I	1-0	05:31	1 - 2	50.0%	0-1	0.0%	0 - 0	0.0%	1	0	1/1.0	0	0-0	0	0	0	2/2.0
21	Roberson, A	2-0	21:41	0 - 3	0.0%	0-2	0.0%	0 - 0	0.0%	1	4	5/2.5	2	1-0	1	1	1	0/0.0
24	Vonleh, N	4-0	10:46	0 - 3	0.0%	0-2	0.0%	0 - 0	0.0%	0	1	1/0.3	1	2-0	0	2	0	0/0.0
2	Cook, T	1-0	06:22	0 - 0	0.0%	0-0	0.0%	0 - 0	0.0%	0	0	0/0.0	0	2-0	0	1	0	0/0.0
TEAM		GP-GS	MIN	FGM-FGA	FG%	FGM-FGA	FG%	FTM-FTA	FT%	OFF	DEF	TOT/AVG	AST	PF-DQ	STL	TO	BLK	PTS/AVG
Brooklyn Nets		10-50	2400:00	437 - 864	50.6%	164-390	42.1%	160 - 203	78.8%	80	322	478/47.8	269	173-2	74	124	41	1198/119.8
TEAM		GP-GS	MIN	FGM-FGA	FG%	FGM-FGA	FG%	FTM-FTA	FT%	OFF	DEF	TOT/AVG	AST	PF-DQ	STL	TO	BLK	PTS/AVG
OPPONENTS		10-50	2400:00	434 - 888	48.9%	122-330	37.0%	132 - 170	77.6%	89	318	484/48.4	247	155-1	69	139	46	1122/112.2

# CURRENT OPPONENT – DALLAS MAVERICKS

## COMPARISON

BKN	STATS	DAL
121.4	PPG	111.9
116.3	OPP PPG	113.5
.502	FG %	.463
.467	OPP FG %	.468
15.3	3PM	13.1
37.5	3PA	37.1
.407	3PT %	.353
22.6	FTA	23.2
.809	FT %	.785
43.7	RPG	42.6
27.0	APG	22.5
14.5	TOV	12.5
6.6	SPG	6.3
5.4	BPG	4.5



## ALL-TIME SERIES HISTORY

	Record	2019-20
Overall Record	32-45	0-1
Home Record	18-20	--
Barclays Record	3-4	--
Road Record	14-25	0-1
Overtime Record	2-4	--

## ALL TIME SERIES FACTS VS. DALLAS

Current Streak	Lost 1	Most Points Scored	127 points at BKN, 3/4/19
Current Home Streak	Won 2	Most Points Allowed	132 points at NJ, 2/22/81
Current Road Streak	Lost 2	Top Scorer All-Time (Nets)	41 points: Devin Harris, 12/19/08
Longest Win Streak	6 wins: 11/29/91- 2/27/94	Top Scorer All-Time (Mavs)	43 points: Mark Aguirre, 3/24/87
Last Home Win	127-88, 3/4/19	Last Road Win	109-104, 11/29/17
Last Home Loss	111-104, 3/19/17	Last Road Loss	123-111, 1/2/20
Nets Biggest Win	127-88 (39), 3/4/19	Nets Biggest Loss	110-77, 1/14/06 at DAL (33)

## SCHEDULE

### 2020-21 VS. DALLAS (0-0)

Date	Site	Time/Result
02/27/21	at BKN	8:30 pm

### 2019-20 VS. DALLAS (0-1)

Date	Site	Time/Result
01/02/20	at DAL	123-111 (L)

## CONNECTIONS

Mavericks head coach **Rick Carlisle** played five games in part of one season with the Nets (1989-90); he also served as an assistant coach for the Nets for five seasons (1989-94)...Mavericks assistant coach **Darrell Armstrong** played the final season of his 14-year career with the Nets (2007-08)...Nets head coach **Jacque Vaughn** and Mavericks assistant coach **Darrell Armstrong** were teammates for one season with the Magic (2002-03)...Nets assistant coach/player development **Tiago Splitter** and Mavs guard **Tim Hardaway Jr.** were teammates for one season with the Hawks (2015-16)...Mavs center **Boban Marjanovic** played one season in San Antonio (2015-16) when Nets general manager **Sean Marks** was assistant general manager of the Spurs...Nets head coach **Steve Nash** played for the Mavs for six seasons (1998-04), earning two All-Star selections...YES Network analyst **Richard Jefferson** spent one season with the Mavs (2014-15)...Nets two-way guard **Chris Chiozza** and Mavs forward **Dorian Finney-Smith** were teammates for two years at the University of Florida (2014-16)...Nets head coach **Steve Nash** and Mavs vice president of basketball operations **Michael Finley** were teammates for part of one season in Phoenix (1996-97) and six seasons in Dallas (1998-04)...Nets assistant coach/director of player development **Adam Harrington** spent part of one season with the Mavs (2002-03)...Nets player development assistant **Amar'e Stoudemire** spent part of one season with the Mavs (2014-15); he was teammates with Mavs forward **Dwight Powell** and played under Mavs head coach **Rick Carlisle**...Nets player development assistant **Amar'e Stoudemire** and Mavs wing **Tim Hardaway Jr.** were teammates with the Knicks for one and a half seasons (2013-15)...Nets assistant coaches **Jacque Vaughn** (2006-09) and **Ime Udoka** (2007-09) were teammates with Mavericks vice president of basketball operations **Michael Finley** in San Antonio...Nets center **DeAndre Jordan** spent part of one season with the Mavs (2018-19)...Nets center **DeAndre Jordan** and Mavs center **Boban Marjanovic** were teammates for part of one season with the Clippers (2017-18)...Mavericks assistant coach **Jamahl Mosley** overlapped with Nets guard **Kyrie Irving** for one season in Cleveland when Mosley was a Cavs assistant (2013-14)...Nets player development assistant **Amar'e Stoudemire** and Mavs guard **Josh Richardson** were teammates for one season in Miami (2015-16); Richardson and Nets guard **Tyler Johnson** were teammates in Miami for three and a half seasons in Miami (2015-19); Johnson was also teammates in Miami with Mavs forward **James Johnson** for two and a half seasons (2016-19).

# NEXT OPPONENT – SAN ANTONIO SPURS

## COMPARISON

BKN	STATS	SAS
121.4	PPG	110.7
116.3	OPP PPG	111.1
.502	FG %	.454
.467	OPP FG %	.468
15.3	3PM	10.7
37.5	3PA	29.9
.407	3PT %	.358
22.6	FTA	21.3
.809	FT %	.790
43.7	RPG	45.1
27.0	APG	25.0
14.5	TOV	11.2
6.6	SPG	7.3
5.4	BPG	5.0



## ALL-TIME SERIES HISTORY

	Record	2019-20
Overall Record	23-72	1-1
Home Record	19-29	1-0
Barclays Record	4-4	1-0
Road Record	4-43	0-1
Overtime Record	2-2	--

## ALL TIME SERIES FACTS VS. SAN ANTONIO

Current Streak	Won 1	Most Points Scored	139 points at BKN, 3/6/20
Current Home Streak	Won 2	Most Points Allowed	151 points at SAS, 11/25/78
Current Road Streak	Lost 17	Top Scorer All-Time (Nets)	43 points: Vince Carter, 2/11/05
Longest Win Streak	3 wins: (twice) 1/7/97 – 1/19/98 and 1/14/02 – 11/13/02	Top Scorer All-Time (Spurs)	47 points: George Gervin, 1/29/85
Last Home Win	139-120, 3/6/20	Last Road Win	92-86, 1/22/02
Last Home Loss	100-95, 1/17/18	Last Road Loss	118-105, 12/19/19
Nets Biggest Win	99-73, 11/7/93 at SAS (26)	Nets Biggest Loss	151-110, 11/25/78 at SAS (41)

## SCHEDULE

### 2020-21 VS. SAN ANTONIO (0-0)

Date	Site	Time/Result
03/01/21	at SAS	8:30 pm

### 2019-20 VS. SAN ANTONIO (0-1)

Date	Site	Time/Result
12/19/19	at SAS	118-105 (L)
03/06/20	at BKN	139-120 (W)

## CONNECTIONS

Nets general manager **Sean Marks** spent eight seasons with the Spurs; five in various basketball operations capacities (2011-16) and three as a player (2003-06); he won championships with the Spurs as an assistant coach (2014) and player (2005)...Nets assistant general manager **Andy Birdsong** spent five seasons with the Spurs in multiple capacities, including director of pro player personnel (2011-12, 2015-19)...Nets assistant coach **Jacque Vaughn** spent six seasons with the Spurs; three as a player (2006-09), two as an assistant coach (2010-12) and one as a pro scout (2015-16)...Nets assistant coach **Ime Udoka** served as an assistant on head coach Gregg Popovich's staff in San Antonio for seven seasons, helping the Spurs win the 2014 NBA Championship (2012-19); Udoka was teammates with Spurs center **LaMarcus Aldridge** for one season in Portland (2006-07); Udoka also played for the Spurs for two full seasons (2007-09) and part of a third season (2010-11), where he was teammates with Nets assistant coach **Jacque Vaughn** (2007-09) and Spurs vice president of basketball operations **Brent Barry** (2007-08); Vaughn and Barry were also teammates in San Antonio during the 2006-07 season...Nets player development coach **Tiago Splitter** played for five seasons with the Spurs (2010-15) and was the 28th overall pick in the 2007 NBA Draft by San Antonio; Splitter was teammates with Spurs guard **Patty Mills** for four seasons (2011-15)...Nets assistant coach **Mike D'Antoni** played the final two games of his NBA career with the Spurs (1976-77)...Nets general manager **Sean Marks** was teammates with Spurs forward **LaMarcus Aldridge** and guard **Patty Mills** for part of one season in Portland (2010-11)...YES Network analyst **Richard Jefferson** spent two and a half seasons with the Spurs (2009-12)...Nets forward **Kevin Durant**, guards **James Harden** and **Kyrie Irving** and center **DeAndre Jordan** have all played for Team USA under Spurs head coach **Gregg Popovich**...Nets guard/forward **Andre Roberson** is a San Antonio native who attended Karen J. Wagner High School.

## 2020-21 STARTING LINEUPS

GAME(S)	FORWARD (3)	FORWARD (4)	CENTER (5)	GUARD (2)	GUARD (1)	W-L	WIN PCT.	DATES
1-3	Harris	Durant	Jordan	Dinwiddie	Irving	2-1	.667	12/22 – 12/27
4	Luwawu-Cabarrot	Prince	Jordan	Harris	LeVert	0-1	.000	12/28
5-7	Harris	Durant	Jordan	Luwawu-Cabarrot	Irving	1-2	.333	12/30 – 1/3
8	Prince	Green	Allen	Brown	Irving	1-0	1.000	1/5
9-10	Prince	Green	Allen	Brown	LeVert	1-1	.500	1/7 – 1/8
11	Green	Durant	Allen	Harris	LeVert	0-1	.000	1/10
12	Durant	Green	Allen	Harris	Brown	1-0	1.000	1/12
13	Durant	Green	Jordan	Harris	Brown	1-0	1.000	1/13
14-15	Durant	Green	Jordan	Harris	Harden	2-0	1.000	1/16 – 1/18
16	Durant	Green	Jordan	Harden	Irving	0-1	.000	1/20
17, 21, 24	Harris	Harden	Jordan	Brown	Irving	1-2	.333	1/22, 1/29, 2/5
18-20	Durant	Harris	Jordan	Harden	Irving	3-0	1.000	1/23 – 1/27
22	Durant	Harris	Jordan	Brown	Irving	0-1	.000	1/31
23	Durant	Harris	Green	Harden	Irving	1-0	1.000	2/2
25	Luwawu-Cabarrot	Green	Jordan	Harris	Harden	0-1	.000	2/6
26	Harris	Green	Jordan	Harden	Irving	0-1	.000	2/9
27	Brown	Harris	Jordan	Harden	Irving	1-0	1.000	2/10
28	Durant	Harris	Brown	Harden	Irving	1-0	1.000	2/13
29, 31-32	Brown	Harris	Green	Irving	Harden	3-0	1.000	2/15, 2/18 – 2/21
30	Brown	Harris	Jordan	Johnson	Harden	1-0	1.000	2/16
33-34	Brown	Harris	Jordan	Irving	Harden	2-0	1.000	2/23 – 2/25

STARTER	RECORD	WINNING %	STARTER	RECORD	WINNING %
Jarrett Allen	3-2	.600	Kyrie Irving	16-8	.667
Bruce Brown	13-4	.765	Tyler Johnson	1-0	1.000
Chris Chiozza	--	--	DeAndre Jordan	14-10	.583
Nicolas Claxton	--	--	Caris LeVert	1-3	.250
Tyler Cook	--	--	Timothé Luwawu-Cabarrot	1-4	.200
Spencer Dinwiddie	2-1	.667	Reggie Perry	--	--
Kevin Durant	12-6	.667	Taurean Prince	2-2	.500
Jeff Green	10-5	.667	Landry Shamet	--	--
James Harden	15-5	.750			
Joe Harris	20-10	.667			

BY MONTH	RECORD	HOME	ROAD
December	3-2	2-1	1-1
January	10-7	7-3	3-4
February	9-3	4-1	5-2
March	--	--	--
April	--	--	--
May	--	--	--

BY DAY	RECORD	HOME	ROAD
Sunday	1-4	0-2	1-2
Monday	3-1	2-1	1-0
Tuesday	6-1	5-0	1-1
Wednesday	4-1	2-0	2-1
Thursday	3-0	1-0	2-0
Friday	2-4	0-2	2-2
Saturday	3-1	2-0	1-1

## 2020-21 WIN-LOSS MARGINS

Margin	1	2	3	4	5	6	7	8	9	10	11	12	13	14	15	16	17	18	19	20+
Games Won By	--	1	--	6	--	1	2	--	1	1	2	--	2	--	--	--	1	--	--	5
Games Lost By	1	1	1	--	2	1	--	--	--	--	1	2	1	--	--	1	--	1	--	--

## 2020-21 NETS BOX SCORE BREAKDOWN (LEADERS – INCLUDES TIES)

PLAYER	G-GS	POINTS				REBOUNDS		ASSISTS		PTS	REB	AST	STL	BLK	MIN
		10-19	20-29	30-39	40+	10-19	20+	10+	DBL-DBL						
Allen	12-5	6	--	--	--	8	--	--	5	--	7 (2)	1 (1)	1 (1)	6 (2)	1
Brown	30-17	8	1	--	--	1	--	--	1	1 (1)	4 (1)	--	9 (6)	4 (3)	--
Chiozza	13-0	1	--	--	--	--	--	--	--	--	--	1	1	--	--
Claxton	2-0	1	--	--	--	--	--	--	--	--	--	--	1	1	--
Cook	1-0	--	--	--	--	--	--	--	--	--	--	--	--	--	--
Dinwiddie	3-3	--	--	--	--	--	--	--	--	--	--	--	1 (1)	1 (1)	--
Durant	19-18	--	9	8	1	5	--	1	6	12 (1)	5 (1)	3 (2)	4 (3)	10 (4)	7 (2)
Green	32-15	16	1	--	--	--	--	--	--	--	2	--	7 (6)	3 (2)	1
Harden	20-20	5	10	5	--	8	--	16	18	8 (3)	8 (1)	16	9 (6)	3 (2)	15
Harris	34-30	21	7	1	--	--	--	--	--	2	1	--	4 (3)	2 (2)	1
Irving	24-24	4	13	6	1	1	--	1	2	12 (1)	2	9 (1)	9 (6)	1 (1)	5 (2)
Johnson	16-1	2	--	--	--	--	--	--	--	--	--	1	--	--	--
Jordan	32-24	10	--	--	--	8	--	--	3	--	8 (3)	--	4 (4)	13 (6)	1
Kurucs	5-0	--	--	--	--	--	--	--	--	--	--	--	--	--	--
LeVert	12-4	3	6	--	1	--	--	2	2	2	--	6 (2)	2 (1)	1 (1)	2
Luwawu-Cabarrot	33-5	10	1	--	--	--	--	--	--	--	--	--	7 (6)	--	--
Perry	14-0	2	--	--	--	1	--	--	1	--	1	--	--	--	--
Pelle	3-0	--	--	--	--	--	--	--	--	--	--	--	--	--	--
Prince	12-4	4	--	--	--	--	--	--	--	--	--	--	2 (2)	2 (1)	1 (1)
Roberson	2-0	--	--	--	--	--	--	--	--	--	--	--	--	1 (1)	--
Shamet	30-0	10	1	--	--	--	--	--	--	--	--	--	3 (2)	1 (1)	1
Shumpert	1-0	--	--	--	--	--	--	--	--	--	--	--	--	--	--
Vonleh	4-0	--	--	--	--	--	--	--	--	--	--	--	--	--	--

## 2020-21 INACTIVES COUNTER

PLAYER	GAMES INACTIVE	PLAYER	GAMES INACTIVE
Jarrett Allen	1	Tyler Johnson	4
Bruce Brown	--	DeAndre Jordan	1
Chris Chiozza	10	Rodions Kurucs	1
Tyler Cook	--	Caris LeVert	1
Nicolas Claxton	20	Timothé Luwawu-Cabarrot	1
Spencer Dinwiddie	30	Norvel Pelle	1
Kevin Durant	13	Reggie Perry	12
Jeff Green	--	Taurean Prince	1
James Harden	1	Landry Shamet	--
Joe Harris	--		
Kyrie Irving	10		



## 2020-21 GAMES MISSED DUE TO INJURY/ILLNESS

NAME	INJURY/ILLNESS/REASON	DATES OUT	GAMES MISSED (84)
Nicolas Claxton	Right Knee Tendinopathy	12/22 – 12/30, 1/3 – 2/18	30
	Right Knee Tendinopathy/NWT – Health and Safety Protocols	1/1	1
Spencer Dinwiddie	Partially Torn ACL, Right Knee	12/28 – 2/25	31
Rodions Kurucs	Left Ankle Sprain	1/5	1
Reggie Perry	Left Groin Soreness	1/7	1
James Harden	Left Thigh Contusion	1/31	1
Kyrie Irving	Right Index Finger Sprain	2/6	1
	Lower Back Tightness	2/16	1
Iman Shumpert	Left Hamstring Strain	2/9 – 2/21	7
Kevin Durant	Left Hamstring Strain	2/15 – 2/25	6
Tyler Johnson	Left Adductor Tightness	2/21	1
Timothé Luwawu-Cabarrot	Right Hip Contusion	2/23	1
Jeff Green	Right Shoulder Contusion	2/25	2

## 2020-21 GAMES MISSED: COACH'S DECISION, REST/RECOVERY, ETC.

NAME	REASON	DATES OUT	GAMES MISSED (95)
Chris Chiozza	Coach's Decision	12/22 – 12/27, 12/30, 1/3, 1/10 – 1/12, 1/16 – 1/20, 1/23 – 1/27, 1/31 – 2/5, 2/13 – 2/23	21
Kevin Durant	Injury Recovery – Right Achilles Tendon Surgery	12/28, 1/22, 1/29	3
Kyrie Irving	Rest – Right Shoulder Recovery	12/28	1
	Personal	1/7 – 1/13	5
Bruce Brown	Coach's Decision	12/27 – 12/30, 1/3	3
Tyler Johnson	Coach's Decision	12/27 – 12/30, 1/3, 1/16 – 1/20, 1/23 – 1/27, 2/5	11
Rodions Kurucs	Coach's Decision	12/27 – 12/30, 1/3, 1/8, 1/12 – 1/13	6
Reggie Perry	Coach's Decision	12/27 – 12/30, 1/3, 1/8 – 1/12, 2/2	7
	G League – Two-Way	2/5 – 2/25	11
DeAndre Jordan	Coach's Decision	1/12	1
	Personal	2/13	1
Jarrett Allen	Coach's Decision	1/13	1
Caris LeVert	Coach's Decision	1/13	1
Taurean Prince	Coach's Decision	1/13	1
Landry Shamet	Coach's Decision	1/20, 1/23 – 1/27	4
Norvel Pelle	Not With Team	1/29	1
	Coach's Decision	1/31 – 2/5, 2/13 – 2/15	5
Iman Shumpert	Not With Team	1/31 – 2/2	3
	Coach's Decision	2/5 – 2/6	2
Noah Vonleh	Coach's Decision	2/15 – 2/16, 2/21 – 2/23	3
Andre Roberson	Coach's Decision	2/16, 2/21	2
Nicolas Claxton	Coach's Decision	2/21	1

## 2020-21 GAMES MISSED DUE TO HEALTH & SAFETY PROTOCOLS

NAME	INJURY/ILLNESS/REASON	DATES OUT	GAMES MISSED (13)
Kevin Durant	Health and Safety Protocols	1/5 – 1/8, 2/10	6
Tyler Johnson	Health and Safety Protocols	1/7 – 1/13	5
Kyrie Irving	Health and Safety Protocols	1/16 – 1/18	2

# 2020-21 NETS / OPPONENT TEAM HIGHS & LOWS

Nets Team Highs	Nets Team Lows	CATEGORY	Opponent Team Highs	Opponent Team Lows
147 at OKC, 1/29/21 146 at WAS, 1/31/21	96 vs. ATL, 1/1/21	Points, Game	149 at WAS, 1/31/21 147 at CLE, 1/20/21 (2OT)	85 vs. MIA, 1/25/21
43 (2nd) vs. WAS, 1/3/21 43 (4th) vs. ATL, 12/30/20	15 (1st) vs. MIA, 1/25/21	Points, Quarter	48 (4th) at WAS, 1/31/21	14 (4th) vs. MIA, 1/25/21 14 (1st) vs. UTA, 1/5/21
78 (2nd) vs. ATL, 12/30/20	41 (1st) vs. MIA, 1/25/21	Points, Half	84 (2nd) at WAS, 1/31/21	30 (1st) vs. IND, 2/10/21
16 at ATL, 1/27/21 (OT)	5 vs. MEM, 12/28/20 (OT)	Points, OT Period	20 (2nd) at CLE, 1/20/21 (2OT)	10 vs. MEM, 12/28/20 (OT)
42 vs. SAC, 2/23/21	15 vs. MIA, 1/25/21	Points, 1st Quarter	41 vs. ATL, 12/30/20	14 vs. UTA, 1/5/21
43 vs. WAS, 1/3/21	19 at MEM, 1/8/21	Points, 2nd Quarter	42 at PHX, 2/16/21	12 vs. IND, 2/10/21
42 at GSW, 2/13/21	18 vs. OKC, 1/10/21	Points, 3rd Quarter	43 at PHI, 2/6/21	20 at SAC, 2/15/21 20 vs. DEN, 1/12/21
43 vs. ATL, 12/30/20	19 at LAL, 2/18/21	Points, 4th Quarter	48 at WAS, 1/31/21	14 vs. MIA, 1/25/21
76 at OKC, 1/29/21 74 at SAC, 2/15/21	41 vs. MIA, 1/25/21	Points, First Half	70 vs. DEN, 1/12/21 70 vs. WAS, 1/3/21	30 vs. IND, 2/10/21
115 at OKC, 1/29/21 108 at GSW, 2/13/21 108 at WAS, 1/31/21	70 vs. MIA, 1/25/21	Thru Three Quarters	104 vs. ATL, 12/30/20	62 vs. IND, 2/10/21
78 vs. ATL, 12/30/20	42 vs. IND, 2/10/21	Points, Second Half	84 at WAS, 1/31/21	40 vs. MIA, 1/25/21
57 at OKC, 1/29/21 54 vs. ATL, 12/30/20	32 vs. IND, 2/10/21	Field Goals Made	56 at WAS, 1/31/21 56 at CLE, 1/20/21 (2OT)	31 vs. MIA, 1/25/21
106 at CLE, 1/20/21 (2OT) 100 at OKC, 1/29/21 100 vs. ATL, 12/30/20 100 vs. MEM, 12/28/20 (OT)	76 vs. IND, 2/10/21 76 at BOS, 12/25/20	Field Goals Attempted	109 at CLE, 1/20/21 (2OT) 108 at WAS, 1/31/21	83 at LAL, 2/18/21
.608 (48-of-79) vs. DEN, 1/12/21	.400 (34-of-85) vs. MIA, 1/25/21	Field Goal Percentage	.560 (47-of-84) at DET, 2/9/21	.369 (31-of-84) vs. MIA, 1/25/21
27 at SAC, 2/15/21	7 vs. ATL, 1/1/21	3-Point Field Goals Made	20 at CLE, 1/20/21 (2OT) 18 vs. DEN, 1/12/21 18 vs. ATL, 12/30/20	8 at LAL, 2/18/21 8 at CLE, 1/22/21 8 at BOS, 12/25/20
47 at SAC, 2/15/21 47 at CHA, 12/27/20	29 at BOS, 12/25/20	3-Point Field Goals Attempted	46 vs. MIA, 1/23/21 46 vs. ORL, 1/16/21 46 vs. ATL, 12/30/20	25 at CLE, 1/22/21
.574 (27-of-47) at SAC, 2/15/21 .528 (19-of-36) at WAS, 1/31/21	.189 (7-of-37) vs. ATL, 1/1/21	3-Point Field Goal Percentage—(Min. 10 Att.)	.500 (20-of-40) at CLE, 1/20/21 (2OT) .486 (18-of-37) vs. DEN, 1/12/21	.250 (9-of-36) vs. ORL, 2/25/21
31 vs. IND, 2/10/21 28 vs. WAS, 1/3/21	7 at SAC, 2/15/21 10 vs. DEN, 1/12/21	Free Throws Made	29 at OKC, 1/29/21 29 vs. ATL, 12/30/20	7 vs. IND, 2/10/21
35 vs. IND, 2/10/21	12 at SAC, 2/15/21	Free Throws Attempted	35 vs. ATL, 12/30/20	11 vs. IND, 2/10/21
.952 (20-of-21) at MEM, 1/8/21	.583 (7-of-12) at SAC, 2/15/21	Free Throw Percentage	1.000 (12-of-12) at PHX, 2/16/21	.588 (10-of-17) at CHA, 12/27/20
13 at CLE, 1/20/21 (2OT) 13 vs. MEM, 12/28/20 (OT) 13 vs. GSW, 12/22/20	4 at PHX, 2/16/21 4 vs. ORL, 1/16/21 4 at MEM, 1/8/21	Offensive Rebounds	20 at BOS, 12/25/20	2 vs. MIA, 1/23/21
44 vs. ORL, 2/25/21 44 vs. WAS, 1/3/21 44 vs. GSW, 12/22/20	23 at CLE, 1/22/21	Defensive Rebounds	43 vs. PHI, 1/7/21	23 vs. DEN, 1/12/21
57 vs. GSW, 12/22/20	29 at CLE, 1/22/21	Total Rebounds	56 vs. MEM, 12/28/20 (OT) 54 vs. ATL, 12/30/20	31 vs. MIA, 1/23/21
35 at GSW, 2/13/21 34 vs. MIA, 1/23/21	19 vs. ATL, 1/1/21	Assists	35 at CHA, 12/27/20	17 vs. UTA, 1/5/21
26 vs. MIA, 1/23/21	11 at PHX, 2/16/21	Personal Fouls	27 at BOS, 12/25/20	10 vs. ORL, 2/25/21
13 vs. MEM, 12/28/20 (OT) 11 – four times	0 vs. MIA, 1/23/21	Steals	14 at MEM, 1/8/21	3 at LAC, 2/21/21 3 at ATL, 1/27/21 (OT) 3 vs. MIA, 1/25/21
21 at MEM, 1/8/21	6 at LAC, 2/21/21 6 at NYK, 1/13/20	Turnovers	20 vs. PHI, 1/7/21	6 at PHX, 2/16/21
35 vs. PHI, 1/7/21	5 at PHX, 2/16/21	Points off Turnovers	26 vs. TOR, 2/5/21	5 at LAC, 2/21/21
+11 (17-6) vs. PHI, 1/7/21	--	Turnover Differential	+13 (20-7) vs. WAS, 1/3/21	--
11 at CLE, 1/20/21 (2OT) 10 at ATL, 1/27/21 (OT) 10 at BOS, 12/25/20	2 vs. ORL, 2/25/21 2 vs. OKC, 1/10/21	Blocked Shots	7 vs. SAC, 2/23/21 7 at ATL, 1/27/21 (OT) 7 vs. MIA, 1/25/21	1 vs. ORL, 2/25/21 1 vs. MIA, 1/23/21
74 at ATL, 1/27/21 (OT) 70 at OKC, 1/29/21	26 at CHA, 12/27/20	Points in the Paint	72 at WAS, 1/31/21	32 vs. MIA, 1/25/21
21 at SAC, 2/15/21 21 vs. GSW, 12/22/20	2 at MEM, 1/8/21	Second Chance Points	24 vs. ATL, 12/30/20	0 vs. OKC, 1/10/21
28 vs. WAS, 1/3/21 28 vs. GSW, 12/22/20	4 vs. MIL, 1/18/21	Fastbreak Points	27 at PHI, 2/6/21 27 at MEM, 1/8/21	0 at NYK, 1/13/20
125 at CLE, 1/20/21 (2OT) 110 vs. LAC, 2/2/21 110 vs. MIL, 1/18/21	64 vs. UTA, 1/5/21	Starter Points	104 vs. MIL, 1/18/21	59 vs. MIA, 1/25/21
66 vs. UTA, 1/5/21	10 at CLE, 1/20/21 (2OT)	Bench Points	53 at CLE, 1/22/21	19 vs. MIL, 1/18/21
40 vs. ORL, 2/25/21	--	Largest Lead/Largest Deficit	24 at PHX, 2/16/21	--
21 (35-14) vs. UTA, 1/5/21	--	Largest Lead / Largest Deficit after 1st Quarter	12 (38-26) at DET, 2/9/21 12 (40-28) at MEM, 1/8/21	--
32 (62-30) vs. IND, 2/10/21	--	Largest Lead / Largest Deficit At Halftime	21 (75-54) at PHX, 2/16/21	--
28 (99-71) vs. GSW, 12/22/20 26 (108-82) at GSW, 2/13/21	--	Largest Lead / Largest Deficit Through 3rd Quarter	16 (102-86) at PHI, 2/6/21 16 (89-73) vs. ATL, 1/1/21	--
24 at PHX, 2/16/21	--	Biggest Comeback/Blown Lead	18 at WAS, 1/31/21	--
37 (129-92) vs. ORL, 2/25/21	--	Largest Victory/Largest Defeat	18 (114-96) vs. ATL, 1/1/21	--

## 2020-21 NETS / OPPONENT INDIVIDUAL HIGHS

43 – Caris LeVert at MEM, 1/8/21 42 – Kevin Durant vs. ORL, 1/16/21 40 – Kyrie Irving at SAC, 2/15/21	<b>Points, Game</b>	42 – Collin Sexton at CLE, 1/20/21 (2OT) 41 – Russell Westbrook at WAS, 1/31/21 41 – Bam Adebayo vs. MIA, 1/23/21
19 – Caris LeVert (3rd) at MEM, 1/8/21	<b>Points, Quarter</b>	22 – Bradley Beal (4th) at WAS, 1/31/21
26 – Kevin Durant (2nd) vs. ORL, 1/16/21	<b>Points, Half</b>	26 – Bradley Beal (2nd) at WAS, 1/31/21
6 – Kevin Durant (1st) at CLE, 1/20/21 (2OT)	<b>Points, OT</b>	15 – Collin Sexton (2nd) at CLE, 1/20/21 (2OT)
28 – Joe Harris vs. PHI, 1/7/21	<b>Bench Points</b>	26 – Hassan Whiteside at SAC, 2/15/21
16 – Kevin Durant vs. ORL, 1/16/21	<b>Field Goals Made</b>	16 – Russell Westbrook at WAS, 1/31/21
29 – Caris LeVert vs. MEM, 12/28/20 (OT) 28 – Kyrie Irving at DET, 2/9/21 28 – Kyrie Irving at CLE, 1/20/21 (2OT)	<b>Field Goals Attempted</b>	29 – Collin Sexton at CLE, 1/20/21 (2OT) 28 – Russell Westbrook at WAS, 1/31/21
.846 (11-of-13) – Bruce Brown vs. SAC, 2/23/21 .846 (11-of-13) – Kevin Durant vs. LAC, 2/2/21	<b>FG Pct. (Min. 10 Att.)</b>	.900 (9-of-10) – De'Andre Hunter vs. ATL, 1/1/21
9 – Kyrie Irving at SAC, 2/15/21	<b>3-Point FG Made</b>	6 – Seven Players
13 – Landry Shamet at PHI, 2/6/21 13 – Joe Harris at WAS, 1/31/21	<b>3-Point FG Attempted</b>	12 – Davis Bertans at WAS, 1/31/21 12 – Nikola Vucevic vs. ORL, 1/16/21
.818 (9-of-11) – Kyrie Irving at SAC, 2/15/21	<b>3-Point Pct. (Min. 4 Att.)</b>	1.000 (6-of-6) – Theo Maledon at OKC, 1/29/21
17 – Kyrie Irving vs. IND, 2/10/21 13 – Kevin Durant at WAS, 1/31/21 13 – James Harden vs. ORL, 1/16/21	<b>Free Throws Made</b>	14 – Trae Young vs. ATL, 12/30/20
17 – Kyrie Irving vs. IND, 2/10/21 15 – James Harden vs. ORL, 1/16/21 15 – Kevin Durant vs. OKC, 1/10/21	<b>Free Throws Att.</b>	16 – Trae Young vs. ATL, 12/30/20
1.000 (17-of-17) – Kyrie Irving vs. IND, 2/10/21 1.000 (13-of-13) – Kevin Durant at WAS, 1/31/21	<b>FT Pct. (Min. 10 Att.)</b>	.916 (11-of-12) – Trae Young at ATL, 1/27/21 (OT)
6 – Bruce Brown at NYK, 1/13/20	<b>Offensive Rebounds</b>	8 – Mitchell Robinson at NYK, 1/13/20
13 – Kevin Durant vs. MIA, 1/25/21 13 – Jarrett Allen vs. UTA, 1/5/21	<b>Defensive Rebounds</b>	14 – Jonas Valanciunas vs. MEM, 12/28/20 (OT)
18 – Jarrett Allen vs. UTA, 1/5/21	<b>Total Rebounds</b>	16 – Hassan Whiteside at SAC, 2/15/21 16 – Andre Drummond at CLE, 1/22/21
9 – Jarrett Allen (3rd) vs. UTA, 1/5/21	<b>Rebounds, Quarter</b>	7 – Bam Adebayo (3rd) vs. MIA, 1/25/21
10 – Jarrett Allen (1st) vs. PHI, 1/7/21	<b>Rebounds, Half</b>	9 – Hassan Whiteside (1st) at SAC, 2/15/21
16 – James Harden at GSW, 2/13/21	<b>Assists</b>	14 – Trae Young at ATL, 1/27/21 (OT) 11 – Trae Young vs. ATL, 12/30/20
6 – James Harden, Five Times	<b>Assists, Quarter</b>	5 – Five Players
11 – James Harden (2nd) at ATL, 1/27/21 (OT)	<b>Assists, Half</b>	7 – Bam Adebayo (2nd) vs. MIA, 1/23/21 7 – Nikola Jokic (1st) vs. DEN, 1/12/21 7 – Tyus Jones (1st) at MEM, 1/8/21 7 – Russell Westbrook (1st) vs. WAS, 1/3/21
5 – Caris LeVert vs. MEM (OT), 12/28/20 4 – Nicolas Claxton vs. ORL, 2/25/21 4 – Bruce Brown at DET, 2/9/21 4 – James Harden vs. ORL, 1/16/21	<b>Steals</b>	7 – Nikola Jokic vs. DEN, 1/12/21
9 – James Harden vs. ORL, 1/16/21	<b>Turnovers</b>	6 – Paul George at LAC, 2/21/21 6 – Ben Simmons at PHI, 2/6/21
5 – James Harden at DET, 2/9/21	<b>Blocked Shots</b>	5 – Hassan Whiteside at SAC, 2/15/21
+33 – James Harden at SAC, 2/15/21	<b>Plus/Minus</b>	+20 – Taurean Prince at CLE, 1/20/21 (2OT) +20 – Solomon Hill vs. ATL, 1/1/21
50:30 – James Harden at CLE, 1/20/21 (2OT) 50:09 – Kevin Durant at CLE, 1/20/21 (2OT) 48:22 – Kyrie Irving at CLE, 1/20/21 (2OT) 45:54 – James Harden at ATL, 1/27/21 (OT) 45:26 – Jeff Green at CLE, 1/20/21 (2OT) 43:04 – James Harden vs. LAC, 2/2/21	<b>Minutes Played</b>	50:22 – Cedi Osman at CLE, 1/20/21 (2OT) 45:05 – DeAndre Hunter at ATL, 1/27/21 (OT) 45:05 – Larry Nance Jr. at CLE, 1/20/21 (2OT) 43:38 – Trae Young at ATL, 1/27/21 (OT) 43:18 – Isaac Okoro at CLE, 1/20/21 (2OT) 41:45 – Duncan Robinson vs. MIA, 1/23/21 40:15 – Julius Randle at NYK, 1/13/20

# LAST TIME...

## LAST TIME A NET OR AN OPPONENT INDIVIDUAL HAD...

	NETS	OPPONENTS
40-49 points	40 – Kyrie Irving at SAC, 2/15/21	41 – Russell Westbrook at WAS, 1/31/21
50+ points	51 – Caris LeVert at BOS (OT), 3/3/20	60 – Damian Lillard at POR, 11/8/19
15-19 rebounds	18 – Jarrett Allen vs. UTA, 1/5/21	16 – Hassan Whiteside at SAC, 2/15/21
20+ rebounds	20 – DeAndre Jordan vs. ATL, 12/21/19	21 – Andre Drummond at DET (OT), 1/25/20
25+ rebounds	26 – Reggie Evans at POR, 3/27/13	26 – Anthony Davis vs. NOP, 1/2/19
10+ offensive rebounds	12 – Thomas Robinson at CHA, 4/8/16	12 – JaVale McGee at LAL, 3/22/19
15+ defensive rebounds	15 – DeAndre Jordan vs. ATL, 12/21/19	19 – Nikola Vucevic at ORL, 1/6/20
5+ blocks	5 – James Harden at DET, 2/9/21	5 – Hassan Whiteside at SAC, 2/15/21
10+ blocks	11 – Shawn Bradley vs. IND, 2/6/97	10 – Dikembe Mutombo at NYK, 1/4/04
6+ steals	6 – Caris LeVert at CHA, 2/22/20	7 – Nikola Jokic vs. DEN, 1/12/21
8+ steals	11 – Kendall Gill vs. MIA, 4/3/99	8 – Jason Richardson vs. CHA, 4/15/08
15-19 assists	16 – James Harden at GSW, 2/13/21	17 – Russell Westbrook vs. OKC, 12/5/18
20+ assists	20 – Deron Williams at GSW, 3/30/12	25 – Rajon Rondo at NOP, 12/27/17
15-19 field goals made	15 – Kyrie Irving at SAC, 2/15/21	16 – Russell Westbrook at WAS, 1/31/21
20+ field goals made	21 – Ray Williams at DET, 4/17/82	20 – Luis Scola vs. HOU, 3/13/10
30+ field goals attempted	30 – Kyrie Irving at DET (OT), 1/25/20	30 – Trae Young vs. ATL, 12/21/19
6+ 3-pointers made	6 – Joe Harris at LAL, 2/18/21	6 – Buddy Hield Kyrie Irving at SAC, 2/15/21
8+ 3-pointers made	9 – Kyrie Irving at SAC, 2/15/21	8 – Damian Lillard vs. POR, 8/13/20
15-19 free throws made	17 – Kyrie Irving vs. IND, 2/10/21	18 – Joel Embiid at PHI (OT), 2/20/20
20+ free throws attempted	21 – Deron Williams at CHA, 3/4/12	23 – James Harden at HOU (OT), 1/16/19
10+ turnovers	11 – Richard Jefferson at CHI, 11/5/04	10 – Karl-Anthony Towns at MIN, 11/12/18
Triple-Double	James Harden (29 pts, 11 rebs, 14 asts) vs. SAC, 2/23/21	Kyle Lowry (12 pts, 11 rebs, 12 asts) vs. TOR, 2/12/20
20/20 Game (PTS/REBS)	Jarrett Allen at at CLE, 11/25/19 (22 pts, 21 rebs)	Andre Drummond at DET (OT), 1/25/20 (20 pts, 21 rebs)
30/20 Game (PTS/REBS)	Sam Bowie vs. MIN, 3/20/91 (38 pts, 20 rebs)	JaVale McGee at LAL, 3/22/19 (33 pts, 20 rebs)
20/20 Game (PTS/ASTS)	Stephon Marbury vs. IND, 4/25/99 (26 pts, 20 asts)	Mark Jackson vs. DEN, 1/20/97 (21 pts, 22 asts)
Win/Loss at Buzzer	Brook Lopez vs. DET, 3/21/17	Jae Crowder at MEM (OT), 10/27/19

## LAST TIME THE NETS... (SINGLE SEASON)

Won by 20-29 pts	22 (147-125) at OKC, 1/29/21
Won by 30+ pts	37 (129-92) vs. ORL, 2/25/21
Lost by 20-29 pts	23 (141-118) at ATL, 2/28/20
Lost by 30+ pts	34 (149-115) at BOS, 8/5/20
Won 5-10 straight	8, 2/10/21 – 2/25/21
Won 10+ straight	14, 3/12/06 – 4/6/06
Lost 5-9 straight	5, 1/14/20 – 1/23/20
Lost 10+ straight	16, 1/21 – 2/25/17
Scored 40+ in a quarter	41 (2nd quarter) vs. ORL, 2/25/21
Came back from 20+ pts to win	24 at PHX, 2/16/21

# 2020-21 NETS RECORDS WHEN...

Category	Home	Road	Overall	Category	Home	Road	Overall
Led after the 1st quarter	7-1	5-1	12-2	Nets score less than 80	--	--	--
Trailed after the 1st quarter	6-4	4-6	10-10	Nets score 80-89	--	--	--
Tied after the 1st quarter	--	--	--	Nets score 90-99	1-1	--	1-1
	<b>Home</b>	<b>Road</b>	<b>Overall</b>	Nets score 100-109	1-0	1-2	2-2
Led after the 2nd quarter	9-2	6-2	15-4	Nets score 110-119	0-3	2-3	2-6
Trailed after the 2nd quarter	4-3	2-5	6-8	Nets score 120+	11-1	6-2	17-3
Tied after the 2nd quarter	1-0	--	1-0		<b>Home</b>	<b>Road</b>	<b>Overall</b>
	<b>Home</b>	<b>Road</b>	<b>Overall</b>	Opp. scores less than 80	--	--	--
Led after the 3rd quarter	9-0	7-1	16-1	Opp. scores 80-89	1-0	--	1-0
Trailed after the 3rd quarter	3-5	1-7	5-11	Opp. scores 90-99	5-0	1-0	6-0
Tied after the 3rd quarter	1-0	--	1-0	Opp. scores 100-109	1-0	2-1	3-1
	<b>Home</b>	<b>Road</b>	<b>Overall</b>	Opp. scores 110-119	3-2	1-1	4-3
Shot equal/higher FG %	11-1	9-2	20-3	Opp. scores 120+	4-3	4-5	8-8
Shot a lower FG % than opp.	2-4	0-5	2-9		<b>Home</b>	<b>Road</b>	<b>Overall</b>
Shot 50% or better	8-1	6-2	14-3	Outscored opp. bench	6-2	6-2	12-4
Shot between 40-49%	4-4	3-5	8-9	Outscored by opp. bench	7-3	3-5	10-8
Shot under 40%	--	--	--	Equal bench points	--	--	--
	<b>Home</b>	<b>Road</b>	<b>Overall</b>		<b>Home</b>	<b>Road</b>	<b>Overall</b>
Opponent shot 50% or better	2-2	2-5	4-7	Equal or more second chance points	4-2	3-1	7-3
Opponent shot 40-49%	7-3	6-2	13-5	Opp. records more second chance points	9-3	6-6	15-9
Opponent shot under 40%	4-0	1-0	5-0		<b>Home</b>	<b>Road</b>	<b>Overall</b>
	<b>Home</b>	<b>Road</b>	<b>Overall</b>	Equal or more fastbreak points	10-1	9-3	19-4
Attempted equal/more FG	6-1	4-2	10-3	Opp. records more fastbreak points	3-4	0-4	3-8
Attempted fewer FG than opp.	7-4	5-5	12-9		<b>Home</b>	<b>Road</b>	<b>Overall</b>
Made equal/more 3PT	10-3	6-5	16-8	Equal or more points in the paint	10-1	5-0	15-1
Made fewer 3PT than opp.	3-2	3-2	6-4	Opp. records more points in the paint	3-4	4-7	7-11
Attempted equal or more FT	7-4	5-4	12-8		<b>Home</b>	<b>Road</b>	<b>Overall</b>
Attempted fewer FT than opp.	6-1	4-3	10-4	Association Jersey (White)	--	7-4	7-4
	<b>Home</b>	<b>Road</b>	<b>Overall</b>	Icon Jersey (Black)	5-1	0-1	5-2
Equal or more rebounds	12-2	5-2	17-4	Statement Jersey (Grey)	3-2	--	3-2
Opponent out-rebounds	1-3	4-5	5-8	City Jersey (Basquiat)	2-1	1-1	3-2
Equal or more assists	10-2	7-3	17-5	Classic Jersey (Blue)	3-1	1-1	4-2
Opponent records more assists	3-3	2-4	5-7		<b>Home</b>	<b>Road</b>	<b>Overall</b>
Equal or more turnovers	7-4	5-6	12-10	Televised on ABC	--	2-0	2-0
Opponent records more turnovers	6-1	4-1	10-2	Televised on ESPN	0-1	2-0	2-1
				Televised on TNT	4-0	2-0	6-0

## RECORD BY CONFERENCE / DIVISION

VS. EAST: 11-9 VS. WEST: 11-3

ATLANTIC: 3-2		CENTRAL: 2-3		SOUTHEAST: 6-4		SOUTHWEST: 0-2		NORTHWEST: 3-1		PACIFIC: 8-0	
vs. Boston	1-0	vs. Chicago		vs. Atlanta	2-1	vs. Dallas		vs. Denver	1-0	vs. Golden State	2-0
vs. New York	1-0	vs. Cleveland	0-2	vs. Charlotte	0-1	vs. Houston		vs. Minnesota		vs. L.A. Clippers	2-0
vs. Philadelphia	1-1	vs. Detroit	0-1	vs. Miami	2-0	vs. Memphis	0-2	vs. Oklahoma City	1-1	vs. L.A. Lakers	1-0
vs. Toronto	0-1	vs. Indiana	1-0	vs. Orlando	2-0	vs. New Orleans		vs. Portland		vs. Phoenix	1-0
		vs. Milwaukee	1-0	vs. Washington	0-2	vs. San Antonio		vs. Utah	1-0	vs. Sacramento	2-0

**Bold Opponents:** No more remaining games this season.

# BACK-TO-BACKS

- The Nets play 14 sets of back-to-back games this season (seven on each half of the schedule). Below is a chart outlining the Nets' back-to-back games for 2020-21 season:

FIRST GAME		SECOND GAME	
DATE/OPPONENT	SCORE/RESULT	DATE/OPPONENT	SCORE/RESULT
12/27/20 at Charlotte	106-104 (L)	12/28/20 vs. Memphis	116-111 (L/OT)
01/07/21 vs. Philadelphia	122-109 (W)	01/08/21 at Memphis	115-110 (L)
01/12/21 vs. Denver	122-116 (W)	01/13/21 at New York	116-109 (W)
01/22/21 at Cleveland	125-113 (L)	01/23/21 vs. Miami	128-124 (W)
02/05/21 vs. Toronto	123-117 (L)	02/06/21 at Philadelphia	124-108 (L)
02/09/21 at Detroit	122-111 (L)	02/10/21 vs. Indiana	104-94 (W)
02/15/21 at Sacramento	136-125 (W)	02/16/21 at Phoenix	128-124 (W)
3/23/21 at Portland	--	3/24/21 at Utah	--
3/31/21 vs. Houston	--	4/1/21 vs. Charlotte	--
4/4/21 at Chicago	--	4/5/21 vs. New York	--
4/20/21 at New Orleans	--	4/21/21 at Toronto	--
4/29/21 at Indiana	--	4/30/21 vs. Portland	--
5/11/21 at Chicago	--	5/12/21 vs. San Antonio	--
5/15/21 vs. Chicago	--	5/16/21 vs. Cleveland	--

	TOTAL	FIRST GAME	SECOND GAME
Home/Away	3	2-1	1-2
Away/Away	3	1-0	1-0
Home/Home	2	--	--
Away/Home	6	0-3	2-1
<b>TOTAL</b>	<b>14</b>	<b>3-4</b>	<b>4-3</b>

SEASON	# B2BS	1ST GAME	2ND GAME	SWEEPS
2020-21	14	3-4	4-3	2
2019-20	10	6-4	2-8	1
2018-19	14	8-6	4-10	3
2017-18	15	7-8	4-11	0
2016-17	14	6-8	1-13	1
2015-16	15	3-12	2-13	0
2014-15	19	11-8	6-13	5
2013-14	20	14-6	6-14	3
2012-13	23*	10-13	13-10	6

- See the chart (above) for a breakdown of the Nets' total number of back-to-back sets since their first season in Brooklyn.
  - \*Marked a league-high

# TRANSACTIONS – SINCE THE 2020 NBA DRAFT

NOV. 19, 2020:	Acquired guard Landry Shamet and the draft rights to forward Reggie Perry, the 57th overall pick in the second round of the 2020 NBA Draft, from the Los Angeles Clippers and guard Bruce Brown from the Detroit Pistons in a three-team trade. The Nets traded the draft rights to Saddiq Bey, the 19th overall pick in the first round of the 2020 NBA Draft, guard Dzanan Musa, the draft rights to guard Jaylen Hands and Toronto's 2021 second round draft pick to Detroit, and the draft rights to guard/forward Jay Scrubb, the 55th overall pick in the second round of the 2020 NBA Draft, to the Clippers. To complete the deal, the Pistons traded forward Luke Kennard, center Justin Patton, Portland's 2023 second round draft pick and Detroit's second round draft picks in 2024, 2025 and 2026 to the Clippers, and the Clippers dealt guard Rodney McGruder and cash considerations to the Pistons.
NOV. 23, 2020:	Re-signed guard/forward Joe Harris to a multi-year contract.
NOV. 23, 2020:	Signed free agent forward Jeff Green.
NOV. 27, 2020:	Signed forward Reggie Perry.
NOV. 27, 2020:	Re-signed free agent guard Tyler Johnson.
DEC. 1, 2020:	Re-signed guard Chris Chiozza.
DEC. 1, 2020:	Announced their training camp roster of 20 players with the additions of guard Jordan Bowden and forward Nate Sestina.
DEC. 11, 2020:	Requested waivers on guard Jordan Bowden and forward Nate Sestina.
DEC. 16, 2020:	Signed free agent guard Elie Okobo and free agent forward Kaiser Gates.
DEC. 17, 2020:	Requested waivers on forward Kaiser Gates.
DEC. 18, 2020:	Claimed forward Paul Eboua off waivers.
DEC. 19, 2020:	Requested waivers on guards Chris Chiozza and Elie Okobo and forward Paul Eboua.
DEC. 19, 2020:	Exercised the two-way player conversion option on forward Reggie Perry's contract.
DEC. 21, 2020:	Re-signed guard Chris Chiozza to a two-way contract and requested waivers on guard Jeremiah Martin.
JAN. 14, 2021:	Acquired guard James Harden from Houston in a four-team trade. Brooklyn traded Jarrett Allen, Taurean Prince and the draft rights to Aleksandar Vezenkov, the 57th overall pick in the 2017 NBA Draft, to Cleveland, Caris LeVert and Rodions Kurucs, as well as three first round picks (2022, 2024 and 2026) and four first round pick swaps (2021, 2023, 2025 and 2027), to Houston, and cash considerations to Indiana. To complete the deal, Indiana acquired a 2024 second round pick from Cleveland, and the Cavs sent Dante Exum and a 2022 first round draft pick (via Milwaukee) to Houston.
JAN. 28, 2021:	Signed free agent center Norvel Pelle.
JAN. 30, 2021:	Signed free agent guard Iman Shumpert.
FEB. 4, 2021:	Transferred Reggie Perry to the Long Island Nets.
FEB. 8, 2021:	Signed free agent forward Noah Vonleh.
FEB. 16, 2021:	Requested waivers on center Norvel Pelle.
FEB. 16, 2021:	Signed free agent guard/forward Andre Roberson.
FEB. 23, 2021:	Requested waivers on guard/forward Andre Roberson, guard Iman Shumpert and forward Noah Vonleh.
FEB. 24, 2021:	Signed free agent forward Tyler Cook to a 10-day contract.
FEB. 26, 2021:	Signed free agent guard/forward Andre Roberson and guard Iman Shumpert to 10-day contracts.

## HOW THE NETS WERE BUILT

### DRAFT (1):

Nicolas Claxton: 2019 NBA Draft – 31st overall pick on June 20, 2019

### TRADE (4):

**Kevin Durant:** From Golden State (sign-and-trade), along with a protected 2020 first round draft pick, in exchange for D'Angelo Russell, Treveon Graham and Shabazz Napier on July 7, 2019

**Bruce Brown:** From Detroit, as part of a three-team trade with the L.A. Clippers that also included Landry Shamet and the draft rights to Reggie Perry. The Nets traded the draft rights to Saddiq Bey, the 19th overall pick in the first round of the 2020 NBA Draft, guard Dzanan Musa, the draft rights to guard Jaylen Hands and Toronto's 2021 second round draft pick to Detroit, and the draft rights to guard/forward Jay Scrubb, the 55th overall pick in the second round of the 2020 NBA Draft, to the Clippers. To complete the deal, the Pistons traded forward Luke Kennard, center Justin Patton, Portland's 2023 second round draft pick and Detroit's second round draft picks in 2024, 2025 and 2026 to the Clippers, and the Clippers dealt guard Rodney McGruder and cash considerations to the Pistons, on November 19, 2020

**Landry Shamet:** From L.A. Clippers, as part of a three-team trade with Detroit that also included Bruce Brown and the draft rights to Reggie Perry, on November 19, 2020

**James Harden:** From Houston, as part of a four-team trade with Cleveland and Indiana. Brooklyn traded Jarrett Allen, Taurean Prince and the draft rights to Aleksandar Vezenkov to Cleveland, Caris LeVert and Rodions Kurucs, as well as three first round picks (2022, 2024 and 2026) and four first round pick swaps (2021, 2023, 2025 and 2027), to Houston, and cash considerations to Indiana. To complete the deal, Indiana acquired a 2024 second round pick from Cleveland, and the Cavs sent Dante Exum and a 2022 first round draft pick (via Milwaukee) to Houston on January 14, 2021

### FREE AGENCY (10):

**Joe Harris:** Signed as a free agent on July 19, 2016, re-signed a multi-year contract on July 24, 2018 and re-signed a multi-year contract on November 23, 2020

**Spencer Dinwiddie:** Signed as a free agent on December 8, 2016 and re-signed a multi-year contract on December 14, 2018

**DeAndre Jordan:** Signed as a free agent on July 6, 2019

**Kyrie Irving:** Signed as a free agent on July 7, 2019

**Timothé Luwawu-Cabarrot:** Signed a two-way contract on October 23, 2019, signed a 10-day contract on January 15, 2020, signed a second 10-day contract on January 25, 2020, signed a multi-year contract on February 7, 2020

**Tyler Johnson:** Signed as a free agent on June 24, 2020 and re-signed on November 27, 2020

**Jeff Green:** Signed as a free agent on November 23, 2020

**Tyler Cook:** Signed a 10-day contract on February 24, 2021

**Andre Roberson:** Signed a 10-day contract on February 26, 2021

**Iman Shumpert:** Signed a 10-day contract on February 26, 2021

### TWO-WAY CONTRACTS (2):

**Chris Chiozza:** Signed a two-way contract on January 4, 2020, re-signed with the Nets on December 1, 2020 and re-signed a two-way contract with Brooklyn on December 21, 2020

**Reggie Perry:** Selected with the 57th overall pick in the 2020 NBA Draft by the L.A. Clippers on November 18, 2020; draft rights were traded to Brooklyn in a three-team deal on November 19, 2020; signed a contract with the Nets on November 27, 2020; had his contract converted to a two-way deal on December 19, 2020



# COACHING STAFF



## STEVE NASH

Steve Nash was named head coach of the Brooklyn Nets on September 3, 2020, and became the 23rd head coach in the franchise's NBA history.

Nash joined the Nets following five seasons as a player development consultant with the Golden State Warriors, where he contributed to two NBA Championship teams and made four consecutive trips to the NBA Finals.

An eight-time NBA All-Star, Nash played 18 seasons with the Phoenix Suns, Dallas Mavericks and Los Angeles Lakers. He won back-to-back MVP awards in 2005 and 2006 while playing for the Suns, becoming just the 10th player in NBA history to win the award in consecutive seasons. Nash was named to All-NBA teams seven times throughout his career, earning first-team honors three times (2005-07), while twice being named to the second (2008, 2010) and third teams (2002, 2003). A five-time assist champion, Nash currently ranks third in NBA history with 10,335 career assists. The culmination of his brilliant playing career came in 2018 when Nash was enshrined in the Naismith Memorial Basketball Hall of Fame.

Having grown up in Victoria, British Columbia, Nash is one of the most accomplished figures in Canadian basketball history. He was a member of Team Canada from 1993-2004 and served as general manager for the senior national team from 2012-19. Nash played collegiately for four seasons at Santa Clara University prior to being selected 15th overall in the 1996 NBA Draft.

## THE STEVE NASH FILE


YEARS	TEAM	POSITION	HEAD COACH	YEARS	TEAM	POSITION	HEAD COACH
1996-97	Suns	Player	Cotton Fitzsimmons/Danny Ainge	2009-12	Suns	Player	Alvin Gentry
1997-98	Suns	Player	Danny Ainge	2012-13	Lakers	Player	Mike Brown/Bernie Bickerstaff/Mike D'Antoni
1998-04	Mavs	Player	Don Nelson	2013-14	Lakers	Player	Mike D'Antoni
2004-08	Suns	Player	Mike D'Antoni	2015-20	Warriors	Consultant	Steve Kerr
2008-09	Suns	Player	Terry Porter/Alvin Gentry	2020-	Nets	Head Coach	---

**SUNS – 10 SEASONS (1996-98 & 2004-12), MAVS – 6 SEASONS (1998-04), LAKERS – 2 SEASONS (2012-14)**

## ASSISTANT COACHES



**Jacque Vaughn**  
Assistant Coach



**Mike D'Antoni**  
Assistant Coach




**Ime Udoka**  
Assistant Coach



**Adam Harrington**  
Assistant Coach/  
Dir. of Player Development



**Jordan Ott**  
Assistant Coach



**Tiago Splitter**  
Assistant Coach/Player Develop.



**Royal Ivey**  
Assistant Coach



**Ryan Forehan-Kelly**  
Assistant Coach



**Amar'e Stoudemire**  
Player Development Asst.

# #1 – BRUCE BROWN

GUARD · 6-4 · 202 · MIAMI · 8/15/96 · 2 YEARS PRO



## Quick Facts:

- Was acquired by Brooklyn in a three-team trade with Detroit and the L.A. Clippers, arriving from the Pistons on 11/19/20.
- Is the third University of Miami alum to suit up for the Nets, and just the second in the franchise's NBA history, joining Shane Larkin (2015-16) and Rick Barry (1970-72 with the ABA's New York Nets).
- Improved his ppg, FG %, 3FG %, rpg, apg and spg from his rookie to sophomore seasons in Detroit.
- Is a Boston native who completed his high school career at Vermont Academy in Saxtons River, Vt.

	CAREER HIGHS	2020-21 HIGHS
PTS	29, BKN vs. SAC 2/23/21	29, BKN vs. SAC 2/23/21
FGM	11, BKN vs. SAC 2/23/21	11, BKN vs. SAC 2/23/21
FGA	20, DET vs. BKN 11/2/19	13, 2x (last: BKN vs. SAC 2/23/21)
3FGM	3, 3x (last: DET vs. DEN 2/2/20)	2, BKN vs. SAC 2/23/21
3FGA	6, DET vs. BKN 11/2/19	3, BKN vs. SAC 2/23/21
FTM	8, DET vs. WAS 12/16/19	5, BKN vs. SAC 2/23/21
FTA	8, 2x (last: DET vs. WAS 12/16/19)	5, 2x (last: BKN vs. SAC 2/23/21)
OREB	6, BKN at NYK 1/13/21	6, BKN at NYK 1/13/21
DREB	10, 2x (last: DET at ORL 2/12/20)	8, BKN at NYK 1/13/21
TREB	14, BKN at NYK 1/13/21	14, BKN at NYK 1/13/21
ASTS	11, DET at MIA 11/12/19	5, BKN vs. UTA 1/5/21
STLS	5, DET at OKC 2/7/20	4, BKN at DET 2/9/21
BLKS	3, 3x (last: BKN vs. DEN 1/12/21)	3, BKN vs. DEN 1/12/21
MINs	40, DET vs. BKN 11/2/19	34, BKN at LAC 2/21/21


2020-21 SEASON AVERAGES: 7.7 PPG 4.5 RPG 1.2 APG 0.8 SPG 0.3 BPG 20.1 MPG

## LAST FIVE GAMES

GAME	MIN	FG	3FG	FT	OREB	DREB	TREB	AST	PF	STL	TOV	BLK	+/-	PTS
2/25 vs. ORL	25:56	6-9	0-1	2-2	0	4	4	3	1	2	0	0	14	14
2/23 vs. SAC	25:23	11-13	2-3	5-5	2	2	4	2	3	1	0	0	20	29
2/21 at LAC	34:02	6-10	0-0	1-2	4	4	8	2	5	2	1	0	3	13
2/18 at LAL	19:35	3-7	0-1	3-5	3	1	4	1	2	1	0	0	-7	9
2/16 at PHX	26:07	1-5	0-0	0-0	0	2	2	3	1	1	0	1	-1	2

# #4 – CHRIS CHIOZZA

GUARD · 5-11 · 176 · FLORIDA · 11/21/95 · 1 YEAR PRO



## Quick Facts:

- Was signed to a two-way contract on 1/4/20, re-signed with Brooklyn on 12/1/20 and then re-signed on a two-way deal on 12/21/20.
- Appeared in 28 games split between Brooklyn and Washington in the 2019-20 season, averaging 5.1 ppg, 1.9 rpg and 3.0 apg in 14.3 mpg.
- Saw action in 10 games with the Long Island Nets in 2019-20, posting averages of 13.3 ppg, 5.7 rpg, 5.9 apg and 1.8 spg in 31.8 mpg.
- Spent four years (2014-18) at the University of Florida, where he became the program's all-time leader in assists (571).
- Played AAU basketball in his native Memphis on former Net, Thaddeus Young's, Team Thad, alongside current teammate, Jeremiah Martin.

	CAREER HIGHS	2020-21 HIGHS
PTS	14, 4x (last: BKN vs. MEM 12/28/20 (OT))	14, BKN vs. MEM 12/28/20 (OT)
FGM	6, BKN vs. WAS 8/2/20	5, BKN vs. MEM 12/28/20 (OT)
FGA	14, BKN vs. MEM 12/28/20 (OT)	14, BKN vs. MEM 12/28/20 (OT)
3FGM	3, 3x (last: BKN vs. MEM 12/28/20 (OT))	3, BKN vs. MEM 12/28/20 (OT)
3FGA	9, BKN at MIL 8/4/20	8, BKN vs. MEM 12/28/20 (OT)
FTM	4, BKN at PHI 2/6/21	4, BKN at PHI 2/6/21
FTA	4, BKN at PHI 2/6/21	4, BKN at PHI 2/6/21
OREB	2, 2x (last: BKN vs. PHI 1/7/21)	2, BKN vs. PHI 1/7/21
DREB	6, BKN vs. SAC 8/7/20	3, BKN at NYK 1/13/21
TREB	6, 2x (last: BKN vs. SAC 8/7/20)	3, 2x (last: BKN at NYK 1/13/21)
ASTS	10, BKN at MIL 8/4/20	7, BKN at NYK 1/13/21
STLS	4, BKN at ORL 8/11/20	2, BKN at NYK 1/13/21
BLKS	1, 6x (last: BKN vs. PHI 1/7/21)	1, 3x (last: BKN at NYK 1/13/21)
MINs	31, BKN at MIL 8/4/20	27, BKN vs. MEM 12/28/20 (OT)


2020-21 SEASON AVERAGES: 3.4 PPG 0.9 RPG 2.5 APG 0.3 SPG 0.2 BPG 9.1 MPG

## LAST FIVE GAMES

GAME	MIN	FG	3FG	FT	OREB	DREB	TREB	AST	PF	STL	TOV	BLK	+/-	PTS
2/25 vs. ORL	7:17	2-2	2-2	0-0	0	1	1	4	1	0	0	0	8	6
2/23 vs. SAC														
2/21 at LAC														
2/18 at LAL														
2/16 at PHX	10:57	0-1	0-1	0-0	0	1	1	3	1	0	0	0	-5	0

# #33 – NICOLAS CLAXTON

FORWARD/CENTER · 6-11 · 226 · GEORGIA · 4/17/99 · 1 YEAR PRO



## Quick Facts:

- Was selected with the 31st overall pick in the second round of the 2019 NBA Draft by Brooklyn.
- Appeared in 15 games in his rookie season in 2019-20, averaging 4.4 ppg, 2.9 rpg and 1.1 apg in 12.5 mpg.
- Saw action in nine games with the Long Island Nets, averaging 16.7 ppg (.659 FG, .762 FT), 7.3 rpg, 1.8 apg and 1.2 bpg in 21.3 mpg.
- Spent two years at the University of Georgia (2017-19). As a sophomore, he averaged 13.0 ppg, 8.6 rpg, 1.8 apg, 1.1 spg and 2.5 bpg (10th in the nation) en route to All-SEC Second Team honors.
- Has represented the U.S. Virgin Islands in international competition (his father, Charles, is a native of Saint Thomas).

	CAREER HIGHS	2020-21 HIGHS
PTS	15, BKN vs. PHI 1/20/20	10, BKN vs. ORL 2/25/21
FGM	7, BKN vs. MIL 1/18/20	4, BKN vs. ORL 2/25/21
FGA	12, BKN vs. MIL 1/18/20	7, BKN vs. ORL 2/25/21
3FGM	1, BKN vs. PHI 1/20/20	--
3FGA	2, 3x (last: BKN vs. PHI 1/20/20)	--
FTM	3, BKN vs. SAC 2/23/21	3, BKN vs. SAC 2/23/21
FTA	5, BKN at POR 11/8/19	4, BKN vs. SAC 2/23/21
OREB	5, BKN at POR 11/8/19	--
DREB	5, BKN at DET 1/25/20 (OT)	3, BKN vs. ORL 2/25/21
TREB	6, 3x (last: BKN at DET 1/25/20 (OT))	3, BKN vs. ORL 2/25/21
ASTS	3, BKN at CLE 11/25/19	1, 2x (last: BKN vs. ORL 2/25/21)
STLS	4, BKN vs. ORL 2/25/21	4, BKN vs. ORL 2/25/21
BLKS	3, 2x (last: BKN vs. MIL 1/18/20)	2, BKN vs. ORL 2/25/21
MINs	19, BKN vs. MIL 1/18/20	15, BKN vs. ORL 2/25/21

2020-21 SEASON AVERAGES: 7.5 PPG 2.0 RPG 1.0 APG 2.0 SPG 1.5 BPG 14.5 MPG

## LAST FIVE GAMES

GAME	MIN	FG	3FG	FT	OREB	DREB	TREB	AST	PF	STL	TOV	BLK	+/-	PTS
2/25 vs. ORL	15:09	4-7	0-0	2-3	0	3	3	1	1	4	0	2	16	10
2/23 vs. SAC	13:46	1-2	0-0	3-4	0	1	1	1	0	0	1	1	-3	5
2/21 at LAC														
2/18 at LAL														
2/16 at PHX														


DNP – Coach's Decision

DND – Injury/Illness – Right Knee Tendinopathy

DND – Injury/Illness – Right Knee Tendinopathy

## #2 – TYLER COOK

FORWARD · 6-8 · 255 · IOWA · 9/23/97 · 1 YEAR PRO



### Quick Facts:

- Signed a 10-day contract with Brooklyn on 2/24/21.
- Has appeared in 13 NBA games in his professional career, recording averages of 1.8 ppg and 1.1 rpg in 4.2 mpg with Cleveland (11 games) and Denver (two games) in the 2019-20 season.
- Appeared in eight NBA G League games this season with the Iowa Wolves, averaging 20.8 ppg (seventh in the G League at the time) on 59.8 percent shooting from the field with 9.6 rpg and 4.4 apg in 33.3 mpg and registering four double-doubles.
- Played three collegiate years (2016-19) at the University of Iowa, earning All-Big Ten Second Team honors as a junior.

	CAREER HIGHS	2020-21 HIGHS
PTS	4, 3x (last: DEN at TOR 8/14/20)	--
FGM	1, 8x (last: DEN at TOR 8/14/20)	--
FGA	2, 3x (last: DEN at TOR 8/14/20)	--
3FGM	--	--
3FGA	--	--
FTM	2, 3x (last: DEN at TOR 8/14/20)	--
FTA	2, 4x (last: DEN at TOR 8/14/20)	--
OREB	2, 2x (last: DEN at TOR 8/14/20)	--
DREB	2, 2x (last: DEN at TOR 8/14/20)	--
TREB	4, DEN at TOR 8/14/20	--
ASTS	1, CLE at LAL 1/13/20	--
STLS	2, DEN at TOR 8/14/20	--
BLKS	--	--
MINs	16, DEN at TOR 8/14/20	6, BKN vs. ORL 2/25/21


2020-21 SEASON AVERAGES: 0.0 PPG 0.0 RPG 0.0 APG 0.0 SPG 0.0 BPG 0.0 MPG

### LAST FIVE GAMES

GAME	MIN	FG	3FG	FT	OREB	DREB	TREB	AST	PF	STL	TOV	BLK	+/-	PTS
2/25 vs. ORL	6:22	0-0	0-0	0-0	0	0	0	0	2	0	1	0	6	0
2/23 vs. SAC	--	--	--	--	--	--	--	--	--	--	--	--	--	--
2/21 at LAC	--	--	--	--	--	--	--	--	--	--	--	--	--	--
2/18 at LAL	--	--	--	--	--	--	--	--	--	--	--	--	--	--
2/16 at PHX	--	--	--	--	--	--	--	--	--	--	--	--	--	--

## #26 – SPENCER DINWIDDIE

GUARD · 6-5 · 218 · COLORADO · 4/6/93 · 6 YEARS PRO



### Quick Facts:

- Signed with Brooklyn on 12/8/16 and then re-signed a multi-year contract with the Nets on 12/14/18.
- Is one of three players in the league to increase their ppg in each of the last six or more seasons (his entire NBA career), joining Giannis Antetokounmpo (seven straight) and Bojan Bogdanovic (six straight).
- Set single-season career-highs in ppg, rpg, apg and mpg in 2019-20.
- Was one of three finalists for the 2017-18 Most Improved Player Award, and won the Skills Contest at All-Star Weekend in LA in 2018.
- Founded the Dinwiddie Family Foundation, with the goal of empowering disadvantaged and at-risk youth.

	CAREER HIGHS	2020-21 HIGHS
PTS	41, BKN at SAS 12/19/19	9, BKN vs. GSW 12/22/20
FGM	14, BKN at SAS 12/19/19	2, 3x (last: BKN at CHA 12/27/20)
FGA	31, BKN at MIN 12/30/19 (OT)	6, 2x (last: BKN at BOS 12/25/20)
3FGM	7, BKN vs. CHA 12/26/18 (2OT)	1, 2x (last: BKN at CHA 12/27/20)
3FGA	16, BKN vs. CHA 12/26/18 (2OT)	3, BKN vs. GSW 12/22/20
FTM	14, 2x (last: BKN vs. CHI 3/8/20)	4, BKN vs. GSW 12/22/20
FTA	17, BKN vs. NYK 12/26/19	4, BKN vs. GSW 12/22/20
OREB	3, 3x (last: BKN vs. UTA 1/14/20)	--
DREB	8, 2x (last: BKN vs. NYK 12/26/19)	5, BKN vs. GSW 12/22/20
TREB	9, 2x (last: BKN at ATL 1/12/18)	5, BKN vs. GSW 12/22/20
ASTS	14, BKN vs. MIA 1/10/20	4, BKN vs. GSW 12/22/20
STLS	3, 8x (last: BKN at WAS 11/16/18)	2, BKN at BOS 12/25/20
BLKS	3, 2x (last: BKN at CLE 11/25/19)	1, BKN at BOS 12/25/20
MINs	43, BKN vs. MEM 11/30/18 (2OT)	29, BKN at BOS 12/25/20


2020-21 SEASON AVERAGES: 6.7 PPG 4.3 RPG 3.0 APG 0.7 SPG 0.3 BPG 21.4 MPG

### LAST FIVE GAMES

GAME	MIN	FG	3FG	FT	OREB	DREB	TREB	AST	PF	STL	TOV	BLK	+/-	PTS
2/25 vs. ORL														
2/23 vs. SAC														
2/21 at LAC														
2/18 at LAL														
2/16 at PHX														

## #7 – KEVIN DURANT

FORWARD · 6-10 · 225 · TEXAS · 9/29/88 · 13 YEARS PRO



### Quick Facts:

- Was acquired via a sign-and-trade with Golden State on 7/7/19.
- Did not play in the 2019-20 season (right Achilles rehab).
- Is just the fourth player to earn MVP honors (2013-14) and suit up for the Nets, joining Kevin Garnett, Julius Erving and Bob McAdoo.
- Has won four scoring titles in his career (2010-12, 2014) tied with George Gervin and Allen Iverson for the third-most in NBA history. He trails only Michael Jordan (10) and Wilt Chamberlain (seven).
- Founded the Kevin Durant Charity Foundation to enrich the lives of at-risk youth from low-income backgrounds through educational, athletic and social programs.

	CAREER HIGHS	2020-21 HIGHS
PTS	54, OKC vs. GSW 1/17/14	42, BKN vs. ORL 1/16/21
FGM	19, 2x (last: OKC vs. GSW 1/17/14)	16, BKN vs. ORL 1/16/21
FGA	34, 2x (last: OKC at UTA 1/7/14)	26, 2x (last: BKN at ATL 1/27/21 OT)
3FGM	7, 5x (last: GSW vs. OKC 11/3/16)	5, 2x (last: BKN vs. ORL 1/16/21)
3FGA	15, OKC at PHX 4/16/14	12, BKN vs. MIA 1/25/21
FTM	24, OKC at LAC 1/23/09	13, BKN at WAS 1/31/21
FTA	26, OKC at LAC 1/23/09	15, BKN vs. OKC 1/10/21
OREB	4, 10x (last: OKC vs. MEM 1/6/16)	1, 7x (last: BKN at ATL 1/27/21 OT)
DREB	17, 2x (last: GSW vs. TOR 12/28/16)	13, BKN vs. MIA 1/25/21
TREB	18, OKC at MIN 1/26/11 (OT)	13, BKN vs. MIA 1/25/21
ASTS	14, GSW vs. NYK 1/23/18	13, BKN vs. DEN 1/12/21
STLS	5, 4x (last: OKC vs. DEN 1/16/13)	3, BKN vs. GSW 12/22/20
BLKS	7, 2x (last: GSW vs. SAC 2/21/19)	4, BKN at CLE 1/20/21 (2OT)
MINs	54, OKC at ORL 10/30/15 (2OT)	50, BKN at CLE 1/20/21 (2OT)

2020-21 SEASON AVERAGES: 29.0 PPG 7.3 RPG 5.3 APG 0.7 SPG 1.4 BPG 35.8 MPG


### LAST FIVE GAMES

GAME	MIN	FG	3FG	FT	OREB	DREB	TREB	AST	PF	STL	TOV	BLK	+/-	PTS
2/25 vs. ORL														
2/23 vs. SAC														
2/21 at LAC														
2/18 at LAL														
2/16 at PHX														



## #8 – JEFF GREEN

FORWARD · 6-8 · 240 · GEORGETOWN · 8/28/86 · 12 YEARS PRO



### Quick Facts:

- Signed as a free agent with Brooklyn on 11/23/20.
- The Nets are his 10th NBA team, joining Houston, L.A. Clippers, Utah, Orlando, Washington, Cleveland, Memphis, Boston and Seattle/Oklahoma City.
- Is in his 13th season. He missed the entire 2011-12 season after having open heart surgery.
- Has made seven playoff appearances in his career, including a trip to the NBA Finals with Cleveland in 2018.
- The Maryland native and Georgetown product joins Kevin Durant as the only active players to have played for the Seattle SuperSonics.

	CAREER HIGHS	2020-21 HIGHS
PTS	43, BOS vs. MIA 3/18/13	23, BKN at WAS 1/31/21
FGM	14, 5x (last: BOS at DAL 11/3/14)	7, 2x (last: BKN at PHX 2/16/21)
FGA	28, BOS at DAL 11/3/14	14, BKN at PHX 2/16/21
3FGM	8, BOS at WAS 1/22/14 (OT)	4, 3x (last: BKN at WAS 1/31/21)
3FGA	16, BOS at WAS 1/22/14 (OT)	8, BKN vs. TOR 2/5/21
FTM	13, 2x (last: BOS at SAC 2/22/14)	6, BKN vs. MIA 1/25/21
FTA	18, BOS at SAC 2/22/14	6, 3x (last: BKN vs. TOR 2/5/21)
OREB	6, OKC at SAC 2/1/09 (OT)	2, 3x (last: BKN at GSW 2/13/21)
DREB	11, OKC at DAL 2/27/09 (OT)	9, BKN at MEM 1/8/21
TREB	15, OKC at GSW 2/21/09	9, BKN at MEM 1/8/21
ASTS	6, 3x (last: WAS vs. IND 1/30/19)	4, 2x (last: BKN vs. IND 2/10/11)
STLS	4, BOS vs. WAS 12/7/14	3, BKN at OKC 1/29/21
BLKS	5, BOS at PHX 2/22/13	2, BKN at WAS 1/31/21
MINs	54, OKC at NJN 12/1/10 (3OT)	45, BKN at CLE 1/20/21 (2OT)


2020-21 SEASON AVERAGES: 9.4 PPG 3.6 RPG 1.4 APG 0.7 SPG 0.3 BPG 26.5 MPG

### LAST FIVE GAMES

GAME	MIN	FG	3FG	FT	OREB	DREB	TREB	AST	PF	STL	TOV	BLK	+/-	PTS
2/25 vs. ORL														
2/23 vs. SAC														
2/21 at LAC	34:17	2-6	1-3	0-0	0	1	1	0	2	1	1	0	-1	5
2/18 at LAL	33:39	2-4	1-3	0-0	1	2	3	1	0	2	1	0	-3	5
2/16 at PHX	24:38	7-14	2-4	2-3	1	7	8	3	0	0	0	1	6	18

## #13 – JAMES HARDEN

GUARD · 6-5 · 225 · ARIZONA STATE · 8/26/89 · 11 YEARS PRO



### Quick Facts:

- Was acquired from Houston in a four-team trade on 1/14/21.
- Averaged 24.8 ppg, 5.1 rpg and 10.4 apg in 36.3 mpg in eight games with Houston this season prior to being traded to the Nets.
- Is a six-time All-NBA First Team honoree, eight-time NBA All-Star and was named the league's Most Valuable Player in 2018.
- Is a three-time scoring champion (2018-20), the first to win three straight since Kevin Durant from 2010-12, and was the league leader in assists in 2017. He's one of just six players in NBA history to win both scoring and assist titles in their careers, joining LeBron James, Nate Archibald, Oscar Robertson, Jerry West & Russell Westbrook.

	CAREER HIGHS	2020-21 HIGHS
PTS	61, 2x (last: HOU vs. SAS 3/22/19)	44, HOU at POR 12/26/20 (OT)
FGM	20, HOU at CLE 12/11/19	14, BKN at PHX 2/16/21
FGA	41, HOU at MIN 11/16/19	25, 2x (last: BKN at LAC 2/21/21)
3FGM	10, 3x (last: HOU at ORL 12/13/19)	6, 2x (last: BKN at SAC 2/15/21)
3FGA	23, 2x (last: HOU vs. SAC 3/30/19)	13, HOU at POR 12/26/20 (OT)
FTM	24, HOU at SAS 12/3/19 (2OT)	14, HOU at POR 12/26/20 (OT)
FTA	27, HOU vs. MEM 12/31/18	16, HOU at POR 12/26/20 (OT)
OREB	6, HOU at NYK 1/23/19	3, 2x (last: BKN at PHI 2/6/21)
DREB	16, HOU vs. IND 8/12/20	11, 4x (last: BKN at SAC 2/15/21)
TREB	17, 2x (last: HOU vs. IND 8/12/20)	13, BKN at SAC 2/15/21
ASTS	17, 8x (last: HOU at POR 12/26/20 OT)	17, HOU at POR 12/26/20 (OT)
STLS	8, HOU vs. UTA 3/23/16	4, BKN vs. ORL 1/16/21
BLKS	5, BKN at DET 2/9/21	5, BKN at DET 2/9/21
MINs	49, HOU at SAS 12/3/19 (2OT)	51, BKN at CLE 1/20/21 (2OT)


2020-21 SEASON AVERAGES: 24.9 PPG 7.5 RPG 11.1 APG 1.1 SPG 0.7 BPG 37.7 MPG

### LAST FIVE GAMES

GAME	MIN	FG	3FG	FT	OREB	DREB	TREB	AST	PF	STL	TOV	BLK	+/-	PTS
2/25 vs. ORL	33:04	7-16	5-10	1-2	1	8	9	7	3	1	6	0	10	20
2/23 vs. SAC	40:50	9-22	5-10	6-9	1	10	11	14	2	1	4	0	11	29
2/21 at LAC	40:40	13-25	4-9	7-11	1	10	11	7	2	2	3	0	6	37
2/18 at LAL	37:38	7-15	3-7	6-7	0	5	5	11	1	2	1	1	11	23
2/16 at PHX	36:49	14-22	5-11	5-5	0	7	7	11	2	1	2	0	0	38

## #12 – JOE HARRIS

GUARD/FORWARD · 6-6 · 220 · VIRGINIA · 9/6/91 · 6 YEARS PRO



### Quick Facts:

- Signed as a free agent with Brooklyn on 7/19/16, re-signed on a multi-year contract on 7/24/18 and re-signed on a multi-year contract on 11/23/20.
- Is the longest-tenured Net.
- Increased his ppg, rpg, 3FGM/game, 3FGA/game, off. rating, net rating, plus/minus and mpg in each of his first four seasons as a Net.
- Became the first Net to ever win the 3-Point Contest at All-Star Weekend in 2019, and ranks second in Nets history in 3FG %.
- Traveled to Africa in the summer of 2019 as part of the Hoops20 Initiative to fund and build wells.

	CAREER HIGHS	2020-21 HIGHS
PTS	30, 2x (last: BKN at WAS 1/31/21)	30, BKN at WAS 1/31/21
FGM	11, 4x (last: BKN at WAS 1/31/21)	11, 2x (last: BKN at WAS 1/31/21)
FGA	19, BKN vs. PHI 1/7/21	19, BKN vs. PHI 1/7/21
3FGM	8, BKN at WAS 1/31/21	8, BKN at WAS 1/31/21
3FGA	13, BKN at WAS 1/31/21	13, BKN at WAS 1/31/21
FTM	7, BKN vs. TOR 1/4/20	2, 6x (last: BKN at LAC 2/21/21)
FTA	8, BKN vs. TOR 1/4/20	2, 13x (last: BKN vs. SAC 12/23/21)
OREB	5, BKN vs. MEM 12/28/20 (OT)	5, BKN vs. MEM 12/28/20 (OT)
DREB	9, BKN vs. BOS 1/6/18	7, BKN at CLE 1/22/21
TREB	12, BKN vs. BOS 1/6/18	9, BKN at CLE 1/20/21 (2OT)
ASTS	8, BKN at CHI 11/16/19	5, BKN at WAS 1/31/21
STLS	3, 5x (last: BKN vs. DEN 1/12/21)	3, BKN vs. DEN 1/12/21
BLKS	2, 9x (last: BKN at BOS 11/27/19)	1, 7x (last: BKN at GSW 2/13/21)
MINs	48, BKN at CLE 2/13/19 (3OT)	42, 2x (last: BKN at CLE 1/20/21 (2OT))


2020-21 SEASON AVERAGES: 15.1 PPG 3.5 RPG 1.8 APG 0.5 SPG 0.2 BPG 31.0 MPG

### LAST FIVE GAMES

GAME	MIN	FG	3FG	FT	OREB	DREB	TREB	AST	PF	STL	TOV	BLK	+/-	PTS
2/25 vs. ORL	25:22	5-7	4-6	0-0	0	3	3	2	2	0	0	0	20	14
2/23 vs. SAC	32:29	6-10	5-9	1-2	0	4	4	1	3	0	0	0	10	18
2/21 at LAC	35:53	4-11	3-8	2-2	0	2	2	2	0	1	0	0	5	13
2/18 at LAL	30:09	7-10	6-7	1-2	0	5	5	1	2	1	2	0	12	21
2/16 at PHX	31:06	8-13	4-9	2-2	0	4	4	1	1	1	2	0	7	22

# #11 – KYRIE IRVING

GUARD · 6-2 · 199 · DUKE · 3/23/92 · 9 YEARS PRO



## Quick Facts:

- Signed as a free agent with Brooklyn on 7/7/19.
- In just 20 games in the 2019-20 season, he reached the 500-point mark faster than any player in franchise history (19 games), recorded two of the nine 50-point games in Nets history and became the only Net to ever reach the 50-point threshold twice.
- Is a six-time All-Star, former Rookie of the Year and an NBA champion (2016 with Cleveland).
- Is a West Orange, N.J. native who grew up a Nets fan.
- Founded the KAI Family Foundation, which has engaged in a variety of philanthropic endeavors in New York, New Jersey and elsewhere.

	CAREER HIGHS	2020-21 HIGHS
PTS	57, CLE at SAS 3/12/15 (OT)	40, BKN at SAC 2/15/21
FGM	20, CLE at SAS 3/12/15 (OT)	15, 3x (last: BKN at SAC 2/15/21)
FGA	36, CLE vs. POR 1/28/15	28, 2x (last: BKN at DET 2/9/21)
3FGM	11, CLE vs. POR 1/28/15	9, BKN at SAC 2/15/21
3FGA	19, CLE vs. POR 1/28/15	11, 4x (last: BKN at LAC 2/21/21)
FTM	17, BKN vs. IND 2/10/11	17, BKN vs. IND 2/10/11
FTA	17, BKN vs. IND 2/10/11	17, BKN vs. IND 2/10/11
OREB	4, 5x (last: BKN vs. SAC 12/23/21)	4, BKN vs. SAC 12/23/21
DREB	10, 3x (last: BKN at DET 11/2/19)	8, 2x (last: BKN vs. MIA 1/25/21)
TREB	11, 3x (last: BKN vs. ATL 1/1/21)	11, BKN vs. ATL 1/1/21
ASTS	18, BOS vs. TOR 1/16/19	10, BKN vs. WAS 1/3/21
STLS	8, BOS vs. MIA 1/21/19	3, 2x (last: BKN vs. SAC 12/23/21)
BLKS	4, CLE vs. MIL 12/20/13 (OT)	3, BKN at CLE 1/20/21 (2OT)
MINs	48, 2x (last: BKN at CLE 1/20/21 (2OT))	48, BKN at CLE 1/20/21 (2OT)

## 2020-21 SEASON AVERAGES:

27.4 PPG

4.7 RPG

5.9 APG

1.2 SPG

0.6 BPG


35.3 MPG

## LAST FIVE GAMES

GAME	MIN	FG	3FG	FT	OREB	DREB	TREB	AST	PF	STL	TOV	BLK	+/-	PTS
2/25 vs. ORL	30:28	11-18	1-6	4-5	2	3	5	9	2	2	1	0	24	27
2/23 vs. SAC	36:35	8-22	2-6	3-3	4	1	5	7	3	3	3	0	17	21
2/21 at LAC	39:35	12-26	2-11	2-2	2	2	4	8	3	1	0	0	1	28
2/18 at LAL	33:48	7-17	0-5	2-4	3	4	7	5	3	1	5	0	12	16
2/16 at PHX	INACTIVE – Lower Back Tightness													

# #10 – TYLER JOHNSON

GUARD · 6-3 · 194 · FRESNO STATE · 5/7/92 · 6 YEARS PRO



## Quick Facts:

- Signed as a free agent with Brooklyn on 6/24/20 and re-signed with the Nets on 11/27/20.
- Is in his seventh NBA season after going undrafted in the 2014 NBA Draft.
- Appeared in all eight seeding games for Brooklyn in the season restart in Orlando, averaging 12.0 ppg (.405 FG, .389 3FG), 3.0 rpg and 3.0 apg in 24.2 mpg.
- Previously played for Miami (2014-19) and Phoenix (2019-20).
- Is the second-oldest of five siblings; mother is in the U.S. Air Force.

	CAREER HIGHS	2020-21 HIGHS
PTS	32, MIA vs. ORL 12/20/16 (2OT)	17, BKN at PHX 2/16/21
FGM	13, MIA vs. ORL 12/20/16 (2OT)	5, BKN at PHX 2/16/21
FGA	20, MIA vs. ORL 12/20/16 (2OT)	10, BKN at PHX 2/16/21
3FGM	6, MIA at ORL 12/23/18	5, BKN at PHX 2/16/21
3FGA	10, MIA at LAC 11/5/19	8, BKN at PHX 2/16/21
FTM	9, MIA vs. MEM 2/24/18	2, 2x (last: BKN vs. SAC 12/23/21)
FTA	10, MIA vs. SAC 3/7/15 (OT)	2, 2x (last: BKN vs. SAC 12/23/21)
OREB	4, MIA at HOU 2/15/17	1, 2x (BKN vs. IND 2/10/11)
DREB	9, MIA at BOS 12/20/17	5, BKN at PHX 2/16/21
TREB	11, MIA at BOS 12/20/17	5, BKN at PHX 2/16/21
ASTS	9, MIA vs. NOP 3/15/17	7, BKN vs. UTA 1/5/21
STLS	5, MIA vs. PHX 3/21/17	2, 2x (last: BKN vs. SAC 12/23/21)
BLKS	4, MIA vs. IND 12/14/16	--
MINs	48, MIA at PHI 4/15/15	32, BKN at PHX 2/16/21

## 2020-21 SEASON AVERAGES:

4.7 PPG

1.4 RPG

0.9 APG

0.4 SPG

0.0 BPG

13.1 MPG

## LAST FIVE GAMES

GAME	MIN	FG	3FG	FT	OREB	DREB	TREB	AST	PF	STL	TOV	BLK	+/-	PTS
2/25 vs. ORL	19:33	2-6	2-5	0-0	0	3	3	0	0	0	0	0	21	6
2/23 vs. SAC	22:35	2-6	1-4	2-2	0	3	3	3	0	2	0	0	-7	7
2/21 at LAC	INACTIVE – Left Adductor Tightness													
2/18 at LAL	8:08	1-5	1-4	0-0	0	2	2	1	2	0	0	0	11	3
2/16 at PHX	32:08	5-10	5-8	2-2	0	5	5	0	2	0	0	0	12	17

# #6 – DEANDRE JORDAN

CENTER · 6-11 · 265 · TEXAS A&M · 7/21/88 · 12 YEARS PRO



## Quick Facts:

- Signed as a free agent with the Nets on 7/6/19.
- Is the NBA's all-time leader in FG % (.672), and is among the top-four active players in rebounds, offensive rebounds and blocked shots.
- Was an All-Star in 2017, and was All-NBA First Team (2016) and All-NBA Third Team (2015 and 2017).
- Earned a gold medal alongside Kevin Durant and Kyrie Irving with the U.S. Men's Olympic team in Rio in 2016.
- Founded DeAndre Jordan's Treehouse Giving Foundation to support, mentor and educate single parent families by providing enrichment opportunities and resources that enhance the whole family.

	CAREER HIGHS	2020-21 HIGHS
PTS	30, LAC at BOS 2/14/18	13, 2x (last: BKN at LAC 2/21/21)
FGM	12, 3x (last: LAC at NYK 2/8/17)	6, 3x (last: BKN at LAC 2/21/21)
FGA	15, 3x (last: LAC vs. OKC 1/4/18)	8, 2x (last: BKN vs. ORL 2/25/21)
3FGM	1, LAC at DAL 3/13/15	--
3FGA	1, 11x (last: LAC at UTA 3/13/17)	1, BKN vs. SAC 12/23/21
FTM	12, 5x (last: LAC at ORL 12/14/16)	4, BKN vs. ATL 1/1/21
FTA	34, LAC vs. POR 11/30/15	6, 2x (last: BKN vs. SAC 12/23/21)
OREB	12, LAC vs. MIN 12/6/17	4, 2x (last: BKN at SAC 2/15/21)
DREB	20, 2x (last: LAC at NOP 12/28/16)	11, BKN at CHA 12/27/20
TREB	27, LAC at DAL 2/9/15	13, BKN vs. IND 2/10/11
ASTS	9, 2x (last: NYK at SAS 3/15/19)	5, BKN vs. MEM 12/28/20 (OT)
STLS	5, LAC vs. POR 11/8/14	2, BKN at PHI 2/6/21
BLKS	9, LAC at SAC 11/29/13 (OT)	4, 3x (last: BKN vs. SAC 12/23/21)
MINs	45, LAC vs. POR 3/4/15 (OT)	38, BKN vs. MIL 1/18/21

## 2020-21 SEASON AVERAGES:

7.5 PPG

7.3 RPG

1.8 APG

0.3 SPG


1.5 BPG

22.5 MPG

## LAST FIVE GAMES

GAME	MIN	FG	3FG	FT	OREB	DREB	TREB	AST	PF	STL	TOV	BLK	+/-	PTS
2/25 vs. ORL	25:58	4-8	0-0	0-0	3	8	11	2	2	0	4	0	13	8
2/23 vs. SAC	34:08	4-5	0-1	2-6	1	7	8	0	4	0	0	4	12	10
2/21 at LAC	31:35	6-7	0-0	1-2	2	9	11	2	4	1	0	4	2	13
2/18 at LAL	23:38	3-3	0-0	1-4	1	7	8	0	2	0	1	1	17	7
2/16 at PHX	28:04	4-4	0-0	1-1	3	3	6	3	2	0	2	1	-6	9

## #9 – TIMOTHÉ LUWAWU-CABARROT GUARD/FORWARD · 6-7 · 210 · FRANCE · 5/9/95 · 4 YEARS PRO



### Quick Facts:

- Signed a two-way contract with Brooklyn on 10/23/19. Signed two 10-day contracts with the Nets on 1/15/20 and 1/25/20, and then signed a multi-year deal with Brooklyn on 2/7/20.
- A native of Cannes, France, and the only international players on Brooklyn's roster.
- Previously spent time with Philadelphia (2016-18), Oklahoma City (2018-19) and Chicago (2019).
- In eight seeding games in the season restart in Orlando, he averaged 14.8 ppg (.506 FG, .451 3FG) in 22.8 mpg, tallying 20+ points three times after doing so four times in his NBA career prior to the Orlando bubble.

	CAREER HIGHS	2020-21 HIGHS
PTS	26, BKN at MIL 8/4/20	21, BKN vs. MEM 12/28/20 (OT)
FGM	8, 4x (last: BKN at ORL 8/11/20)	7, BKN vs. MEM 12/28/20 (OT)
FGA	17, BKN vs. MEM 12/28/20 (OT)	17, BKN vs. MEM 12/28/20 (OT)
3FGM	6, PHI at MEM 1/22/18	5, BKN at LAL 2/18/21
3FGA	11, PHI vs. BKN 4/4/17	10, BKN vs. MEM 12/28/20 (OT)
FTM	7, PHI vs. HOU 10/30/17	4, BKN vs. MEM 12/28/20 (OT)
FTA	7, 2x (last: PHI vs. BOS 1/11/18)	4, 2x (last: BKN vs. DEN 1/12/21)
OREB	5, BKN at BOS 3/3/20 (OT)	2, 3x (last: BKN vs. IND 2/10/11)
DREB	8, CHI vs. TOR 3/30/19	6, BKN at GSW 2/13/21
TREB	10, CHI vs. TOR 3/30/19	6, 2x (last: BKN at GSW 2/13/21)
ASTS	5, PHI at OKC 1/28/18	4, 2x (last: BKN vs. MIA 1/23/21)
STLS	4, PHI vs. MIL 4/8/17	3, BKN vs. PHI 1/7/21
BLKS	2, CHI vs. TOR 3/30/19	1, 5x (last: BKN at GSW 2/13/21)
MINs	43, PHI at CLE 3/31/17	40, BKN vs. MEM 12/28/20 (OT)


**2020-21 SEASON AVERAGES:** **7.2 PPG** **2.4 RPG** **1.3 APG** **0.7 SPG** **0.2 BPG** **19.5 MPG**

### LAST FIVE GAMES

GAME	MIN	FG	3FG	FT	OREB	DREB	TREB	AST	PF	STL	TOV	BLK	+/-	PTS
2/25 vs. ORL	22:04	1-7	1-6	2-2	1	2	3	2	3	2	0	0	23	5
2/23 vs. SAC														
2/21 at LAC	5:37	0-0	0-0	0-0	0	2	2	0	2	0	0	0	-3	0
2/18 at LAL	26:57	5-9	5-8	0-0	0	2	2	3	6	2	1	0	18	15
2/16 at PHX	22:19	3-4	1-1	2-2	0	2	2	2	1	0	2	0	-1	9

## #0 – REGGIE PERRY

**FORWARD · 6-8 · 250 · MISSISSIPPI STATE · 3/21/00 · ROOKIE**



### Quick Facts:

- Was selected with the 57th overall pick in the second round of the 2020 NBA Draft by the L.A. Clippers, and his draft rights were traded to Brooklyn in a three-team deal on 11/11/20. Signed with the Nets on 11/27/20 and had his contract converted to a two-way deal on 12/19/20.
- Played two collegiate seasons at Mississippi State, averaging 13.4 ppg, 8.6 rpg and 1.4 apg in 27.3 mpg in 65 games (49 starts).
- As a sophomore in 2019-20, he averaged 17.4 ppg, 10.1 rpg and 2.3 apg in 31.1 mpg en route to All-SEC First Team honors and SEC Co-Player of the Year honors (Associated Press).
- A native of Thomasville, Ga., he won a gold medal and was named MVP of the FIBA U19 World Cup while competing for the U.S. men's team.

	CAREER HIGHS
PTS	11, BKN at NYK 1/13/21
FGM	5, BKN at NYK 1/13/21
FGA	8, BKN at CLE 1/20/21 (2OT)
3FGM	1, 2x (last: BKN at OKC 1/29/21)
3FGA	3, BKN at OKC 1/29/21
FTM	2, 2x (last: BKN vs. MIA 1/23/21)
FTA	3, BKN vs. MIA 1/23/21
OREB	4, BKN at CLE 1/20/21 (2OT)
DREB	8, BKN at OKC 1/29/21
TREB	11, BKN at OKC 1/29/21
ASTS	2, 3x (last: BKN at WAS 1/31/21)
STLS	1, 2x (last: BKN at CLE 1/22/21)
BLKS	1, 5x (last: BKN at ATL 1/27/21 OT)
MINs	22, BKN at NYK 1/13/21

**2020-21 SEASON AVERAGES:** **3.6 PPG** **3.7 RPG** **0.9 APG** **0.1 SPG** **0.4 BPG** **10.5 MPG**

### LAST FIVE GAMES

GAME	MIN	FG	3FG	FT	OREB	DREB	TREB	AST	PF	STL	TOV	BLK	+/-	PTS
2/25 vs. ORL														
2/23 vs. SAC														
2/21 at LAC														
2/18 at LAL														
2/16 at PHX														

## #22 – ANDRE ROBERSON

**GUARD/FORWARD · 6-7 · 200 · COLORADO · 12/4/91 · 6 YEARS PRO**



### Quick Facts:

- Signed a 10-day contract with Brooklyn on 2/26/21. Previously signed with Brooklyn as a free agent on 2/16/21 and was waived on 2/23/21.
- Spent the first seven seasons (2013-20) of his NBA career with OKC, appearing in 302 games (269 starts) and averaging 4.6 ppg and 4.0 rpg in 22.3 mpg. Missed the 2018-19 season due to injury.
- Saw action in seven games during the 2019-20 season, recording averages of 2.9 ppg and 3.9 rpg in 12.4 mpg.
- Was an NBA All-Defensive Second Team selection in 2017 and made four playoff appearances with the Thunder, including a trip to the Western Conference Finals in 2016.

	CAREER HIGHS	2020-21 HIGHS
PTS	19, OKC vs. LAL 2/24/17	--
FGM	8, OKC vs. LAL 2/24/17	--
FGA	14, OKC vs. ATL 12/19/16	3, BKN vs. SAC 2/23/21
3FGM	3, 3x (last: OKC vs. LAL 2/24/17)	--
3FGA	9, OKC vs. ATL 12/19/16	2, BKN vs. SAC 2/23/21
FTM	5, OKC vs. DEN 1/7/17	--
FTA	8, OKC vs. DEN 1/7/17	--
OREB	6, 2x (last: OKC at ORL 11/29/17)	1, BKN vs. SAC 2/23/21
DREB	11, OKC vs. PHX 10/28/16 (OT)	3, BKN vs. SAC 2/23/21
TREB	12, 2x (last: OKC vs. DAL 2/19/15)	4, BKN vs. SAC 2/23/21
ASTS	5, 3x (last: OKC vs. HOU 12/25/17)	2, BKN vs. SAC 2/23/21
STLS	5, 2x (last: OKC at MIN 1/13/17)	1, BKN vs. SAC 2/23/21
BLKS	4, 3x (last: OKC vs. ORL 11/13/16)	1, BKN at LAL 2/18/21
MINs	42, OKC vs. DET 11/24/17	17, BKN vs. SAC 2/23/21

**2020-21 SEASON AVERAGES:** **0.0 PPG** **2.5 RPG** **1.0 APG** **0.5 SPG** **0.5 BPG** **10.8 MPG**


### LAST FIVE GAMES

GAME	MIN	FG	3FG	FT	OREB	DREB	TREB	AST	PF	STL	TOV	BLK	+/-	PTS
2/25 vs. ORL	--	--	--	--	--	--	--	--	--	--	--	--	--	--
2/23 vs. SAC	17:21	0-3	0-2	0-0	1	3	4	2	1	1	0	0	-8	0
2/21 at LAC														
2/18 at LAL	4:21	0-0	0-0	0-0	0	1	1	0	0	0	1	1	-7	0
2/16 at PHX														



## #20 – LANDRY SHAMET

GUARD · 6-4 · 195 · WICHITA STATE · 3/13/97 · 2 YEARS PRO



### Quick Facts:

- Was acquired from the L.A. Clippers in a three-team trade on 11/19/20.
- The 26th overall pick in the 2018 NBA Draft by Philadelphia, he's third in his draft class in 3FGM, trailing only Trae Young and Luka Doncic.
- Entered the season as a career .402 3FG % shooter on 5.2 3FGA/game.
- Has made two playoff appearances in as many NBA seasons (both with the Clippers).
- Is a Kansas City, Mo., native and a Wichita State alum, who earned All-Rookie Second Team honors after his first NBA season.

	CAREER HIGHS	2020-21 HIGHS
PTS	29, PHI vs. WAS 1/8/19	22, BKN at PHI 2/6/21
FGM	8, 2x (last: LAC at MIA 1/24/20)	7, 2x (last: BKN vs. ORL 2/25/21)
FGA	17, BKN at PHI 2/6/21	17, BKN at PHI 2/6/21
3FGM	8, PHI vs. WAS 1/8/19	5, 2x (last: BKN vs. ORL 2/25/21)
3FGA	14, PHI vs. WAS 1/8/19	13, BKN at PHI 2/6/21
FTM	7, LAC at OKC 12/22/19	4, BKN at NYK 1/13/21
FTA	7, LAC at OKC 12/22/19	5, BKN at NYK 1/13/21
OREB	2, 2x (last: LAC vs. MEM 1/4/20)	1, 5x (last: BKN vs. IND 2/10/21)
DREB	9, BKN vs. ORL 2/25/21	9, BKN vs. ORL 2/25/21
TREB	9, BKN vs. ORL 2/25/21	9, BKN vs. ORL 2/25/21
ASTS	7, PHI at DEN 1/26/19	5, BKN at NYK 1/13/21
STLS	3, 3x (last: BKN vs. MEM 12/28/20 (OT))	3, BKN vs. MEM 12/28/20 (OT)
BLKS	2, LAC vs. HOU 12/19/19	1, 4x (last: BKN at PHX 2/16/21)
MINs	48, LAC at BOS 2/13/20 (2OT)	33, BKN at PHI 2/6/21


2020-21 SEASON AVERAGES: 7.7 PPG 1.7 RPG 1.2 APG 0.5 SPG 0.1 BPG 19.0 MPG

### LAST FIVE GAMES

GAME	MIN	FG	3FG	FT	OREB	DREB	TREB	AST	PF	STL	TOV	BLK	+/-	PTS
2/25 vs. ORL	28:47	7-12	5-9	0-0	0	9	9	0	1	0	1	0	30	19
2/23 vs. SAC	11:22	2-4	2-4	0-0	0	0	0	0	0	0	0	0	-4	6
2/21 at LAC	18:21	1-7	1-7	0-0	0	1	1	0	1	0	1	0	7	3
2/18 at LAL	18:59	3-6	2-3	2-2	0	2	2	0	0	0	1	0	0	10
2/16 at PHX	27:52	5-9	3-6	0-0	0	2	2	2	1	1	2	1	8	13

## #21 – IMAN SHUMPERT

GUARD · 6-5 · 215 · GEORGIA TECH · 6/26/90 · 9 YEARS PRO



### Quick Facts:

- Signed a 10-day contract with Brooklyn on 2/26/21. Previously signed as a free agent with the Nets on 1/30/21 and was waived on 2/23/21.
- Prior to this season, last appeared in an NBA game with Brooklyn last season after signing with the team as a free agent on 11/13/19.
- In 13 games with the Nets in 2019, he recorded averages of 4.2 ppg and 2.6 rpg in 18.5 mpg prior to being waived by the Nets on 12/12/19.
- Has appeared in 79 career postseason games with the Knicks, Cavaliers and Rockets and won an NBA Championship with Cleveland in 2016.

	CAREER HIGHS	2020-21 HIGHS
PTS	27, NYK at SAS 1/2/14	2, BKN vs. SAC 2/23/21
FGM	10, 2x (last: NYK at SAS 1/2/14)	1, BKN vs. SAC 2/23/21
FGA	21, NYK vs. ORL 3/28/12	2, BKN vs. SAC 2/23/21
3FGM	6, 3x (last: SAC vs. LAL 12/27/18)	--
3FGA	11, SAC vs. OKC 11/19/18	1, BKN vs. SAC 2/23/21
FTM	8, NYK vs. UTA 3/9/13	--
FTA	10, 3x (last: CLE vs. ORL 10/21/17)	--
OREB	6, 2x (last: CLE vs. BOS 3/5/16)	1, BKN vs. SAC 2/23/21
DREB	10, CLE vs. BOS 3/5/16	--
TREB	16, CLE vs. BOS 3/5/16	1, BKN vs. SAC 2/23/21
ASTS	9, NYK at ATL 11/13/13	--
STLS	6, 2x (last: CLE at DAL 3/10/15)	--
BLKS	2, 15x (last: SAC at LAC 1/27/19)	--
MINs	45, NYK vs. CHI 4/8/12 (OT)	6, BKN vs. SAC 2/23/21

2020-21 SEASON AVERAGES: 2.0 PPG 1.0 RPG 0.0 APG 0.0 SPG 0.0 BPG 5.5 MPG

### LAST FIVE GAMES



GAME	MIN	FG	3FG	FT	OREB	DREB	TREB	AST	PF	STL	TOV	BLK	+/-	PTS
2/25 vs. ORL	--	--	--	--	--	--	--	--	--	--	--	--	--	--
2/23 vs. SAC	5:31	1-2	0-1	0-0	1	0	1	0	0	0	0	0	-3	2
2/21 at LAC	INACTIVE – Left Hamstring Strain													
2/18 at LAL	INACTIVE – Left Hamstring Strain													
2/16 at PHX	INACTIVE – Left Hamstring Strain													




# NETS PLAYER SOCIAL MEDIA HANDLES

**Bruce Brown #1**




 @BruceBrown11  
 @brucebrown11



**Chris Chiozza #4**




 @Chiozza11  
 @chiozza11



**Nicolas Claxton #33**




 @\_claxton33  
 @nicolasclaxton



**Spencer Dinwiddie #26**



 @SDinwiddie\_25  
 @spencerdinwiddie



**Kevin Durant #7**




 @KDTrey5  
 @easymoneysniper

**Jeff Green #8**




 @unclejeffgreen  
 @unclejeffgreen


**James Harden #13**



 @JHarden13  
 @jharden13

**Joe Harris #12**




 @joeharris\_\_12

**Kyrie Irving #11**



 @KyrieIrving  
 @kyrieirving


**Tyler Johnson #10**




 @Pusha650


**DeAndre Jordan #6**



 @DeAndre  
 @deandre

**Timothé Luwawu-Cabarrot #9**



 @timcabs  
 @7tlc

**Reggie Perry #0**



 @\_R1bang\_  
 @r1bang

**Landry Shamet #20**



 @landryshamet  
 @landryshamet

Team Twitter Handle: @BrooklynNets  
 Team Instagram Handle: @brooklynnets  
 Public Relations Department Twitter Handle: @BKN\_NETSPR