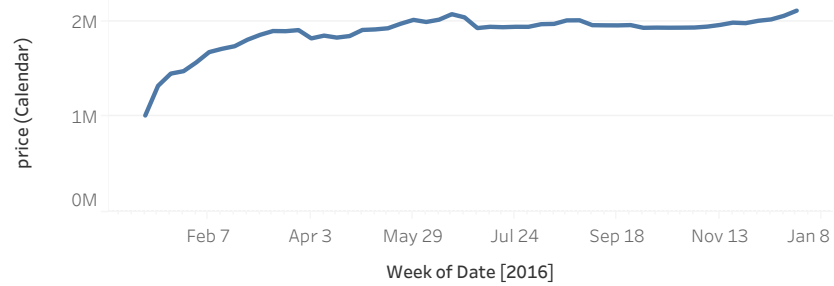
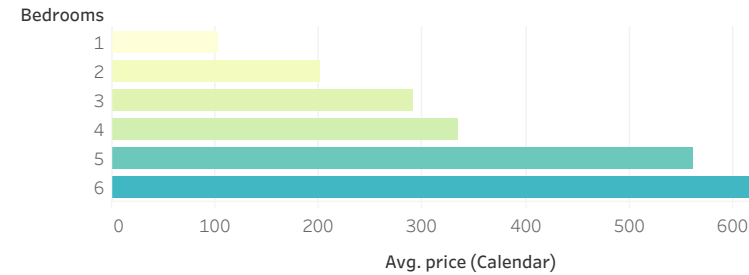


AirBnB Trends Dashboard

Yearly Price Trends



Cost Per Bedroom

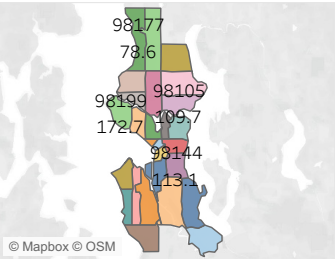


Bedrooms vs. Buyers

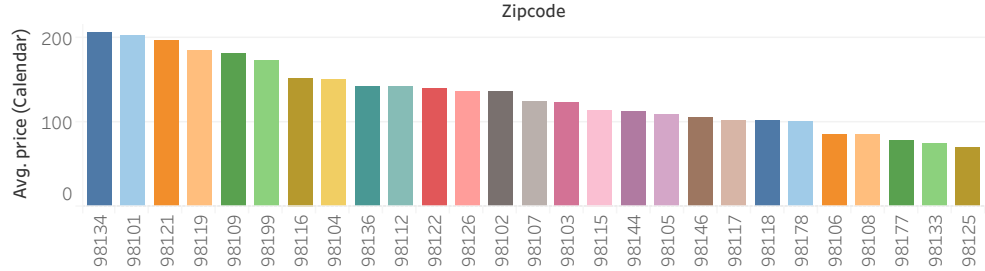
Bedrooms	
1	1,811
2	483
3	206
4	55

Distinct count of Listing Id broken down by Bedrooms. The view is filtered on Bedrooms, which excludes Null and 0.

ZIP Code-Wise Price Averages



Average Price by ZIP Code



Price Trends by Room Type and Bedroom Count

Room Type	Bedrooms	
Entire home/apt	1	134.2
	2	200.8
	3	291.6
	4	335.0
	5	562.8
	6	661.4
Private room	1	70.0