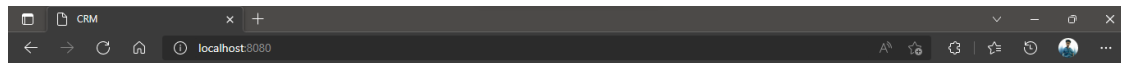


ORM and Spring MVC Assignment Solution

1. Home Page - <http://localhost:8080/>

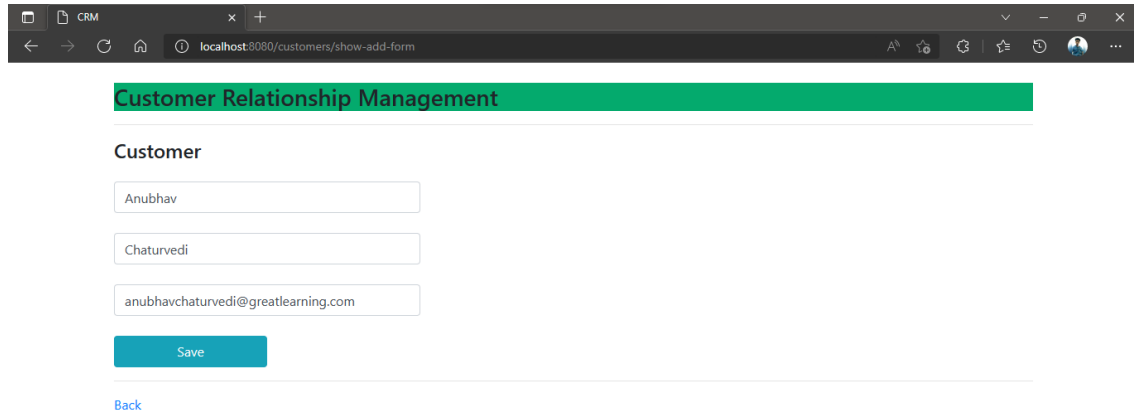


2. List Page (CRUD Operations) - <http://localhost:8080/customers/list/>



Customer Relationship Management			
Add Customer Back			
First Name	Last Name	Email Id	Action
Harshit	Choudhary	Harshit@greatlearning.in	Update Delete
Ankit	Garg	Ankit@greatlearning.in	Update Delete
Monica	Sharma	Monica@greatlearning.in	Update Delete
Bhavya	Shetty	Bhavya@greatlearning.in	Update Delete

3. Add Customer - <http://localhost:8080/customers/show-add-form/>



Customer Relationship Management

Customer

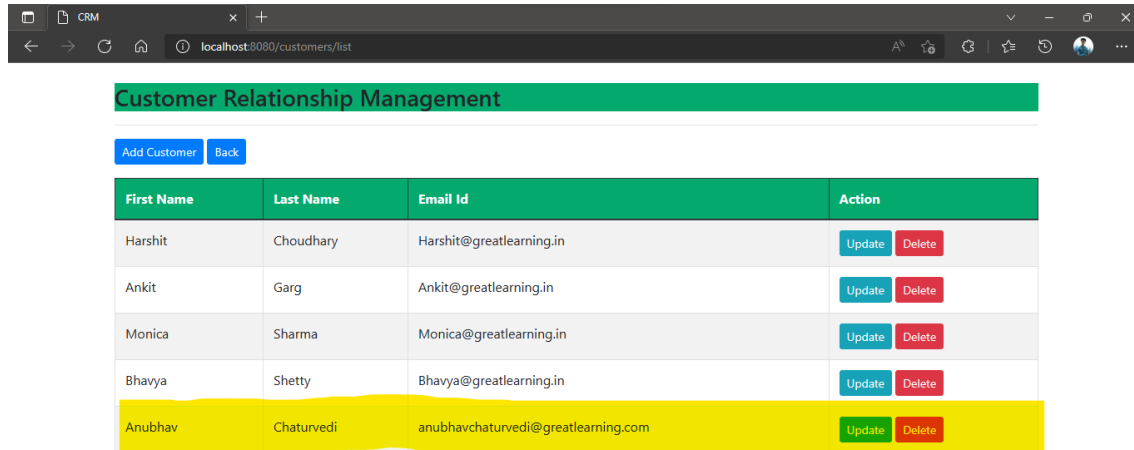
Anubhav

Chaturvedi

anubhavchaturvedi@greatlearning.com

Save

[Back](#)



Customer Relationship Management

[Add Customer](#) [Back](#)

First Name	Last Name	Email Id	Action
Harshit	Choudhary	Harshit@greatlearning.in	Update Delete
Ankit	Garg	Ankit@greatlearning.in	Update Delete
Monica	Sharma	Monica@greatlearning.in	Update Delete
Bhavya	Shetty	Bhavya@greatlearning.in	Update Delete
Anubhav	Chaturvedi	anubhavchaturvedi@greatlearning.com	Update Delete

4. Update Customer - <http://localhost:8080/customers/show-update-form?customerId=5/>

Customer Relationship Management

Customer

Anu

Chat

anuchat@gl.com

Save

[Back](#)

Customer Relationship Management

[Add Customer](#) [Back](#)

First Name	Last Name	Email Id	Action
Harshit	Choudhary	Harshit@greatlearning.in	Update Delete
Ankit	Garg	Ankit@greatlearning.in	Update Delete
Monica	Sharma	Monica@greatlearning.in	Update Delete
Bhavya	Shetty	Bhavya@greatlearning.in	Update Delete
Anu	Chat	anuchat@gl.com	Update Delete

5. Delete Customer - <http://localhost:8080/customers/delete/>

