

UDAAN

Student Counseling & Risk Analysis System

✨ About UDAAN

UDAAN is an AI-driven Student Risk Identification & Counseling Platform.

Its primary aim is to identify and support students who may be at risk due to academic, attendance, or personal issues — and provide timely guidance and counseling.

The platform provides faculty, counselors, and administrators with a centralized dashboard featuring:

- 📊 Real-time risk analysis (attendance, academics, behavioral trends)
- 👤 Individual student profiling
- 📁 Counseling & follow-up records
- 🔔 Automated alerts & smart recommendations

🎯 Our Vision

"No student should be left behind."

UDAAN's vision is to build a safe, supportive, and data-driven academic environment where every student can achieve their potential with the right guidance at the right time.

🚀 Why UDAAN?

- 🔍 Early detection of at-risk students
- 🤝 Personalized counseling support
- 📈 Data-backed decision making for faculty
- ⌚ Saves time with automated reports & alerts

"Identifying, Supporting, and Empowering Students at Risk"

Login Page

🔑 Login Page – Secure Access Gateway

🔑 Key Features:

- 💻 Simple & Clean UI
- A minimal and intuitive login interface designed for ease of use.
- 👤 Role-Based Access
 - **Students:** Can log in to view their performance, risk status & counseling updates.
 - **Faculty / Counselors:** Can log in to manage student data, add remarks & track counseling.
 - **Admins:** Have full control over system management & analytics.
- 🛡️ Secure Authentication
 - Encrypted password handling
 - Session-based login for security
 - Prevents unauthorized access
- ▶️ Quick Access
- One-click login ensures faster access to the platform without unnecessary steps.
- 📱 Responsive Design
- Works seamlessly across desktop, tablet, and mobile screens.

Welcome Back 🖐️

Please login to continue to your account.

Email

Enter your email


Password

Enter your password

☐ Keep me logged in

Sign in

or







 Sign in with Google

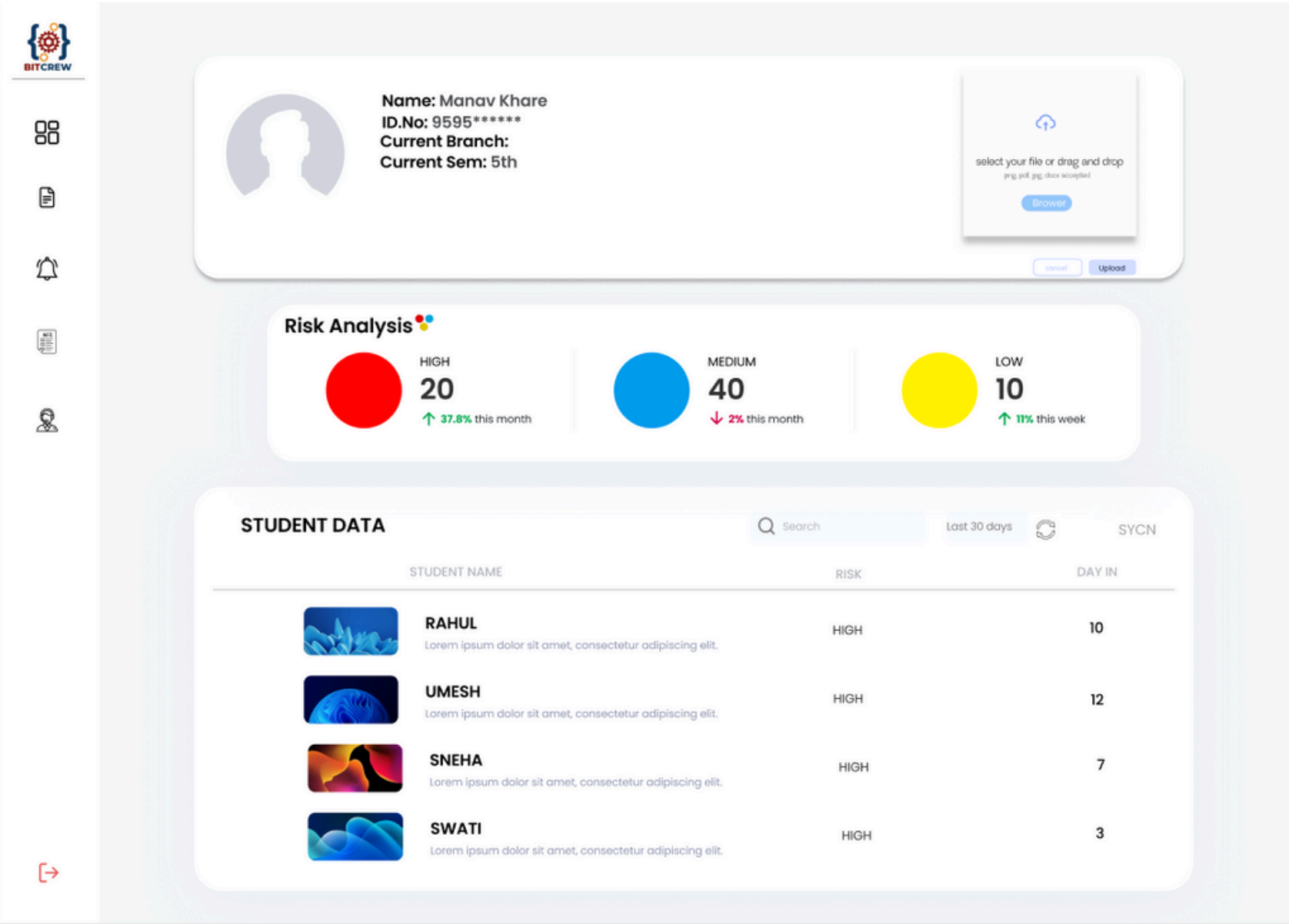
Need an account? [Create one](#)

Dashboard

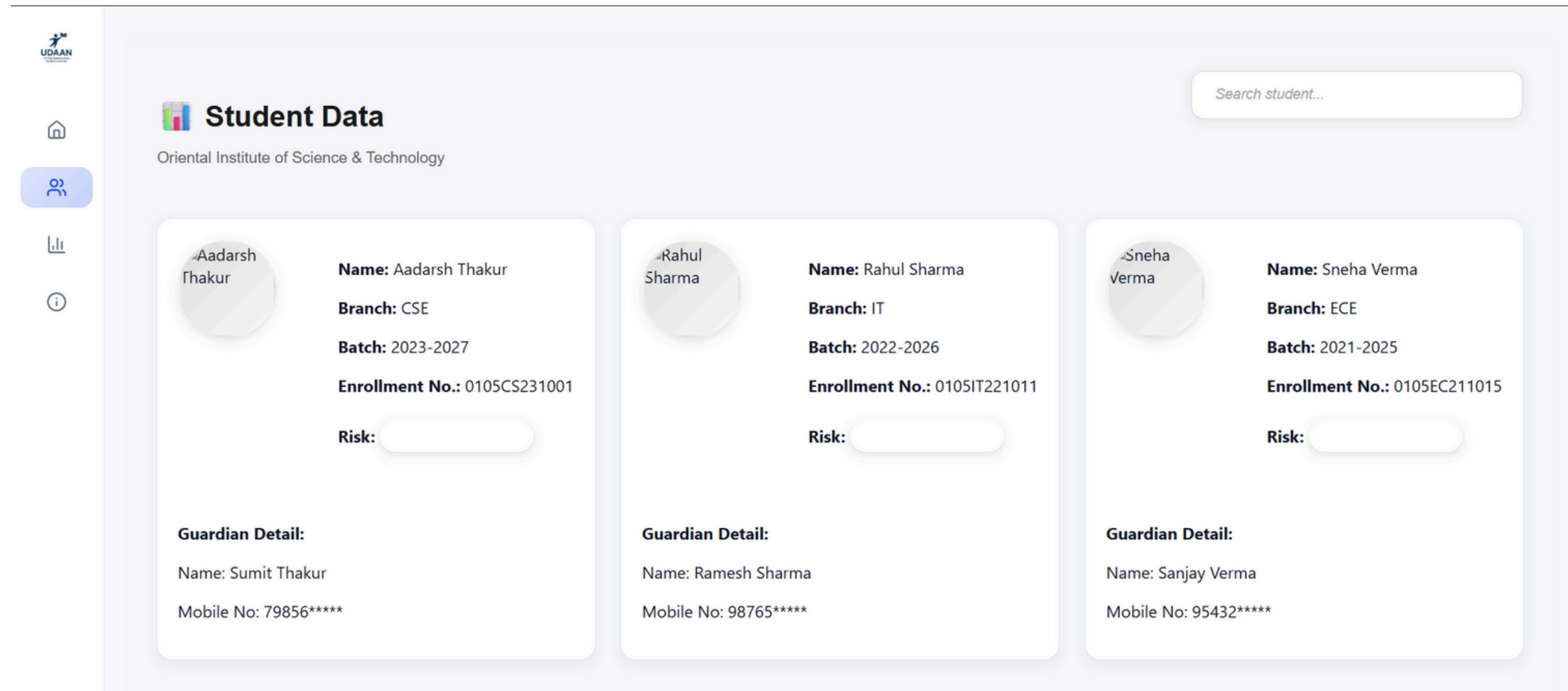
Dashboard – The Central Hub of UDAAN

Key Features:

-  **Student Profile Section**
- **Displays Name, ID, Branch, Semester and allows easy document uploads for complete records.**
-  **Risk Analysis Panel**
- **Shows High / Medium / Low Risk categories with trend indicators (↑ increase / ↓ decrease) to track performance over time.**
-  **Data Visualization**
- **Provides real-time charts & statistics for quick decision-making by faculty and counselors.**
-  **Student Data Table**
- **Lists student photo, name, risk status, and activity days, making it easier to identify at-risk students.**
-  **Smart Search & Filters**
- **Enables faculty to search by name/ID, filter by last 30 days, and manage large datasets efficiently.**
-  **Sync & Update Options**
- **Ensures data is always up-to-date with a single click.**






Student Data Dashboard

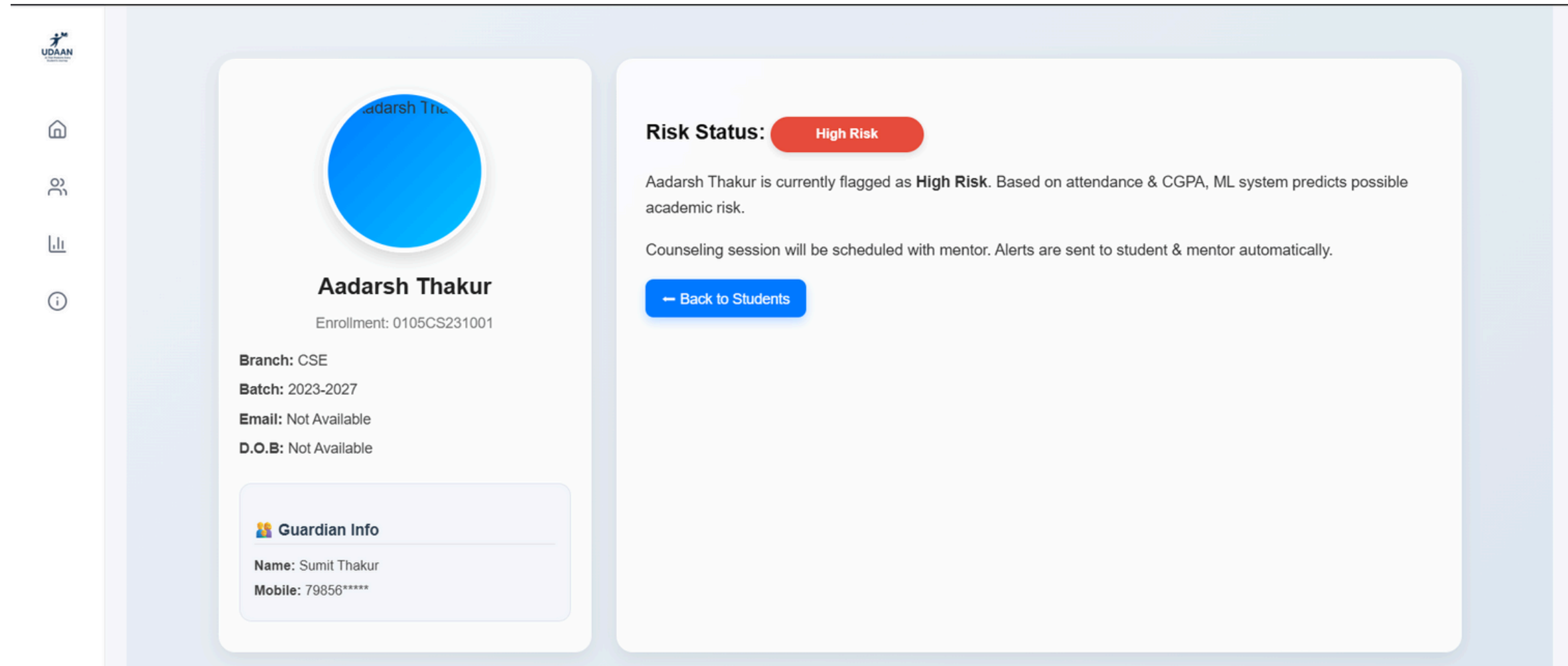


Student Data Dashboard – Risk Monitoring System

Key Features:

-  Student Profile Section
- Displays basic student details (Name, ID No., Branch, Semester) with an option to upload profile picture/document.
-  Risk Analysis Panel
- Categorizes students into High (● Red), Medium (● Blue), and Low (● Yellow) risk levels with real-time percentage changes.
-  Real-Time Trends
- Each risk category shows monthly or weekly percentage change (📈 increase / 📉 decrease), helping faculty track progress.
-  Student Data Table
- Comprehensive list of students including:
 - Student Name with avatar
 - Risk Level (color-coded for clarity)
 - Days in Risk → shows how long student has been at risk

Student Page

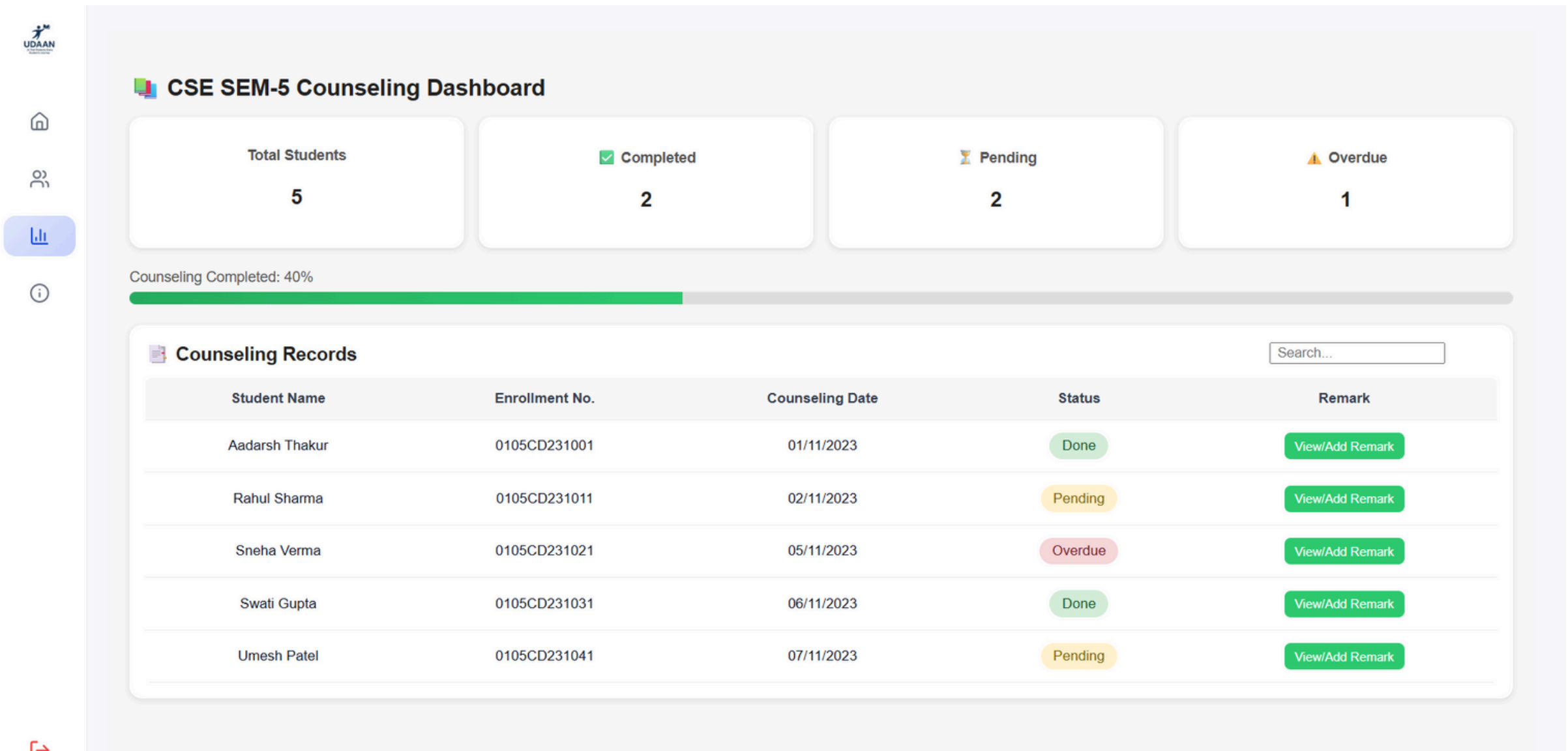


🎓 Student Page – Individual Student Profile

🔑 Key Features:

- 👤 **Personal Information Card**
- **Displays essential details of the student including:**
 - **Name**
 - **Enrollment/ID Number**
 - **Branch & Semester**
 - **Profile photo (optional upload)**
- 📊 **Risk Status Overview**
- **Shows the student's current risk level (High/Medium/Low) using color-coded indicators for clarity.**
- 📈 **Performance & Attendance Trends**
 - **Academic performance**
 - **Attendance records**
 - **Behavioral/counseling notes**
- 📁 **Counseling & Remark Section**
- **Faculty can view previous counseling records and add new remarks/notes for future tracking.**
- 🕒 **Timeline / Activity Log**
- **Keeps history of student's performance, risk changes, and interventions done over time.**

Counseling Dashboard



Counseling Dashboard – Student Support Tracker

Key Features:

- **Total Students Overview**
Shows the total number of students scheduled for counseling in a particular semester/branch.
- **Completion Status**
Displays how many counseling sessions are completed, giving faculty a quick

- **Progress Bar**
A visual indicator (percentage completed) to quickly assess overall progress.
- **Pending Sessions**
Highlights students who are yet to be counseled, ensuring no one is missed.
- **Overdue Alerts**
Flags students whose counseling sessions are delayed or overdue, prompting