

Credit Card Transaction Report

Q4

Q3

Q2

Q1

week_start_date

All

Total Revenue

57M

Total Interest

8M

Transaction Amount

46M

Transaction Count

667K

F

M

Gold

Silver

Blue

Platinum

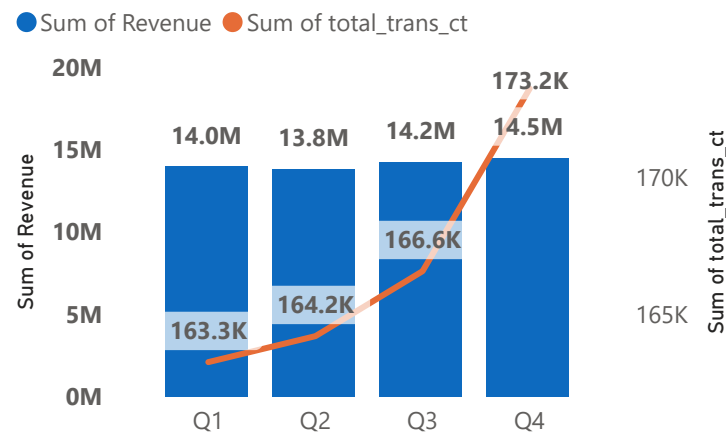
Low

Med

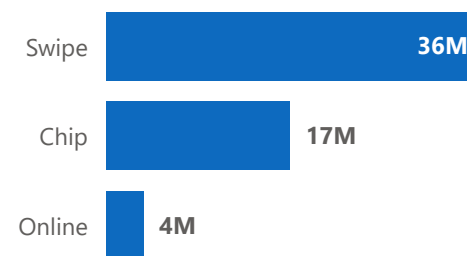
High

card_category	Sum of Revenue	Sum of total_trans_amt	Sum of interest_earned
Blue	47188612	37840749	6614173
Gold	2533682	2091362	384755
Platinum	1135608	953314	161629
Silver	5659109	4647596	821923
Total	56517011	45533021	7982480

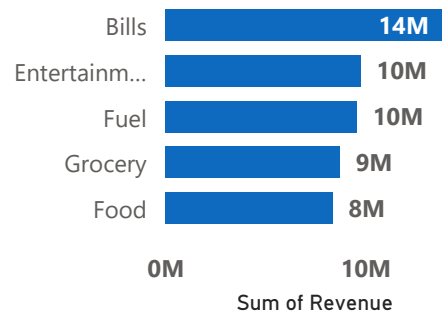
QTR Revenue and total trans count



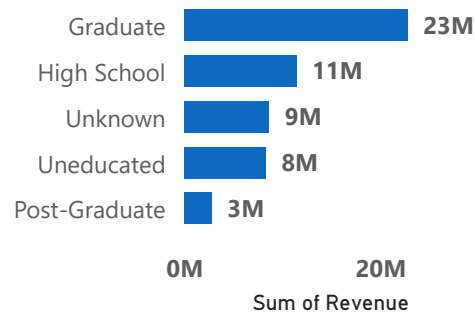
Revenue by Use Chip



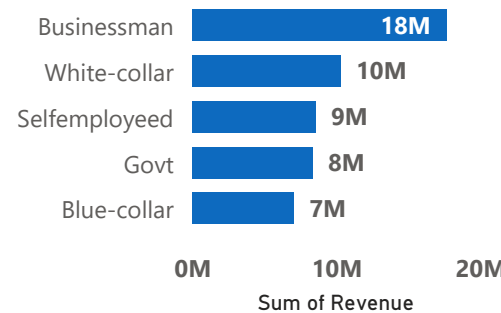
Revenue by Expenditure type



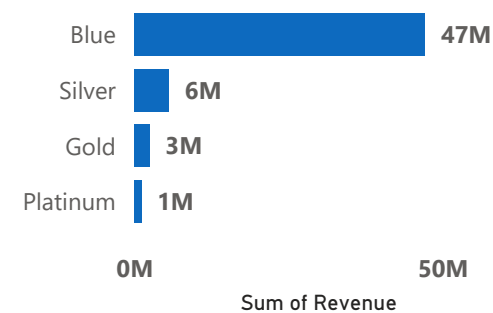
Revenue by Education Level



Revenue by Customer Job



Revenue by Card Category



Credit Card Customer Report

Total Revenue

57M

Total Interest

8M

Total Income

588M

CSS

3.19

Q4

Q3

Q2

Q1

week_start_date

All

M

31M

F

26M

Gold

Silver

Blue

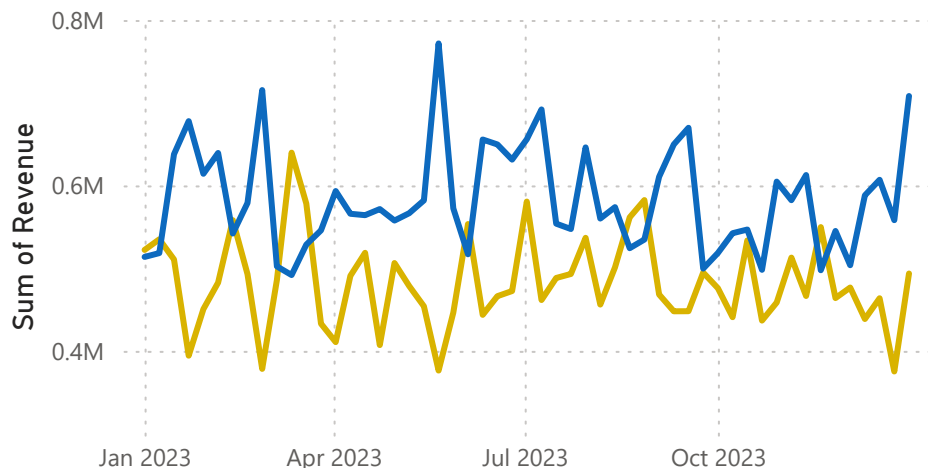
Platinum

Swipe

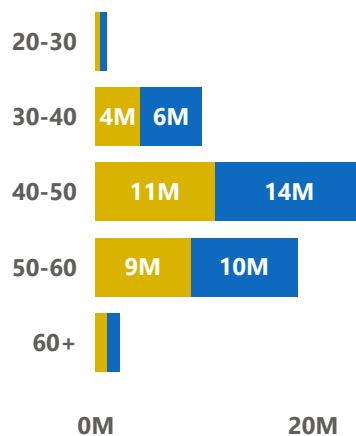
Online

Chip

Revenue by Week

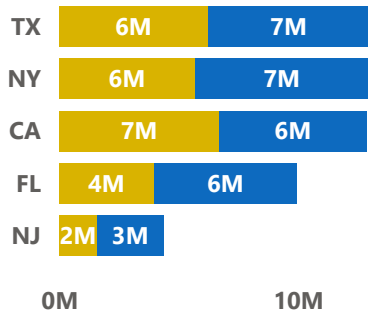


Revenue by Age Group

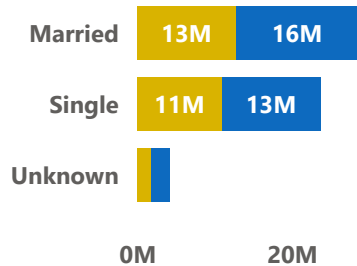


customer_job	Sum of Revenue	Sum of income	Sum of interest_earned
Blue-collar	7040606	73516911	967751
Businessman	17697472	190350431	2584604
Govt	8335534	90834727	1182231
Retirees	4617448	49619308	641692
Selfemployed	8542826	77659931	1141510
White-collar	10283124	105618475	1464691
Total	56517011	587599783	7982480

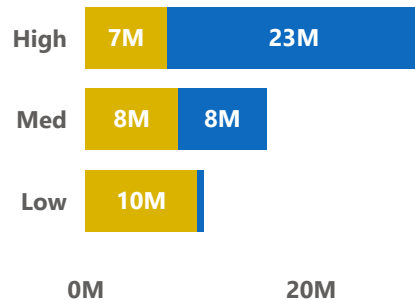
Top 5 States



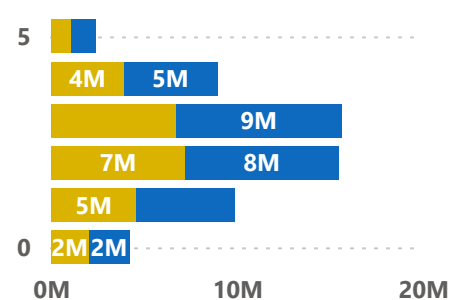
Revenue by Marital Status



Revenue by Income Group



Revenue by Dependent



Revenue by Education

