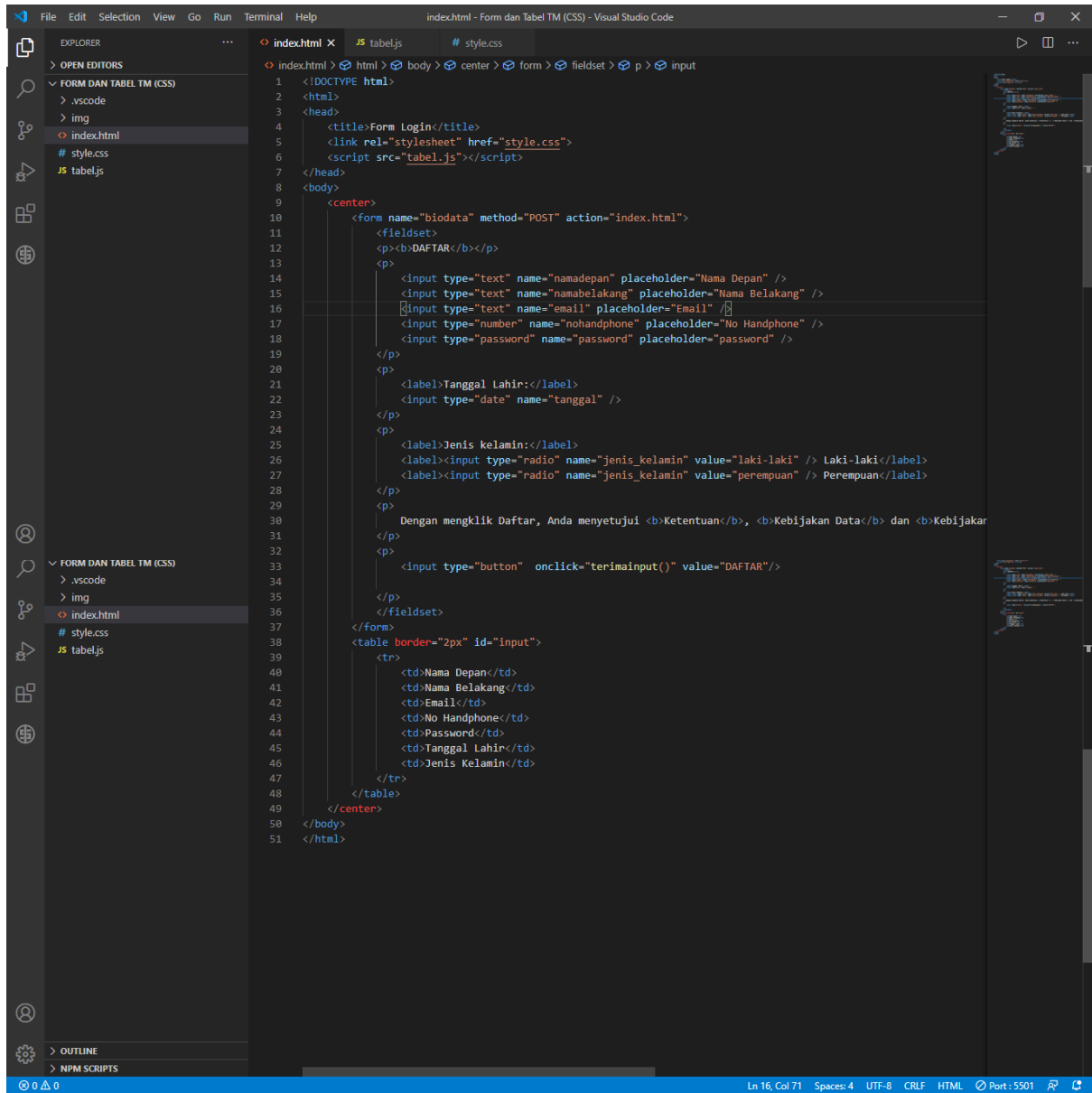


Nama : Salsabil Hafadz Muttaqin

Nim : 192410103079

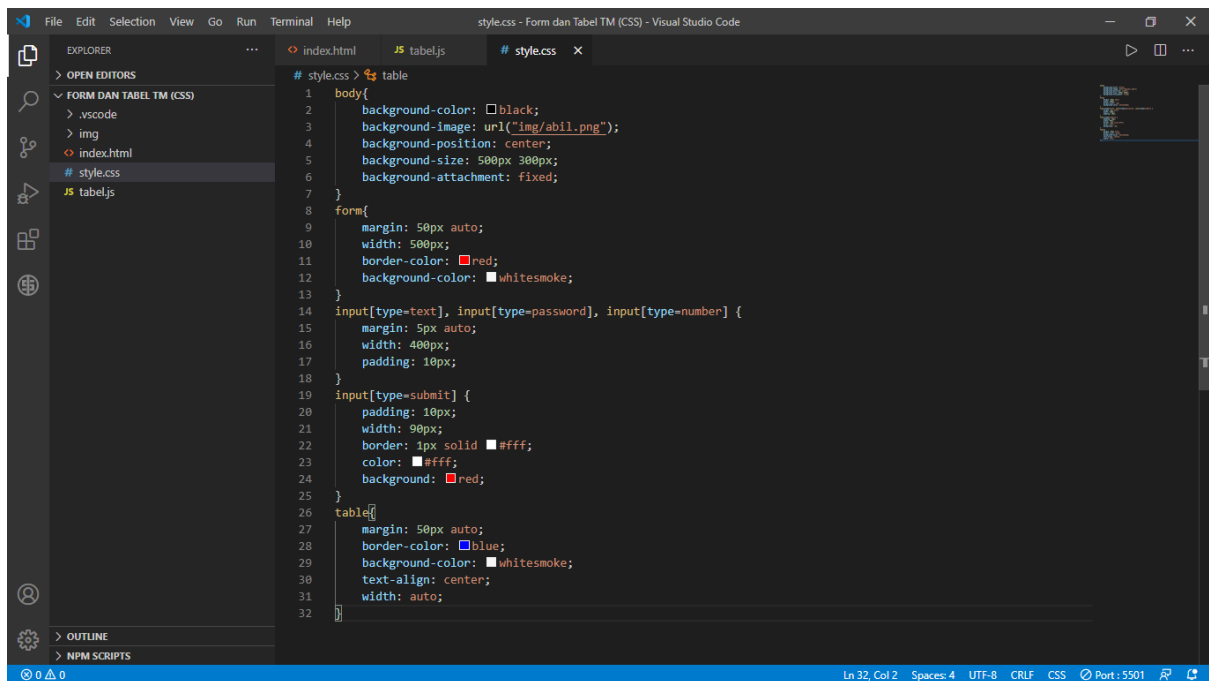
Kelas : Perancangan Website IF A

## ScreenShoot File HTML



```
1 <!DOCTYPE html>
2 <html>
3 <head>
4 <title>Form Login</title>
5 <link rel="stylesheet" href="style.css">
6 <script src="tabel.js"></script>
7 </head>
8 <body>
9 <center>
10 <form name="biodata" method="POST" action="index.html">
11 <fieldset>
12 <p><b>DAFTAR</b></p>
13 <p>
14 <input type="text" name="namadepan" placeholder="Nama Depan" />
15 <input type="text" name="namabelakang" placeholder="Nama Belakang" />
16 <input type="text" name="email" placeholder="Email" />
17 <input type="number" name="nohandphone" placeholder="No Handphone" />
18 <input type="password" name="password" placeholder="password" />
19 </p>
20 <p>
21 <label>Tanggal Lahir:</label>
22 <input type="date" name="tanggal" />
23 </p>
24 <p>
25 <label>Jenis kelamin:</label>
26 <label><input type="radio" name="jenis_kelamin" value="laki-laki" /> laki-laki</label>
27 <label><input type="radio" name="jenis_kelamin" value="perempuan" /> Perempuan</label>
28 </p>
29 <p>
30 Dengan mengklik Daftar, Anda menyetujui <b>Ketentuan</b>, <b>Kebijakan Data</b> dan <b>Kebijakan
31 </p>
32 <p>
33 <input type="button" onclick="terimainput()" value="DAFTAR"/>
34 </p>
35 </fieldset>
36 </form>
37 <table border="2px" id="input">
38 <tr>
39 <td>Nama Depan</td>
40 <td>Nama Belakang</td>
41 <td>Email</td>
42 <td>No Handphone</td>
43 <td>Password</td>
44 <td>Tanggal Lahir</td>
45 <td>Jenis Kelamin</td>
46 </tr>
47 </table>
48 </center>
49 </body>
50 </html>
```

## ScreenShoot File CSS

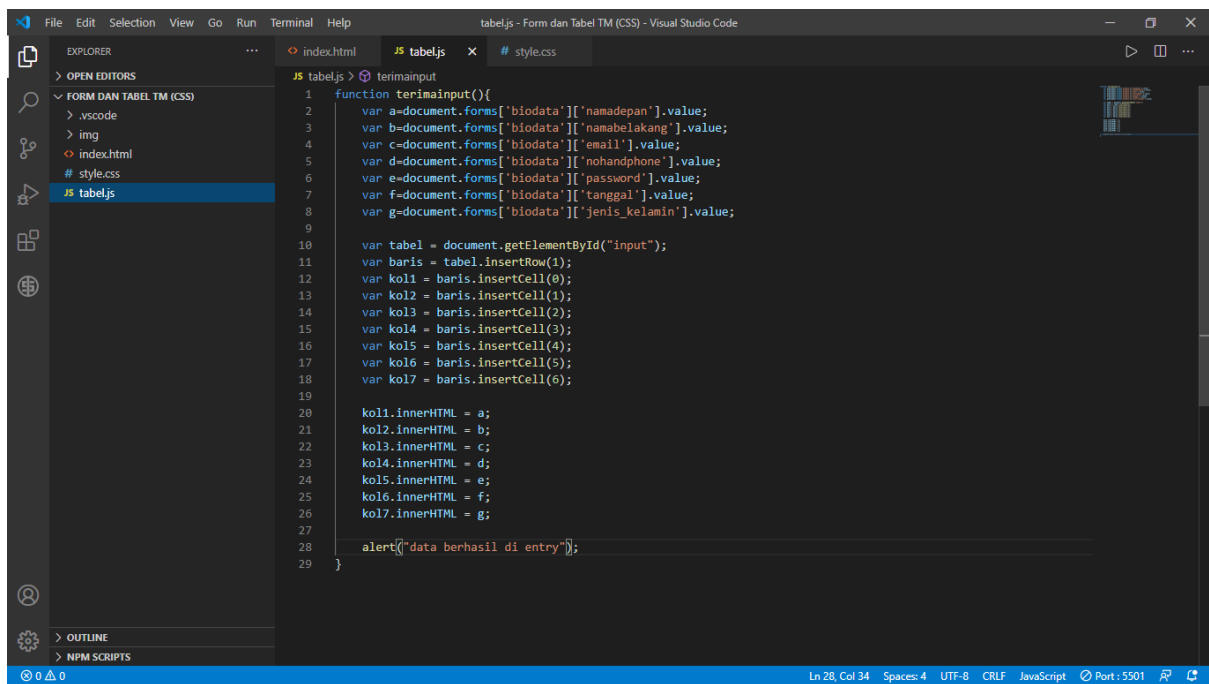


The screenshot shows the Visual Studio Code editor with the 'style.css' file open. The Explorer sidebar on the left shows the project structure: 'FORM DAN TABEL TM (CSS)' containing '.vscode', 'img', 'index.html', 'style.css', and 'tabeljs'. The main editor area displays the following CSS code:

```
1  table
2  {
3      background-color: black;
4      background-image: url("img/abil.png");
5      background-position: center;
6      background-size: 500px 300px;
7      background-attachment: fixed;
8  }
9
10 form{
11     margin: 50px auto;
12     width: 500px;
13     border-color: red;
14     background-color: whitesmoke;
15 }
16
17 input[type=text], input[type=password], input[type=number] {
18     margin: 5px auto;
19     width: 400px;
20     padding: 10px;
21 }
22
23 input[type=submit] {
24     padding: 10px;
25     width: 90px;
26     border: 1px solid #fff;
27     color: #fff;
28     background: red;
29 }
30
31 table{
32     margin: 50px auto;
33     border-color: blue;
34     background-color: whitesmoke;
35     text-align: center;
36     width: auto;
```

The status bar at the bottom indicates 'Ln 32, Col 2', 'Spaces: 4', 'UTF-8', 'CRLF', 'CSS', and 'Port: 5501'.

## ScreenShoot File JavaScript



The screenshot shows the Visual Studio Code editor with the 'tabeljs' file open. The Explorer sidebar on the left shows the project structure: 'FORM DAN TABEL TM (CSS)' containing '.vscode', 'img', 'index.html', 'style.css', and 'tabeljs'. The main editor area displays the following JavaScript code:

```
1  function termainput(){
2      var a=document.forms['biodata']['namadepan'].value;
3      var b=document.forms['biodata']['namabelakang'].value;
4      var c=document.forms['biodata']['email'].value;
5      var d=document.forms['biodata']['nohandphone'].value;
6      var e=document.forms['biodata']['password'].value;
7      var f=document.forms['biodata']['tanggal'].value;
8      var g=document.forms['biodata']['jenis_kelamin'].value;
9
10     var tabel = document.getElementById("input");
11     var baris = tabel.insertRow(1);
12     var kol1 = baris.insertCell(0);
13     var kol2 = baris.insertCell(1);
14     var kol3 = baris.insertCell(2);
15     var kol4 = baris.insertCell(3);
16     var kol5 = baris.insertCell(4);
17     var kol6 = baris.insertCell(5);
18     var kol7 = baris.insertCell(6);
19
20     kol1.innerHTML = a;
21     kol2.innerHTML = b;
22     kol3.innerHTML = c;
23     kol4.innerHTML = d;
24     kol5.innerHTML = e;
25     kol6.innerHTML = f;
26     kol7.innerHTML = g;
27
28     alert("data berhasil di entry");
29 }
```

The status bar at the bottom indicates 'Ln 28, Col 34', 'Spaces: 4', 'UTF-8', 'CRLF', 'JavaScript', and 'Port: 5501'.

## ScreenShoot Hasil

127.0.0.1:5501 says  
data berhasil di entry

OK

Salsabil

Hafadz

salsabilhafadzmuttaqin@gmail.com

085238871443

\*\*\*\*\*

Tanggal Lahir: 02/23/2001

Jenis kelamin: ☒ Laki-laki ☐ Perempuan

Dengan mengklik Daftar, Anda menyetujui **Ketentuan, Kebijakan Data dan Kebijakan Cookie** kami. Anda akan menerima Notifikasi SMS dari Story Creator dan dapat menolaknya kapan saja.

DAFTAR

Nama Depan	Nama Belakang	Email	No Handphone	Password	Tanggal Lahir	Jenis Kelamin
Salsabil	Hafadz	salsabilhafadzmuttaqin@gmail.com	085238871443	cobasaja	2001-02-23	laki-laki