

Credit Card Transaction Report

Total Revenue

56.5M

Total Interest

8.0M

Transaction
Amount

45.5M

Transaction
Count

667K

Card_Category	Revenue	Sum of Annual Fees	Sum of Interest_Earned
Blue	47,188,611.6	37,840,749.0	6,614,172.6
Gold	2,533,682.2	2,091,362.0	384,755.2
Platinum	1,135,608.1	953,314.0	161,629.1
Silver	5,659,109.0	4,647,596.0	821,923.0
Total	56,517,010.8	45,533,021.0	7,982,479.8

Q4 Q3 Q2 Q1

Week_Start_Date

All

F

M

Low

Med

High

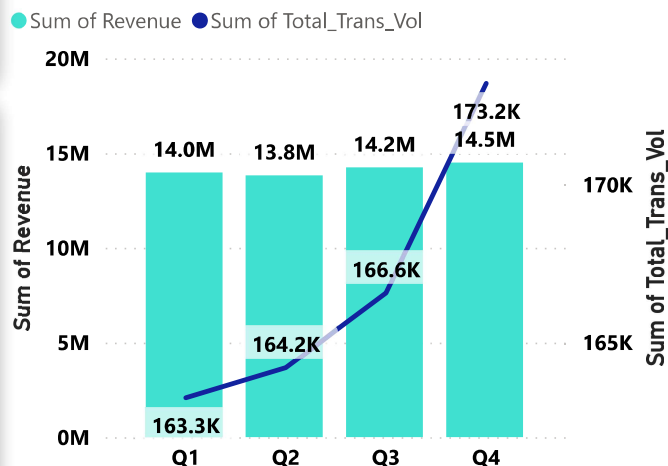
Gold

Silver

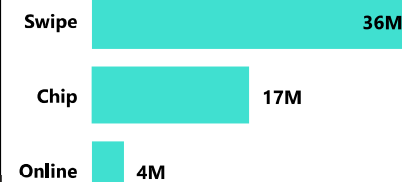
Blue

Plati...

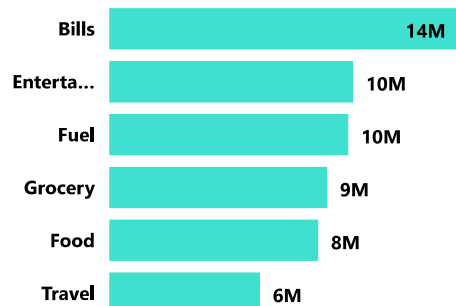
QTR Revenue and Total trans count



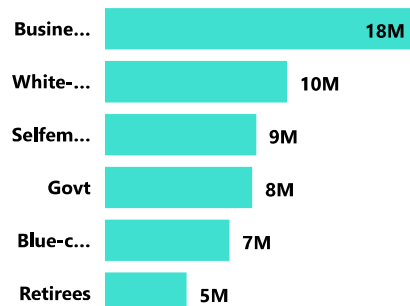
Revenue by Use Chip



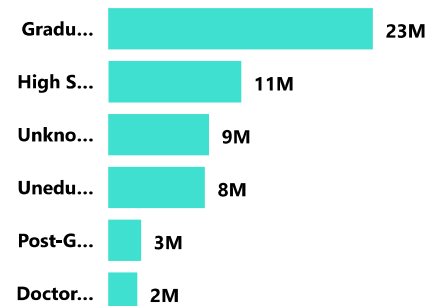
Revenue by Expenditure Type



Revenue by Customer Job



Revenue by Use Chip



Revenue by Card Category

