

Credit Card Transaction Report

Week_Start_Date

All

Count

656K

Revenue

55M

Amount

45M

Total interest

7.8M

Q4

Q3

Q2

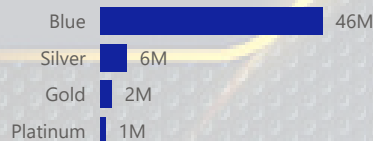
Q1

Med

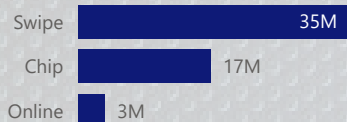
Low

High

Revenue by card



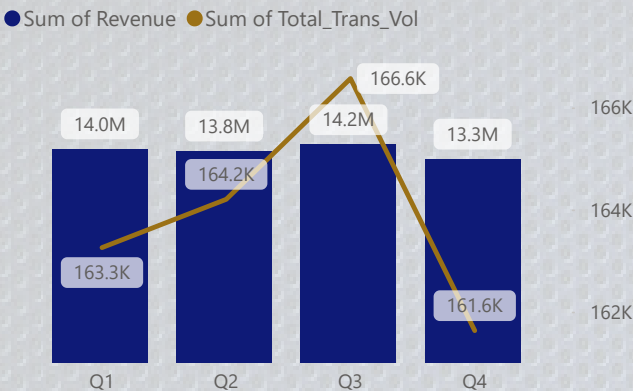
Revenue by chip



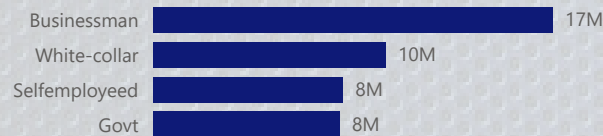
Revenue by Expenditure Type



Sum of Revenue and Sum of Total_Trans_Vol by Qtr



Revenue by job



Silver

Blue

Gold

Platinum

F

M

Card_Category	Sum of Revenue	Sum of Total_Trans_Amt	Sum of Interest_Earned
Blue	46139398	36957875	64,95,887.74
Gold	2454072	2024078	3,73,784.16
Platinum	1135608	953314	1,61,629.05
Silver	5586332	4586746	8,12,081.28
Total	55315410	44522013	78,43,382.23

Revenue by education

