

Credit Card Transactions Report

Revenue

\$57M

Interest

8.0M

Amount

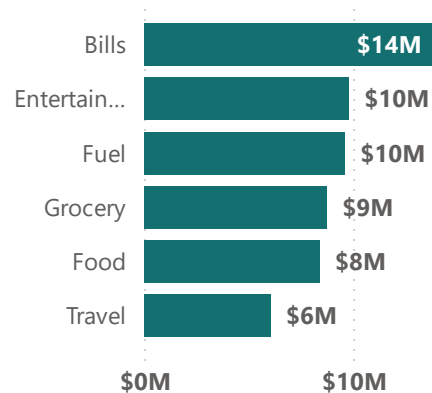
46M

Count

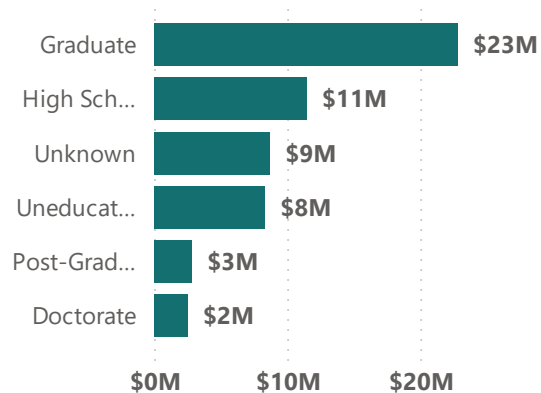
667K

card_category	Sum of Revenue	Sum of total_trans_amt	Sum of interest_earned
Blue	\$47,188,612	37840749	6614173
Silver	\$5,659,109	4647596	821923
Gold	\$2,533,682	2091362	384755
Platinum	\$1,135,608	953314	161629
Total	\$56,517,011	45533021	7982480

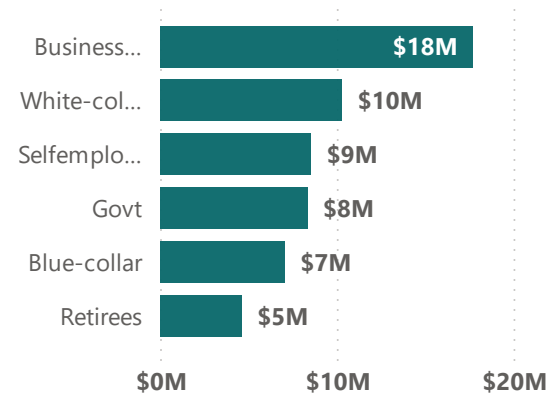
Revenue by Expenditure Type



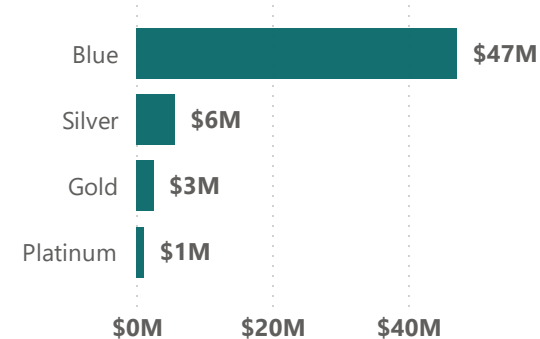
Revenue by Education Type



Revenue by Job Type



Revenue by Card Type



Q4

Q3

Q2

Q1

week_start_date

All

F

M

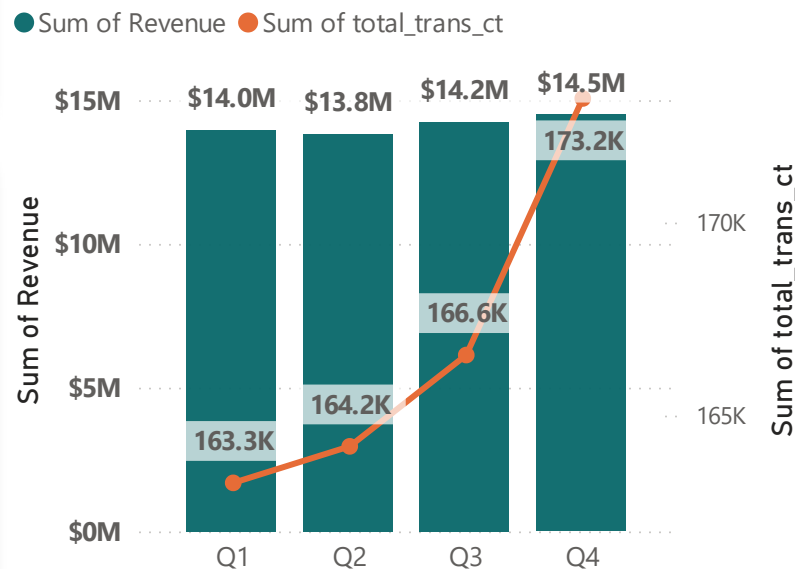
Gold

Silver

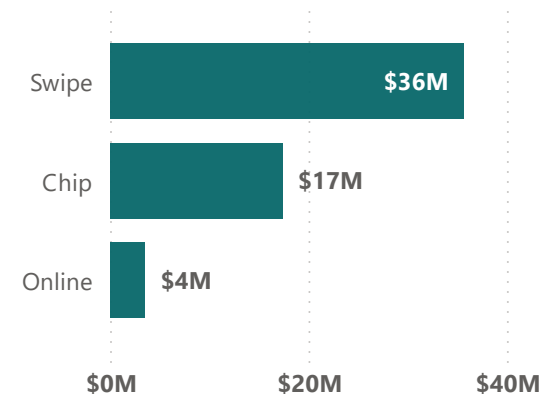
Blue

Platinum

Qtr Revenue & Total Trans. Count



Revenue by Card Type



Credit Card Customer Report

Q4

Q3

Q2

Q1

week_start_date

All

Revenue

\$57M

Interest

8.0M

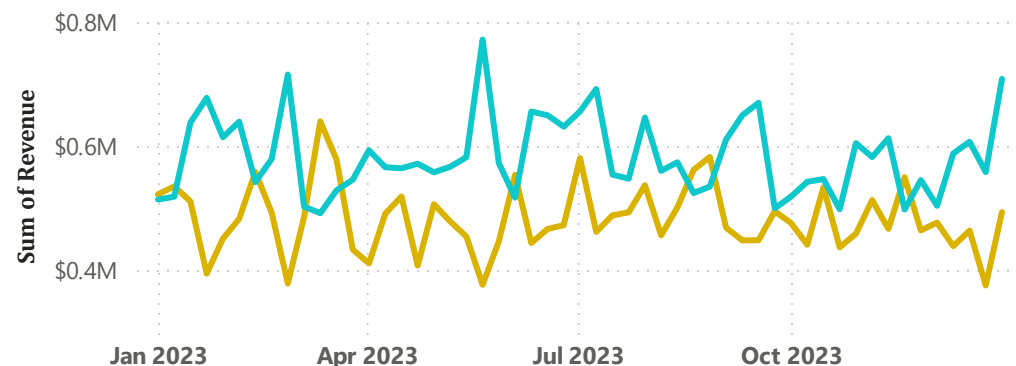
Income

588M

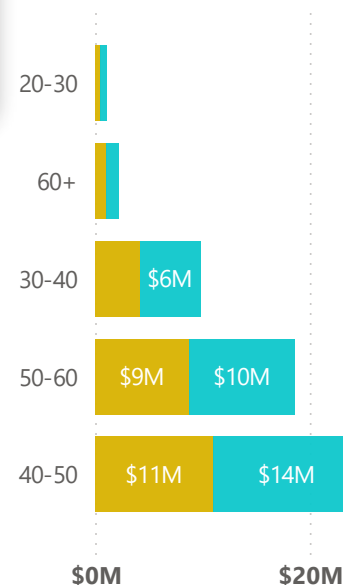
Income

3.19

Revenue by Week



Age Group



M

F

\$31M

\$26M

Gold

Silver

Blue

Platinum

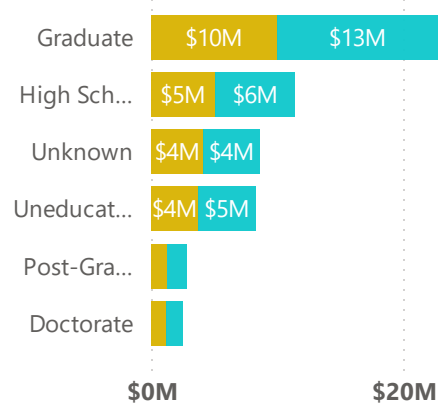
Low Income

Mid Income

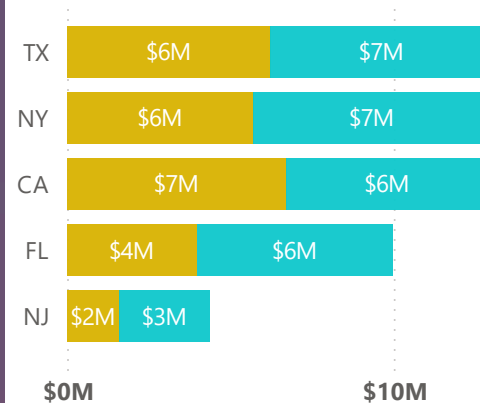
High Income

customer_job	Sum of Revenue	Sum of total_trans_amt	Sum of income
White-collar	\$10,283,124	8359688	105618475
Selfemployed	\$8,542,826	6640301	77659931
Retirees	\$4,617,448	3689646	49619308
Govt	\$8,335,534	6701573	90834727
Businessman	\$17,697,472	14538883	190350431
Blue-collar	\$7,040,606	5602930	73516911
Total	\$56,517,011	45533021	587599783

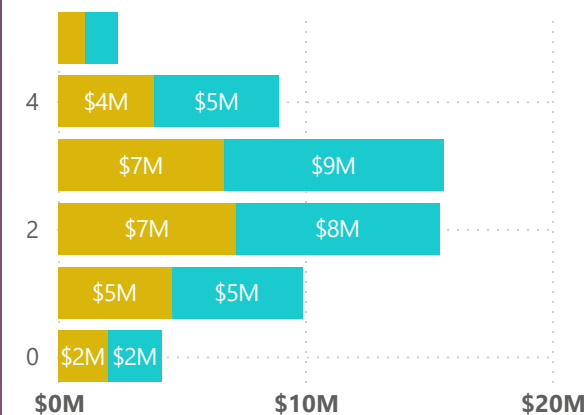
Salary Group



Top 5 States



Dependent Count



Marital Status

