



Credit Card Transaction Report

Revenue
55M

Transaction count
656K

Transaction Amount
45M

Total Interest
7.84M

Card_Category	Sum of Revenue	Sum of Total_Trans_Amt	Sum of Interest_Earned
Blue	46139398	36957875	64,95,887.74
Gold	2454072	2024078	3,73,784.16
Platinum	1135608	953314	1,61,629.05
Silver	5586332	4586746	8,12,081.28
Total	55315410	44522013	78,43,382.23

QTR Revenue and Total trans_count



Week_Start_Date

All

Average of Client_Num by Qtr

Q4	Q3	Q2	Q1
796.68M	734.04M	715.38M	710.63M

Average of Client_Num by Gender

F	M
739.07M	738.93M

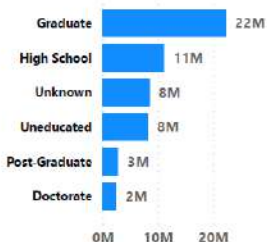
Average of Client_Num by Card_Category

Silver	Blue	Gold	Platinum
--------	------	------	----------

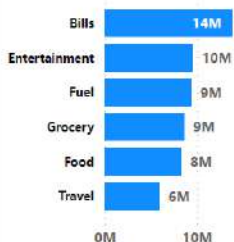
Average of Client_Num by IncomeGroup

Medium	Low	High
--------	-----	------

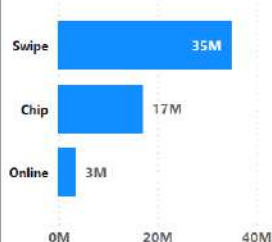
Revenue by Education



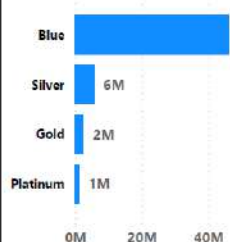
Revenue by Expenditure



Revenue by Use Chip



Revenue by Card Category



Revenue by Customer job

