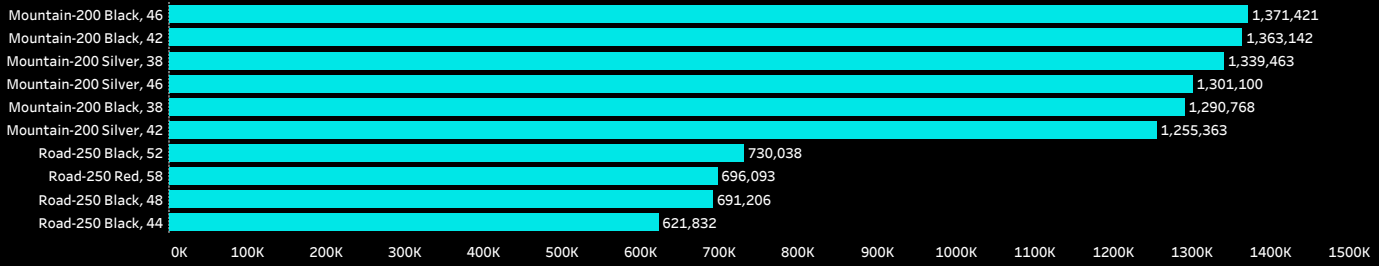
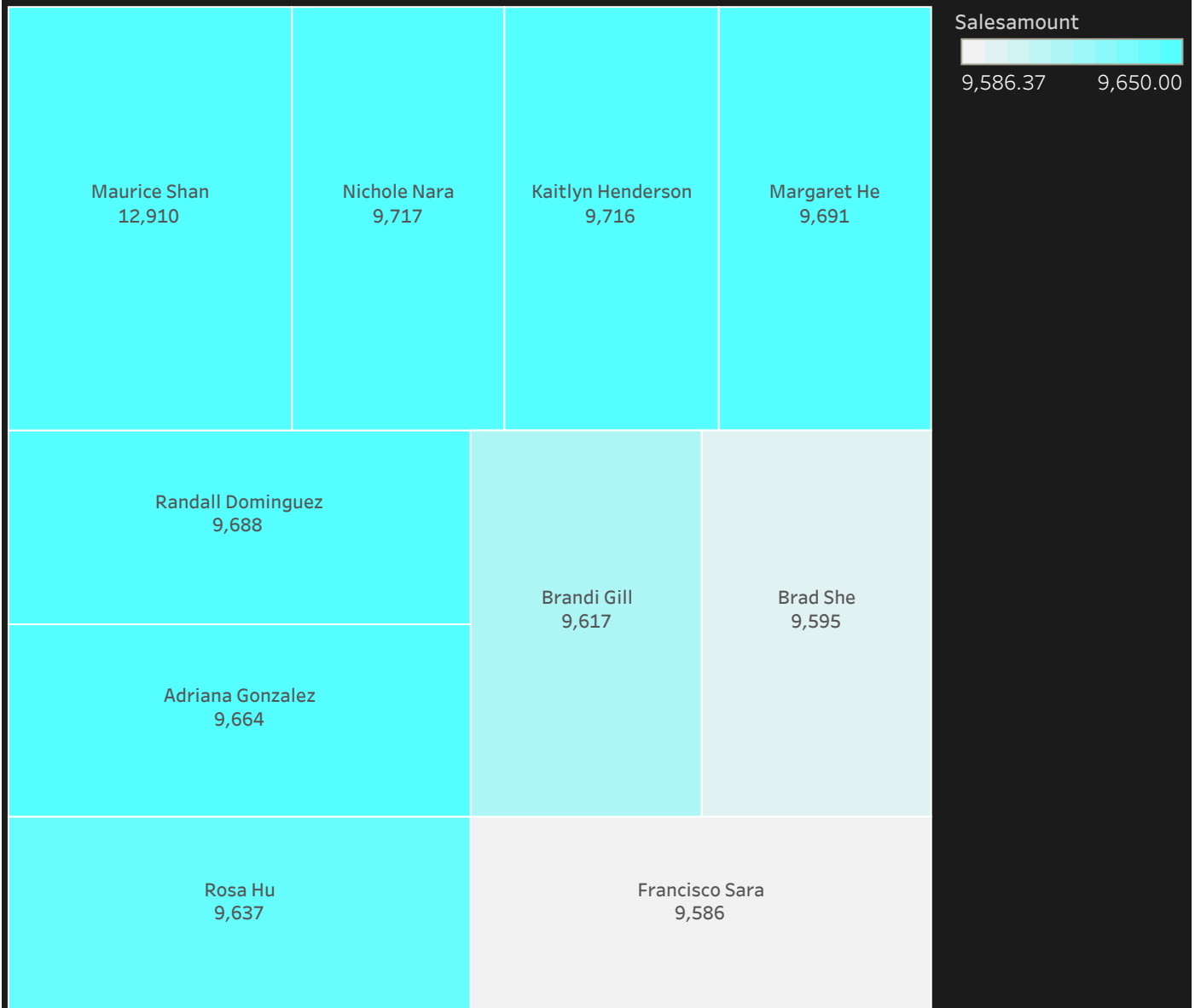


### TOP 10 PRODUCTS BY SALES AMOUNT

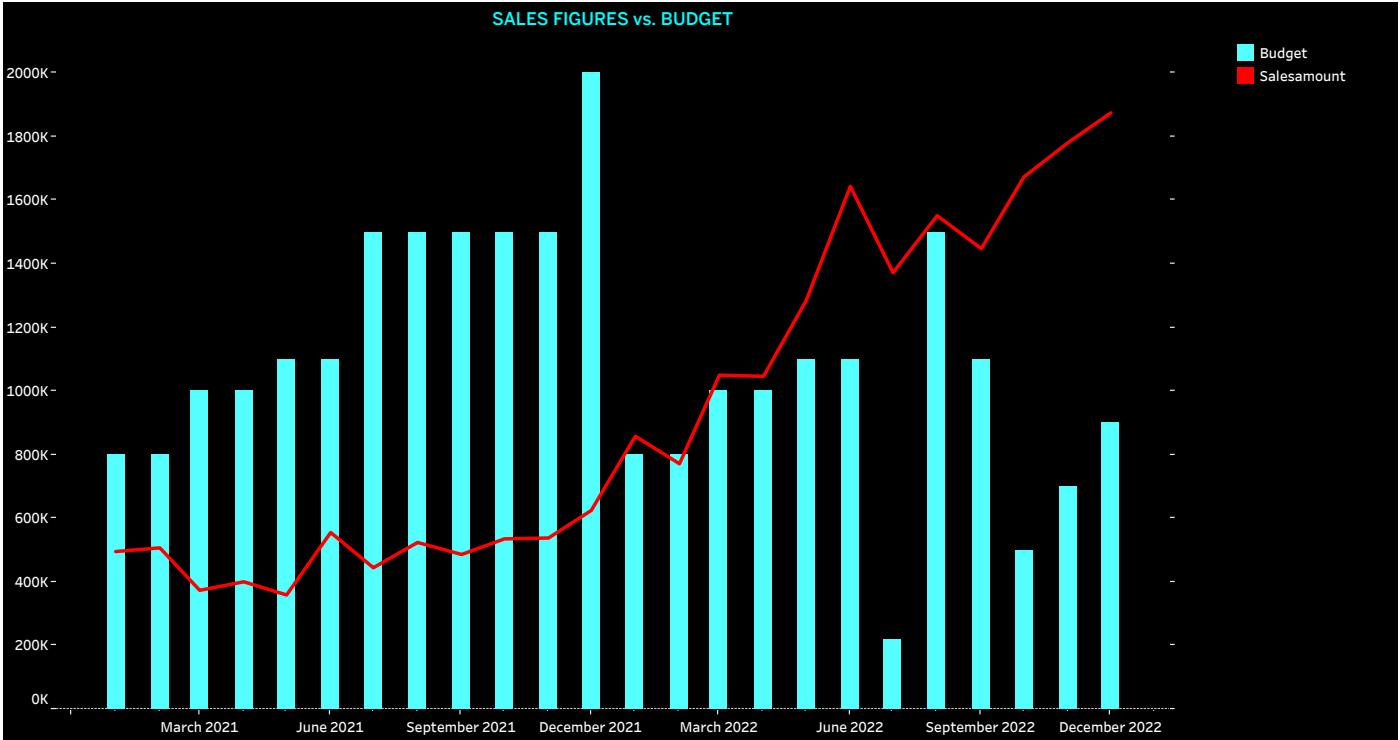


Sum of Salesamount for each Englishproductname. The marks are labeled by sum of Salesamount. The data is filtered on Orderdate Year, Englishproductcategoryname and COUNTRY. The Orderdate Year filter keeps 2021 and 2022. The Englishproductcategoryname filter keeps Accessories, Bikes, Clothing and Components. The COUNTRY filter keeps 6 of 6 members. The view is filtered on Englishproductname, which has multiple members selected.

## TOP 10 CUSTOMER




Fullname and sum of Salesamount. Color shows sum of Salesamount. Size shows sum of Salesamount. The marks are labeled by Fullname and sum of Salesamount. The data is filtered on Orderdate Year, Customerkey (Customer Tabpr.Csv), Englishproductcategoryname and COUNTRY. The Orderdate Year filter keeps 2021 and 2022. The Customerkey (Customer Tabpr.Csv) filter has multiple members selected. The Englishproductcategoryname filter keeps Accessories, Bikes, Clothing and Components. The COUNTRY filter keeps 6 of 6 members.



The trends of Budget and Salesamount for Orderdate Month. Color shows details about Budget and Salesamount. The data is filtered on Orderdate Year, Englishproductcategoryname and COUNTRY. The Orderdate Year filter keeps 2021 and 2022. The Englishproductcategoryname filter keeps multiple members. The COUNTRY filter excludes Null.

## SALES FIGURES

Salesamount

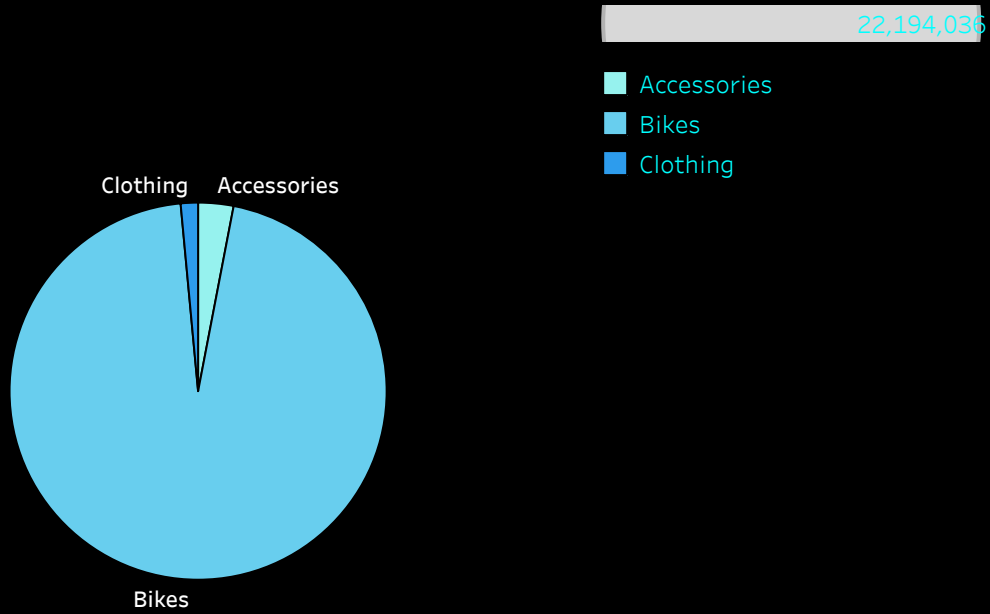


1,393,237 6,899,128

© 2024 Mapbox © OpenStreetMap

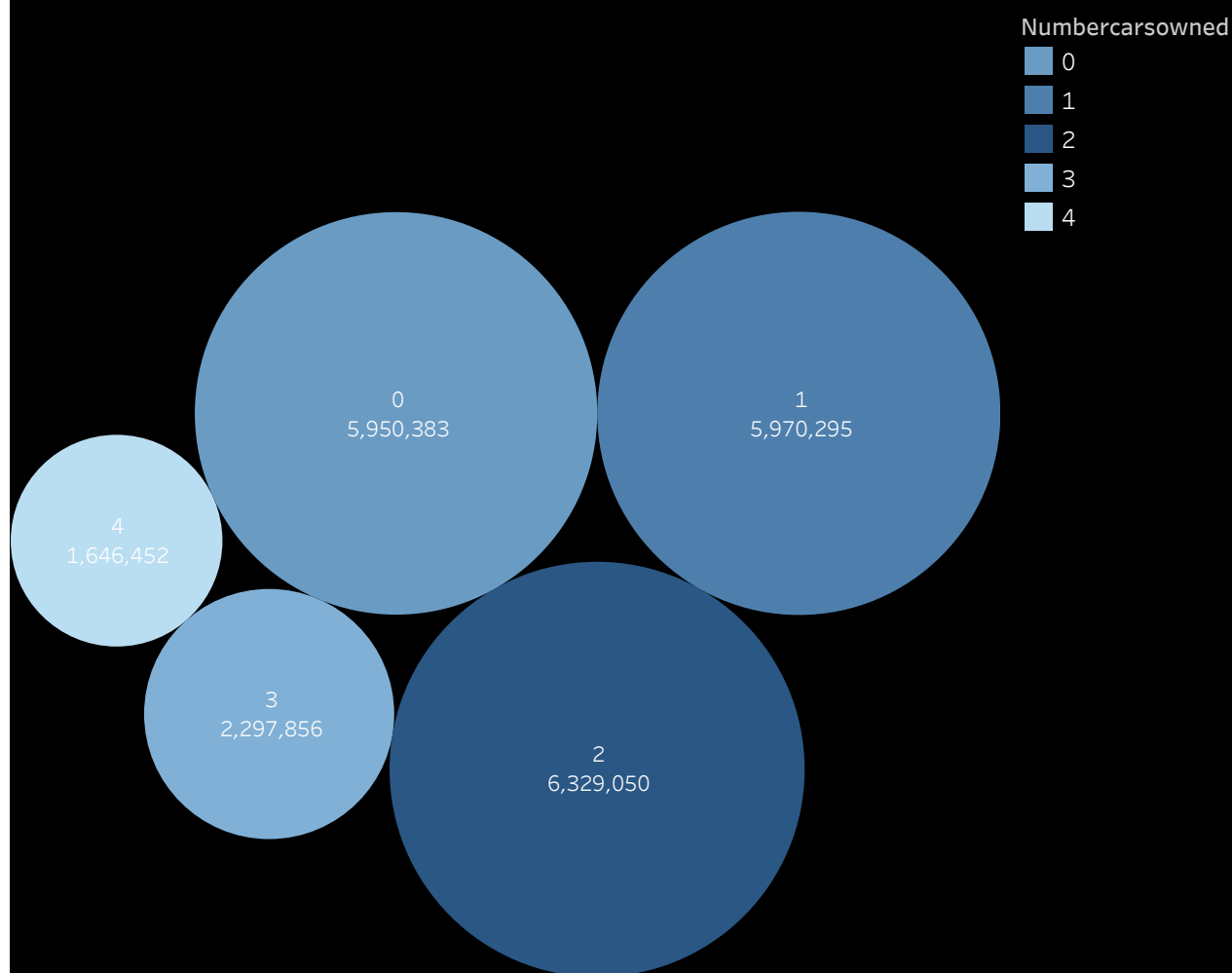
Map based on Longitude (generated) and Latitude (generated). Color shows sum of Salesamount. Details are shown for COUNTRY. The data is filtered on Orderdate Year and Englishproductcategoryname. The Orderdate Year filter keeps 2021 and 2022. The Englishproductcategoryname filter keeps Accessories, Bikes, Clothing and Components. The view is filtered on COUNTRY, which keeps 6 of 6 members.

## PRODUCT CATEGORIES vs. SALES AMOUNT



Englishproductcategoryname. Color shows details about Englishproductcategoryname. Size shows sum of Salesamount. The marks are labeled by Englishproductcategoryname. The data is filtered on Orderdate Year and COUNTRY. The Orderdate Year filter keeps 2021 and 2022. The COUNTRY filter keeps 6 of 6 members. The view is filtered on Englishproductcategoryname, which keeps Accessories, Bikes, Clothing and Components.

## NO. CARS OWNED VS SALES



Numbercarsowned and sum of Salesamount. Color shows details about Numbercarsowned. Size shows sum of Salesamount. The marks are labeled by Numbercarsowned and sum of Salesamount. The data is filtered on Englishproductcategoryname, Orderdate Year and COUNTRY. The Englishproductcategoryname filter keeps Accessories, Bikes, Clothing and Components. The Orderdate Year filter keeps 2021 and 2022. The COUNTRY filter keeps 6 of 6 members.

## SALES BY GEOGRAPHY

### COUNTRY

Australia	6,467,851
Canada	1,393,237
France	2,226,577
Germany	2,370,534
United Kingdom	2,836,708
United States	6,899,128

Sum of Salesamount broken down by COUNTRY. The data is filtered on Orderdate Year and Englishproductcategoryname. The Orderdate Year filter keeps 2021 and 2022. The Englishproductcategoryname filter keeps Accessories, Bikes, Clothing and Components. The view is filtered on COUNTRY, which keeps 6 of 6 members.



# SALES DATA DASHBOARD

COUNTRY

All

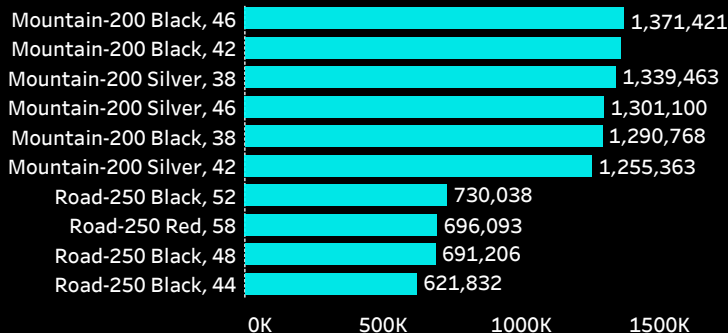
PRODUCT CATEGORY

All

YEAR

Multiple values

## TOP 10 PRODUCTS BY SALES AMOUNT



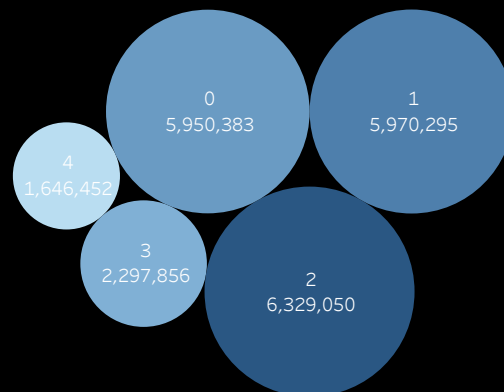
## PRODUCT CATEGORIES vs. SALES AMOUNT



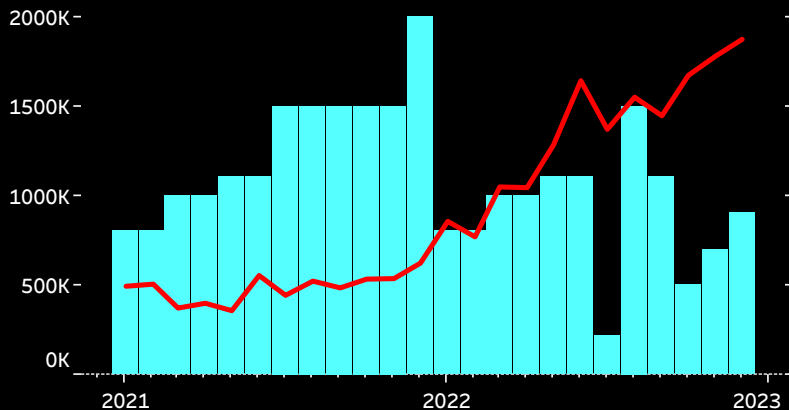
## TOP 10 CUSTOMER

Maurice Shan 12,910	Margaret He 9,691	Rosa Hu 9,637	Brandi Gill 9,617
Nichole Nara 9,717	Randall Dominguez 9,688	Brad She 9,595	Francisco Sara 9,586
Kaitlyn Henderson 9,716	Adriana Gonzalez 9,664		

## NO. CARS OWNED VS SALES



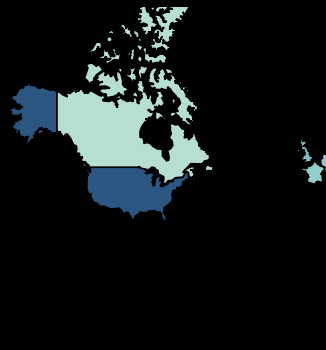
## SALES FIGURES vs. BUDGET



## SALES BY GEOGRAPHY

COUNTRY	Sales Amount
Australia	6,467,851
Canada	1,393,237
France	2,226,577
Germany	2,370,534
United Kingdom	2,836,708
United States	6,899,128

## SALES FIGURES



Download PDF