

CREDIT CARD TRANSACTION DASHBOARD

Week Start Date

All

F

M

Q4

Q3

Q2

Q1

Silver

Blue

Gold

Platinum

AVG UTILIZATION RATIO



55M

REVENUE

7.84M

INTEREST EARNED

45M

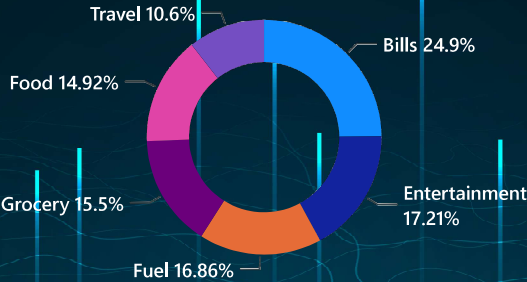
TOTAL TRANS AMT

656K

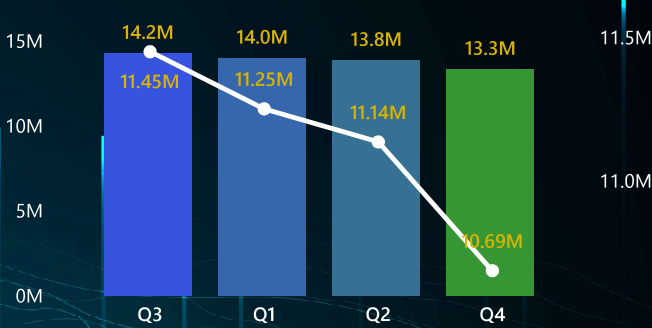
TOTAL TRANS VOL

Card Category	Revenue	Total Trans Amt	Interest Earned
Blue	46139398	36957875	64,95,887.74
Gold	2454072	2024078	3,73,784.16
Platinum	1135608	953314	1,61,629.05
Silver	5586332	4586746	8,12,081.28
Total	55315410	44522013	78,43,382.23

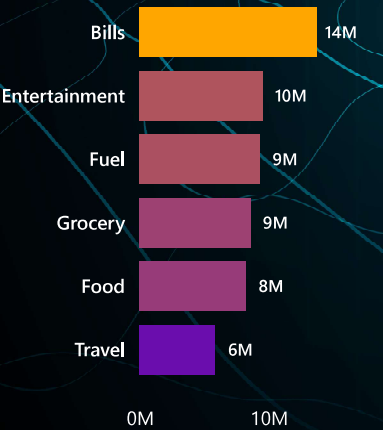
REVENUE BY EXP TYPE



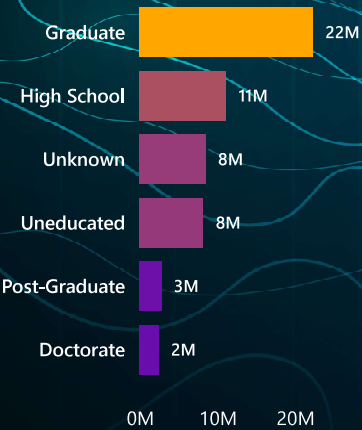
REVENUE AND TOTAL TRANS AMT BY QTR



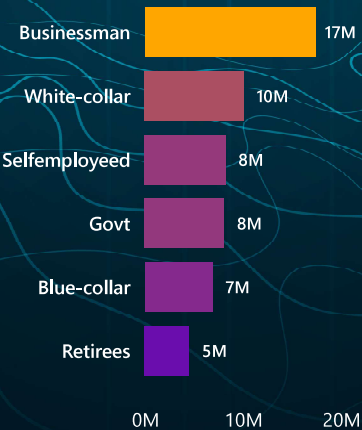
REVENUE BY EXP TYPE



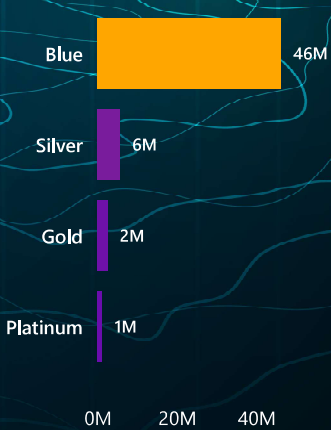
REVENUE BY EDUCATIONAL LEVEL



REVENUE BY CUSTOMER JOB



REVENUE BY CARD CATEGORY



REVENUE BY USE CHIP

