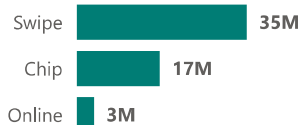


Credit Card Transaction Report

Sum of Revenue by Use Chip



Week_Start_Date

All

Average of Client_Num by Qtr

Q4 Q3 Q2 Q1

Average of Client_Num by IncomeGroup

Med Low High

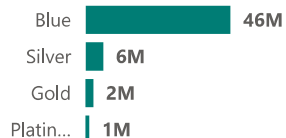
Gender

F M

Average of Client_Num by Card_Category

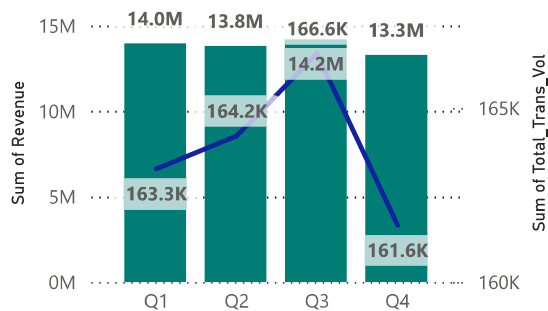
Silver Blue Gold Platinum

Sum of Revenue by Card_Category



QTR Revenue and Total Transactions

Sum of Revenue Sum of Total_Trans_Vol



55.32M

Sum of Reve...

45M

Total Transac...

7.84M

Total Interest

656K

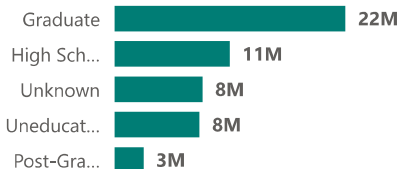
Transaction C...

Card_Category	Sum of Revenue	Sum of Total_Trans_Amt	Sum of Interest_Earn
Blue	4,61,39,397.74	36957875	64,95,887.7
Silver	55,86,332.28	4586746	8,12,081.0
Gold	24,54,072.16	2024078	3,73,784.0
Platin...	11,85,400.00	878811	1,61,880.0
Total	5,53,15,410.23	44522013	78,43,382.7

Sum of Revenue by Exp Type



Sum of Revenue by Education_Level



Sum of Revenue by Customer_Job

